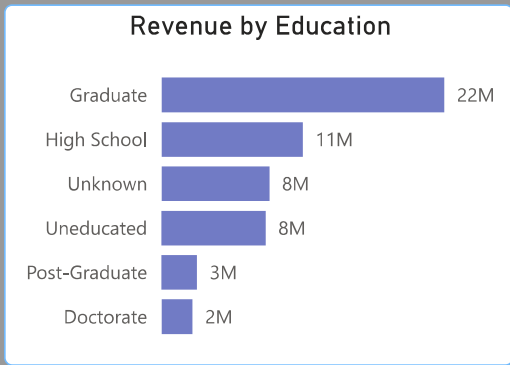
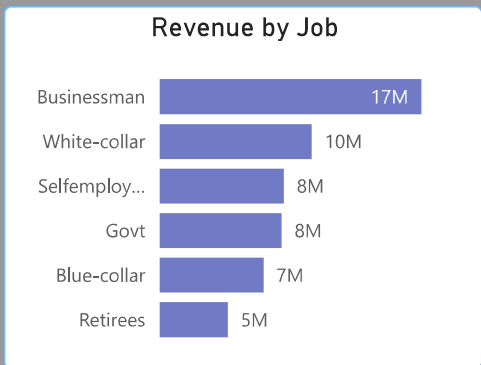
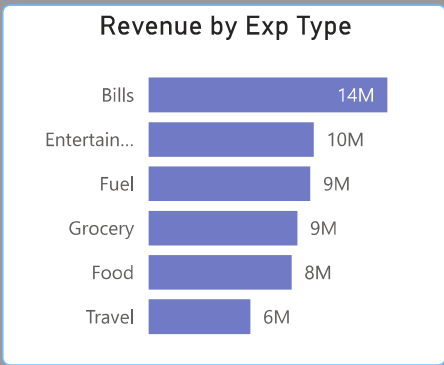


F	M
739.07M	738.93M

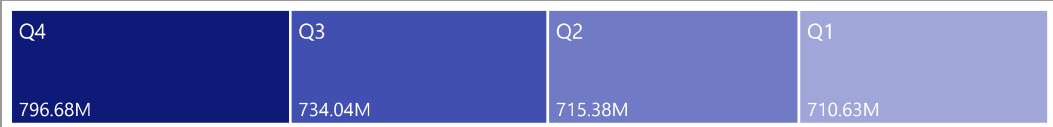
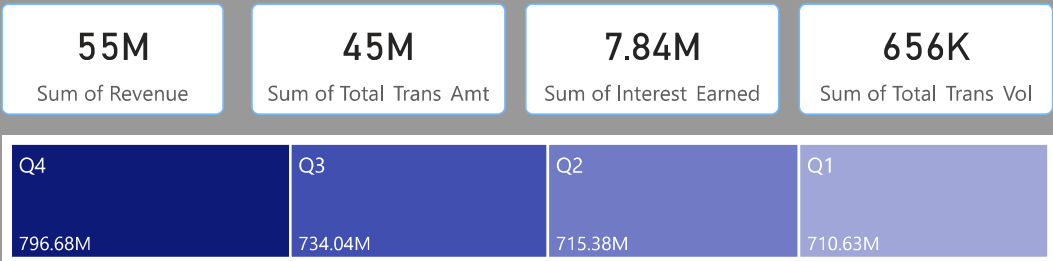
Med	Low	High
739.67M	739.10M	738.20M

Silver	Gold
740.41M	738.42M
Blue	Platinum
738.99M	729.88M

Card_Category	Sum of Revenue	Sum of Total_Trans_Amt	Sum of Interest_Earned
Blue	46139398	36957875	64,95,887.74
Silver	5586332	4586746	8,12,081.28
Gold	2454072	2024078	3,73,784.16
Platinum	1135608	953314	1,61,629.05
Total	55315410	44522013	78,43,382.23



Credit Card Transaction Report



Week_Start_Date

All

