

First Week_Num	WEEKNO2	Sum of REVENUE	CURRENT WEEK REVENUE	PREVIOUS WEEK REVENUE	WEEKOVERWEEKREVENUE
Week-1	1	1035629	10,35,629.32		
Week-2	2	1053089	10,53,088.81	10,35,629.32	1.7%
Week-3	3	1148250	11,48,249.80	10,53,088.81	9.0%
Week-4	4	1071919	10,71,919.27	11,48,249.80	-6.6%
Week-5	5	1064578	10,64,577.97	10,71,919.27	-0.7%
Week-6	6	1121745	11,21,745.13	10,64,577.97	5.4%
Week-7	7	1099909	10,99,909.39	11,21,745.13	-1.9%
Week-8	8	1071542	10,71,542.29	10,99,909.39	-2.6%
Week-9	9	1093502	10,93,501.86	10,71,542.29	2.0%
Week-10	10	987820	9,87,820.46	10,93,501.86	-9.7%
Week-11	11	1131281	11,31,280.79	9,87,820.46	14.5%
Week-12	12	1106533	11,06,532.92	11,31,280.79	-2.2%
Week-13	13	978565	9,78,564.76	11,06,532.92	-11.6%
Week-14	14	1003844	10,03,843.69	9,78,564.76	2.6%
Week-15	15	1056485	10,56,484.86	10,03,843.69	5.2%
Week-16	16	1082609	10,82,608.69	10,56,484.86	2.5%
Week-17	17	978441	9,78,441.30	10,82,608.69	-9.6%
Week-18	18	1063741	10,63,740.83	9,78,441.30	8.7%
Week-19	19	1044817	10,44,817.36	10,63,740.83	-1.8%
Week-20	20	1035861	10,35,860.99	10,44,817.36	-0.9%
Week-21	21	1147870	11,47,869.75	10,35,860.99	10.8%
Week-22	22	1018518	10,18,518.29	11,47,869.75	-11.3%
Week-23	23	1070103	10,70,102.70	10,18,518.29	5.1%
Week-24	24	1099070	10,99,070.02	10,70,102.70	2.7%
Week-25	25	1115663	11,15,663.02	10,99,070.02	1.5%
Week-1		55315410	9,33,134.43	10,70,439.10	-12.8%

CREDIT CARD TRANSACTION REPORT

F

M

Week_Start_Date

All

REVENUE

55M

INTEREST EARNED

8M

TRANSACTION VOLUME

656K

TOTAL TRANSACTION

45M

LOW

HIGH

Silver

Blue

Gold

Platinum

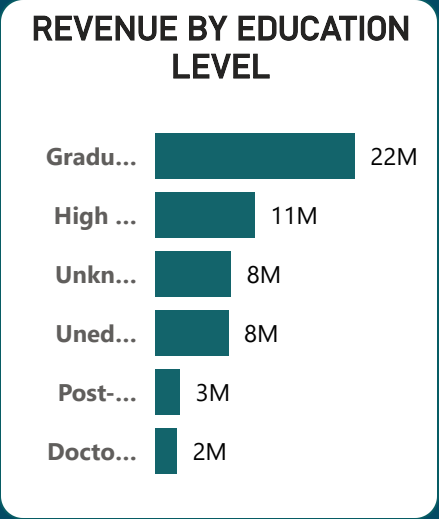
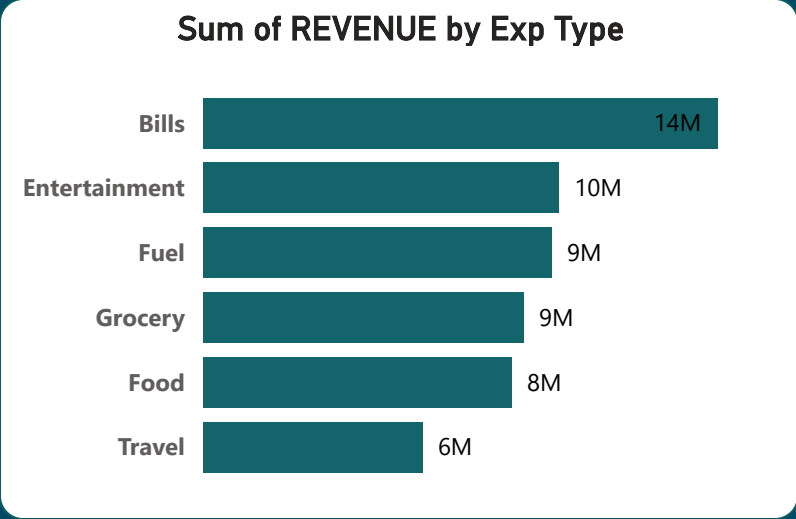
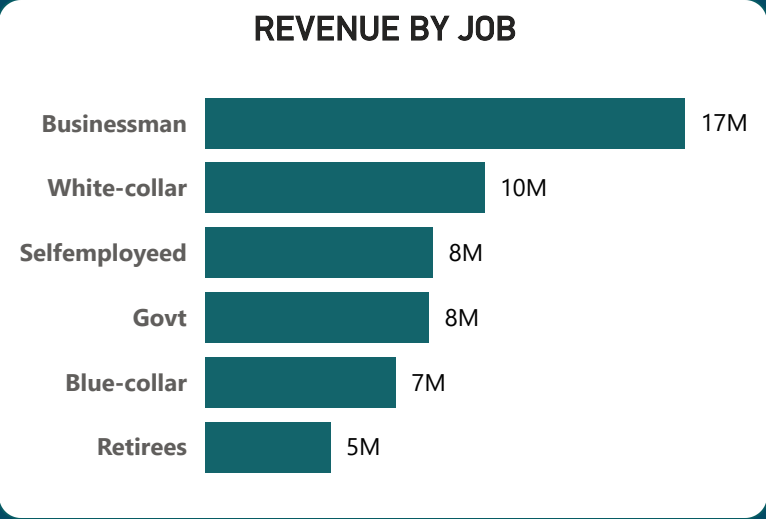
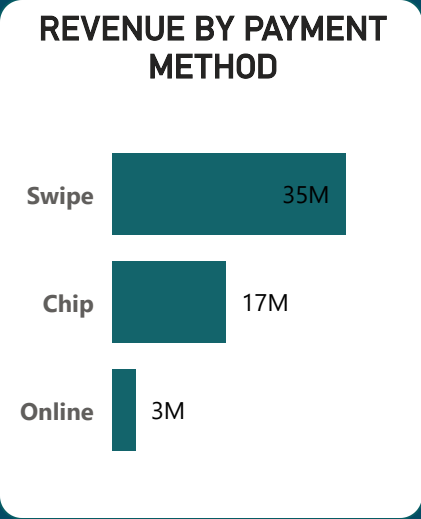
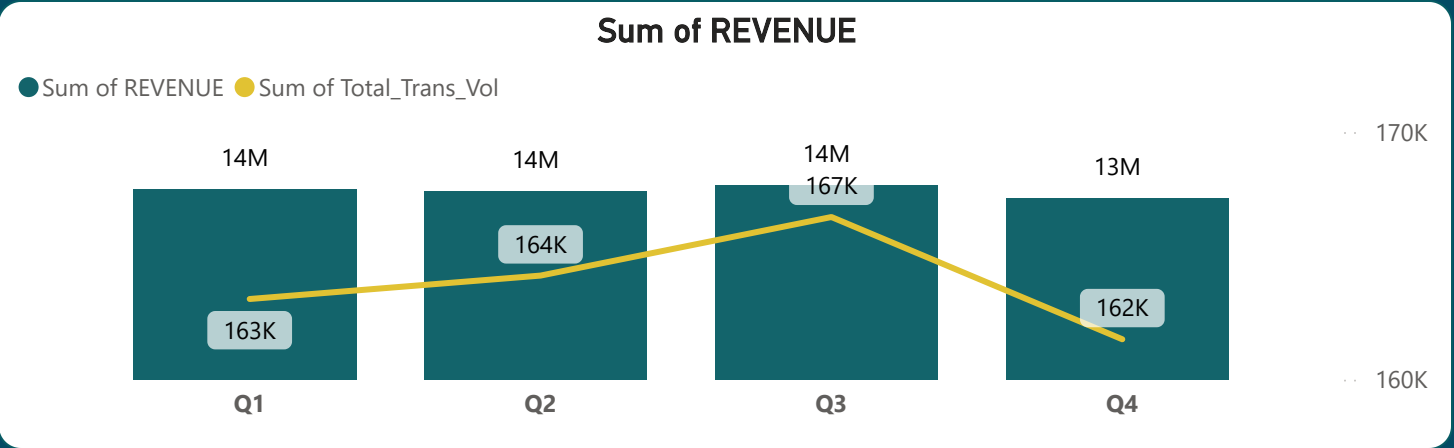
Q4

Q3

Q2

Q1

Card_Category	Sum of Total_Trans_Amt	Sum of Interest_Earned	Sum of REVENUE
Blue	36957875	6495888	46139398
Silver	4586746	812081	5586332
Gold	2024078	373784	2454072
Platinum	953314	161629	1135608
Total	44522013	7843382	55315410



CREDIT CARD TRANSACTION REPORT

F

M

Week_Start_Date

All

REVENUE

55M

INTEREST EARNED

8M

CUSTOMER SATISFACTION

3.18...

INCOME

576M

LOW

HIGH

Silver

Blue

Gold

Platinum

Q4

Q3

Q2


Q1

Swipe

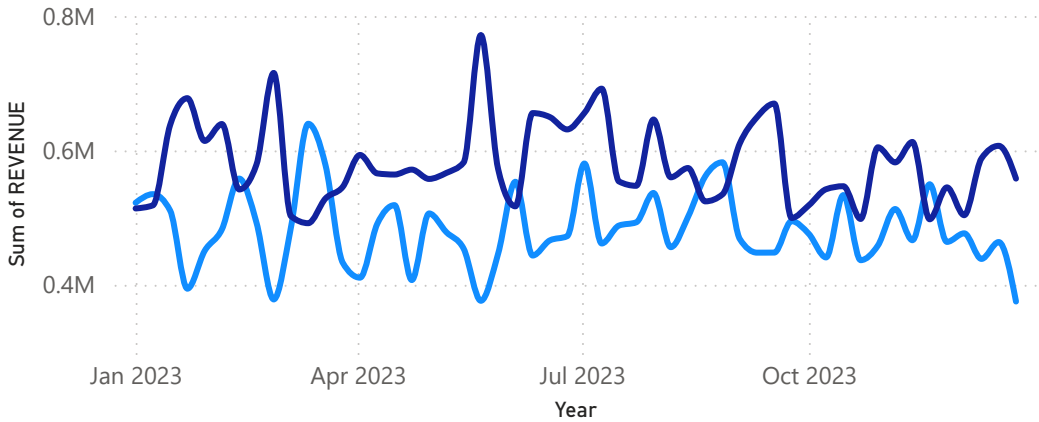
Online

Chip

REVENUE BY Gender




REVENUE BY WEEK

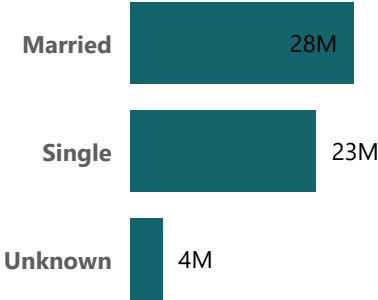


Customer_Job	Sum of Total_Trans_Amt	Sum of Interest_Earned	Sum of REVENUE
Businessman	14285412	2539390	17387832
White-collar	8221742	1441074	10114656
Govt	6507875	1160016	8111701
Selfemployeed	6395026	1119742	8261758
Blue-collar	5488838	952801	6904279
Retirees	3623120	630359	4535184
Total	44522013	7843382	55315410

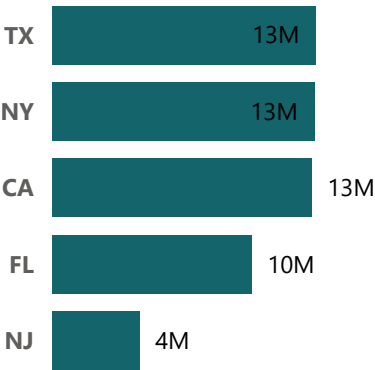
REVENUE BY INCOME GROUP



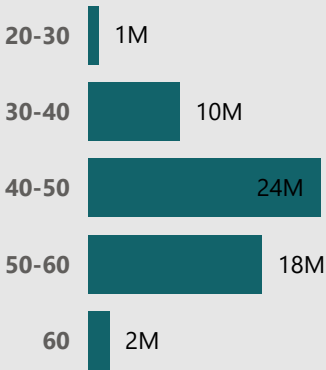
REVENUE BY MARITAL GRUOP



TOP 5 STATES



REVENUE BY AGE



REVENUE BY EDUCATION

