



mobaxterm download



All Videos Images Shopping News More Tools

For Windows 10

For Windows 11

For Android

For Linux

Mac

For Ubuntu

Portable



MobaXterm

<https://mobaxterm.mobatek.net/download>

### [MobaXterm Xserver with SSH, telnet, RDP, VNC and X11](#)

Free X server for Windows with tabbed SSH terminal, telnet, RDP, VNC and X11-forwarding - Download.



MobaXterm

<https://mobaxterm.mobatek.net/download-home-edition>

### [MobaXterm Xserver with SSH, telnet, RDP, VNC and X11](#)

Download previous stable version: [MobaXterm Portable v23.6](#) [MobaXterm Installer v23.6](#). By downloading [MobaXterm](#) software, you accept [MobaXterm terms and ...](#)



MobaXterm

<https://mobaxterm.mobatek.net>

### [MobaXterm free Xserver and tabbed SSH client for Windows](#)

Free X server for Windows with tabbed SSH terminal, telnet, RDP, VNC, Xdmcp, Mosh and X11-forwarding. Portable or Installer version.

Select **HOME EDITION (FREE)** option



MobaXterm

Home

Demo

Features

Download

Plugins

Help

Contact



Customer area

Buy

#### MobaXterm Home Edition

Download MobaXterm Home Edition (current version):



MobaXterm Home Edition v24.0  
(Portable edition)



MobaXterm Home Edition v24.0  
(Installer edition)

Download previous stable version: [MobaXterm Portable v23.6](#) [MobaXterm Installer v23.6](#)

By downloading MobaXterm software, you accept [MobaXterm terms and conditions](#)

You can download the third party plugins and components sources [here](#)



If you use MobaXterm inside your company, you should consider subscribing to [MobaXterm Professional Edition](#): your subscription will give you access to professional support and to the "Customizer" software. This customizer will allow you to generate personalized versions of MobaXterm including your own logo, your default settings and your welcome message. Please [contact us](#) for more information.

#### Changelog

Version 24.0 (2024-03-08)

- **New feature:** a new "Expert terminal settings" button has been added to the global settings
- **New feature:** a new "Expert terminal settings" button has been added in each session settings
- **Improvement:** the keyboard shortcuts used in the terminal disconnection message are now configurable
- **Improvement:** the delimiters that are used when selecting a word in the terminal using double-click are now configurable
- **Improvement:** you can now define the maximum number of scrollbar lines for each terminal
- **Improvement:** you can now enable or disable the terminal alternate screen

loads > MobaXterm\_Portable\_v24.0

Name	Type	Compressed size	Password ...	Size	Ratio	Date modified
CygUtils.plugin	PLUGIN File	17,640 KB	No	17,748 KB	1%	20-Dec-23 9:08 PM
CygUtils64.plugin	PLUGIN File	11,681 KB	No	11,723 KB	1%	20-Dec-23 9:08 PM
MobaXterm_Personal_24.0	Application	11,658 KB	No	16,618 KB	30%	25-Feb-24 8:10 PM



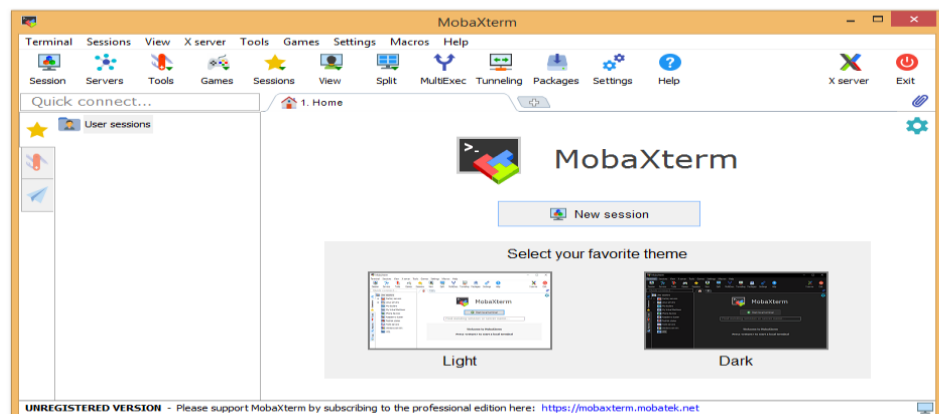
pressed Folder Tools

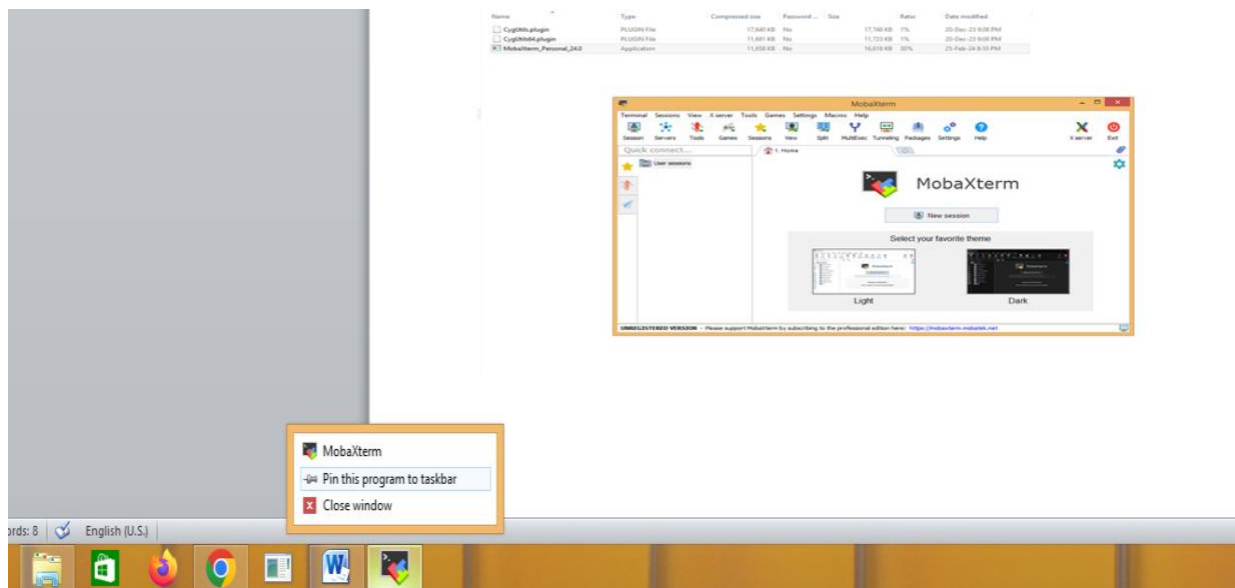
MobaXterm\_Portable\_v24.0

Extract

ids > MobaXterm\_Portable\_v24.0

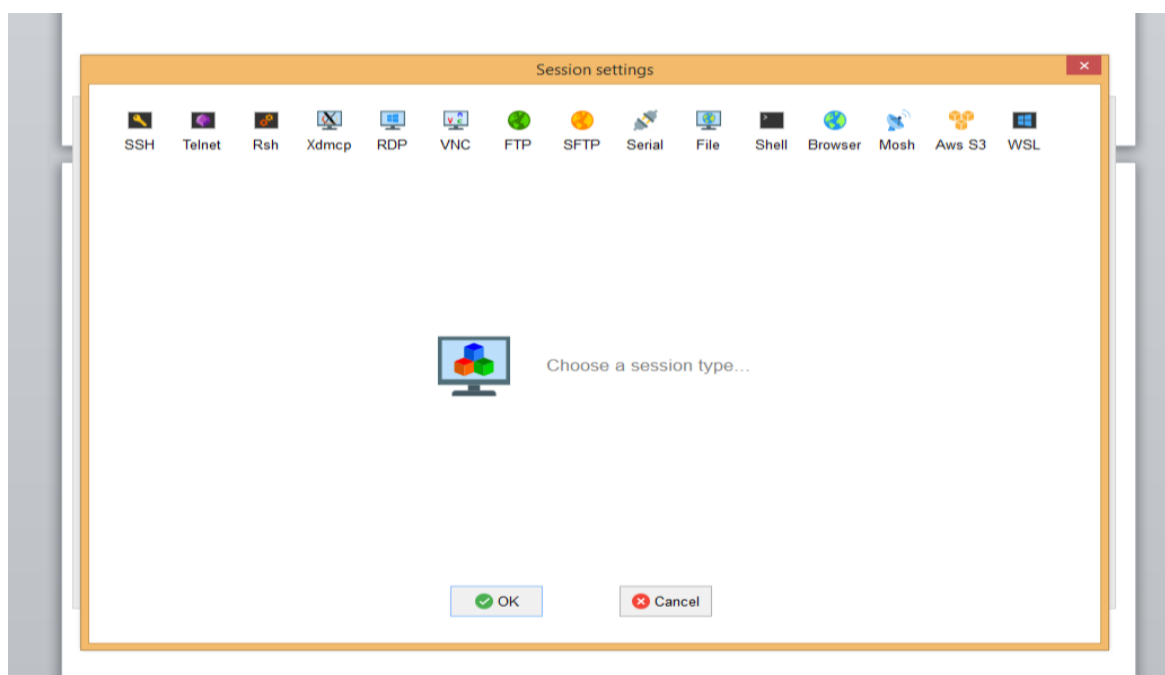
Name	Type	Compressed size	Password ...	Size	Ratio	Date modified
CygUtils.plugin	PLUGIN File	17,640 KB	No	17,748 KB	1%	20-Dec-23 9:08 PM
CygUtils64.plugin	PLUGIN File	11,681 KB	No	11,723 KB	1%	20-Dec-23 9:08 PM
MobaXterm_Personal_24.0	Application	11,658 KB	No	16,618 KB	30%	25-Feb-24 8:10 PM



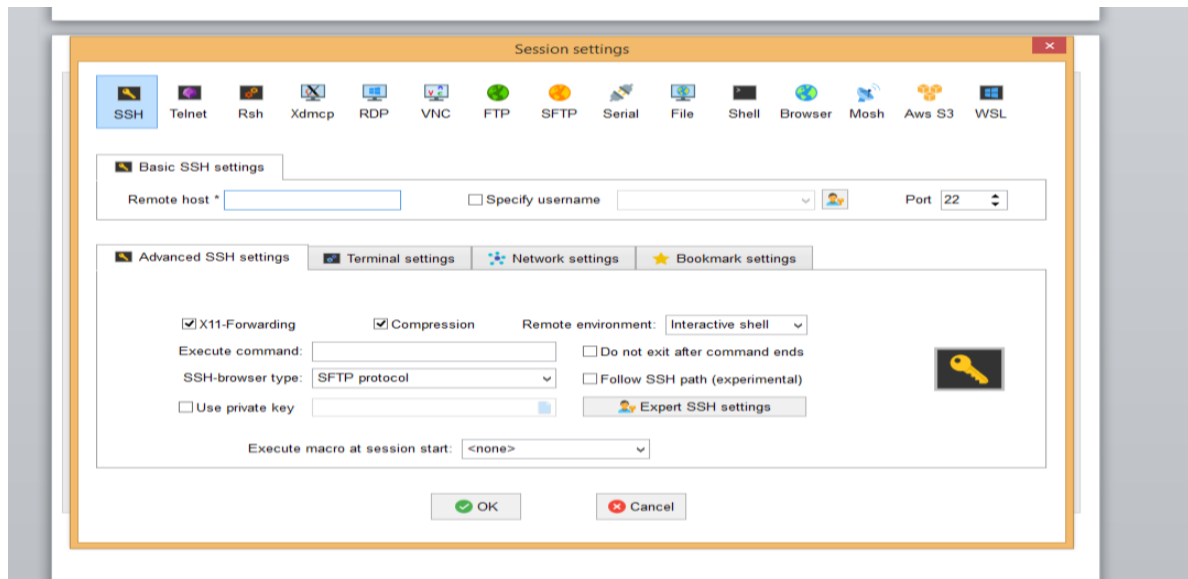


Select pin this program to **task bar**

Select **SESSION** option



Now we can select **SSH** option



Now we can provide Remotehost and well as user-name and upload your **.pem key** file under Advaced SSH settings(**use private key**)