

Average Days for  
Delivery

4

22K

Sum of Quantity

1.57M

Sum of Sales

175.26K

Sum of Profit

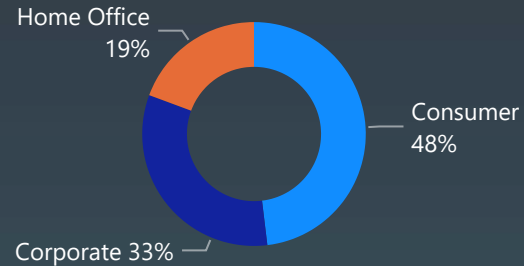
Central

East

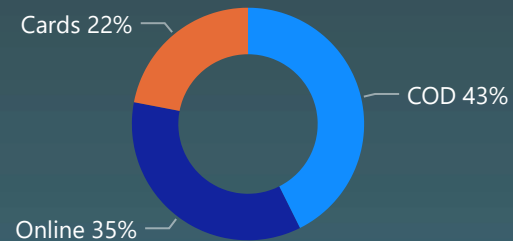
South

West

### Sum of Sales by Segment



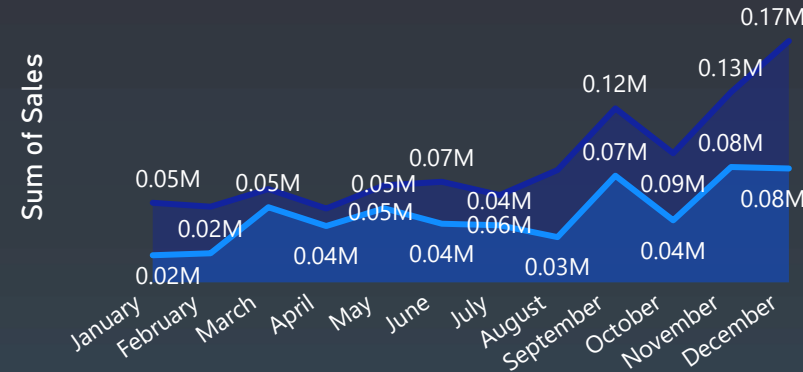
### Sum of Sales by Payment Mode



# Super Store Dashboard

## Monthly Sales By YOY

Year ● 2019 ● 2020



## Sales By Sub-Category

Standard... 0.77M

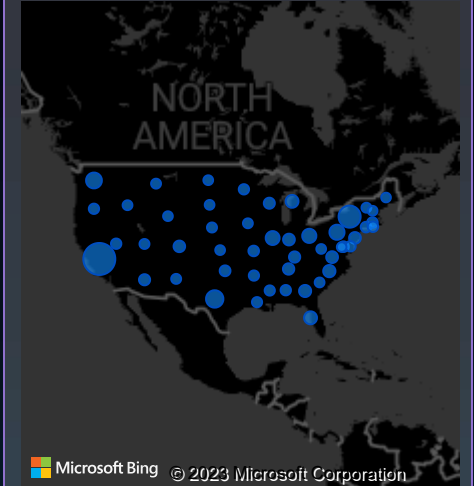
Second ...

First Class

Same Day

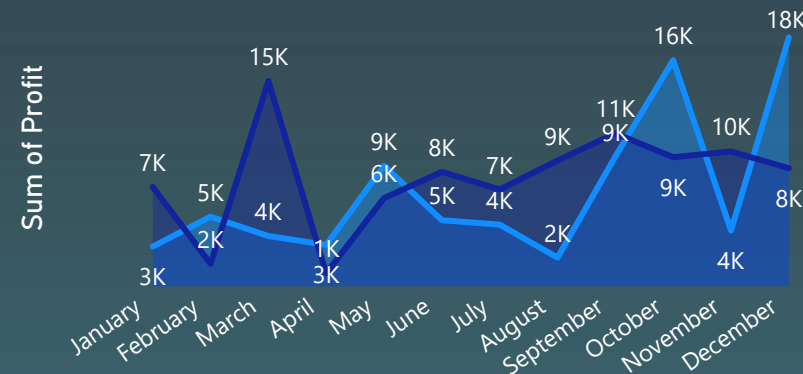
Sum of Sales

## Sum of Sales by State



## Monthly Profit By YOY

Year ● 2019 ● 2020



## Sales By Category

Office Su... 0.64M

Technolo... 0.47M

Furniture 0.45M

Sum of Sales

## Sales By Sub-Category

Phones 0.20M

Chairs 0.18M

Binders 0.17M

Storage 0.15M

Accessories 0.12M

Tables 0.12M

Paper 0.10M

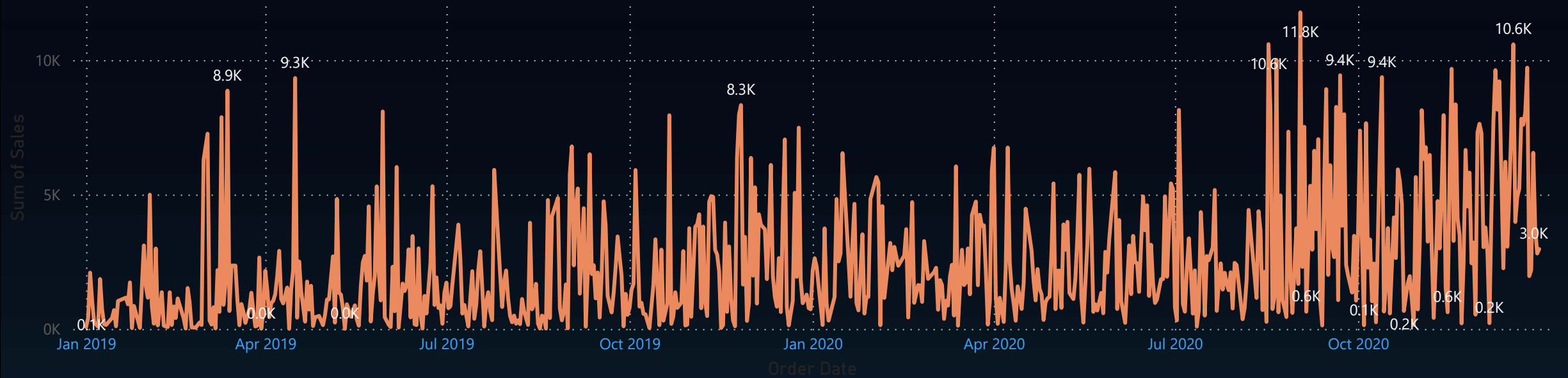
Furnishings 0.09M

Machines 0.09M

Appliances 0.08M

Sum of Sales

## Sales Forecasting



## Profit Forecasting

