

# HR ANALYTICS DASHBOARD

Associates  
Degree

Bachelor's  
Degree

Doctoral  
Degree

High School

Master's  
Degree

## Overall Employees

1470

Sum of Employee Count

## Attrition

237

Sum of Attritio Count

## Attrition Rate

16.12%

Attrition Rate

## Active Employees

1233

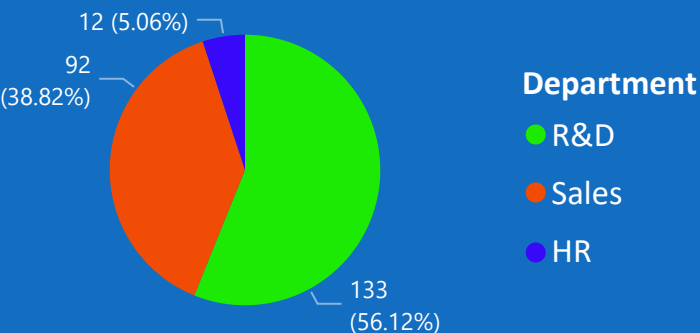
Active Employees

## Average Age

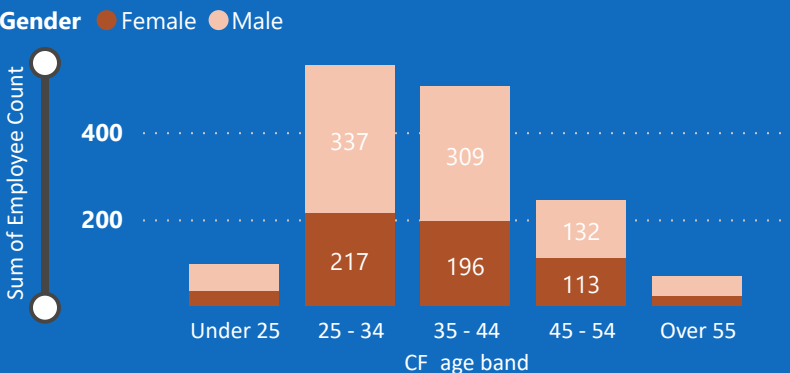
37

Average of Age

## Departement wise Attrition



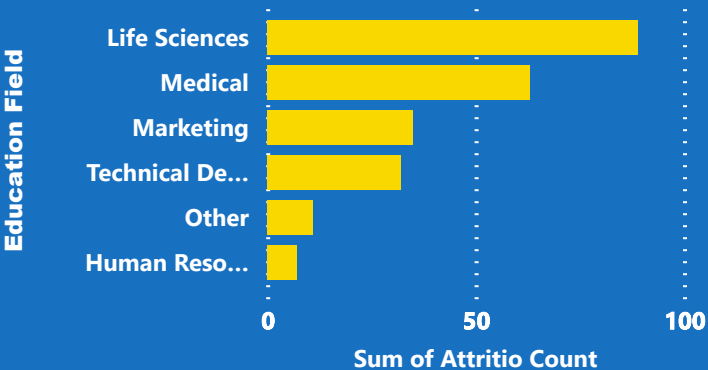
## No of Employee by Age Group



## Job Satisfaction

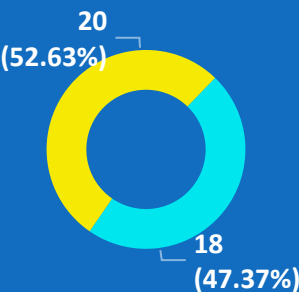
Job Role	1	2	3	4	Total
Sales Representative	12	21	27	23	83
Sales Executive	69	54	91	112	326
Research Scientist	54	53	90	95	292
Research Director	15	16	27	22	80
Manufacturing Director	26	32	49	38	145
Manager	21	21	27	33	102
Total	289	280	442	459	1470

## Education field wise Attrition

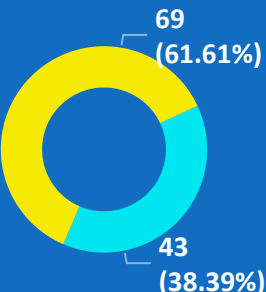


## Attrition Rate hv Different Gender Group

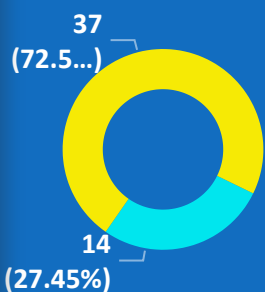
### Under 25



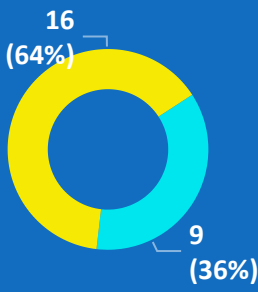
### Age B/W 25 - 34



### Age B/W 35 - 44



### Age B/W 45 - 54



### Over 55

