

# Sales Performance

Data

01-01-2021

31-01-2021

Total Sales

90K

Weekly Volume

1907

Weekly Sales

14K

WOW Sales

14K

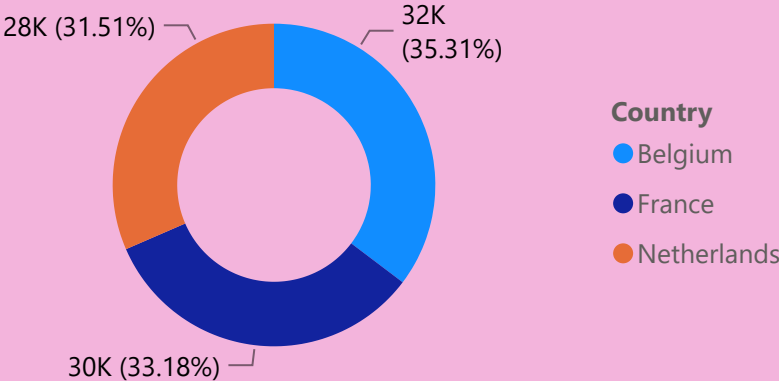
product\_name

All

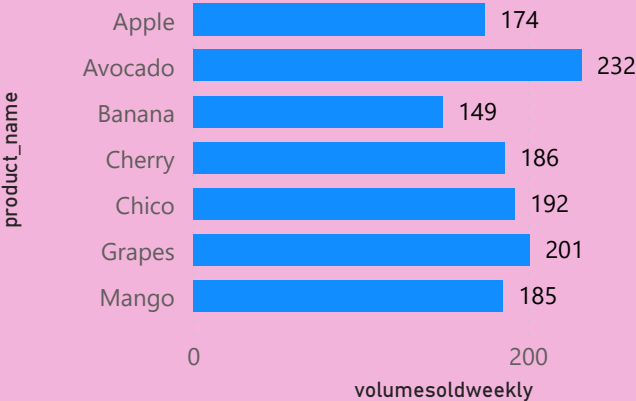
Country

All

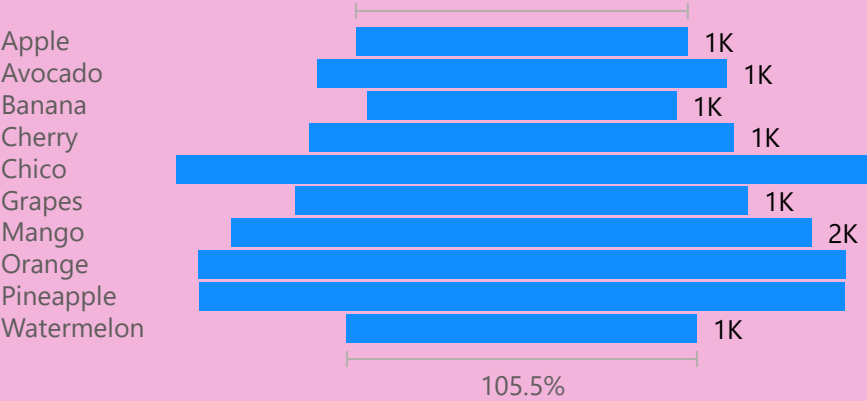
Breakdown of sales per country



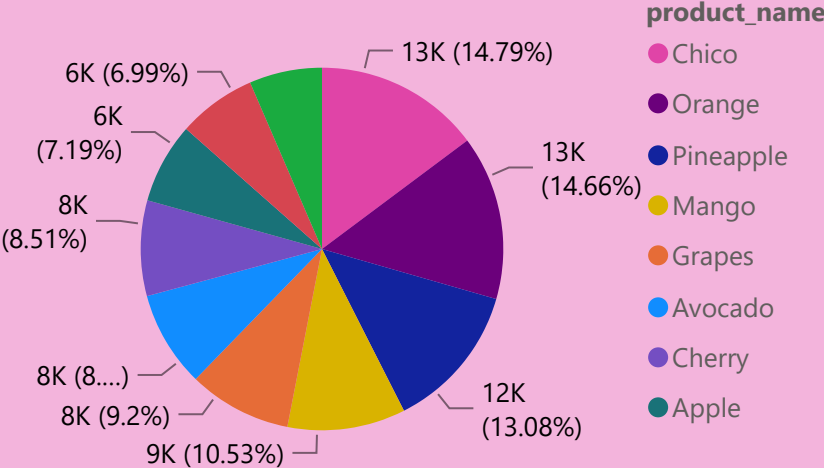
volumesoldweekly by product\_name



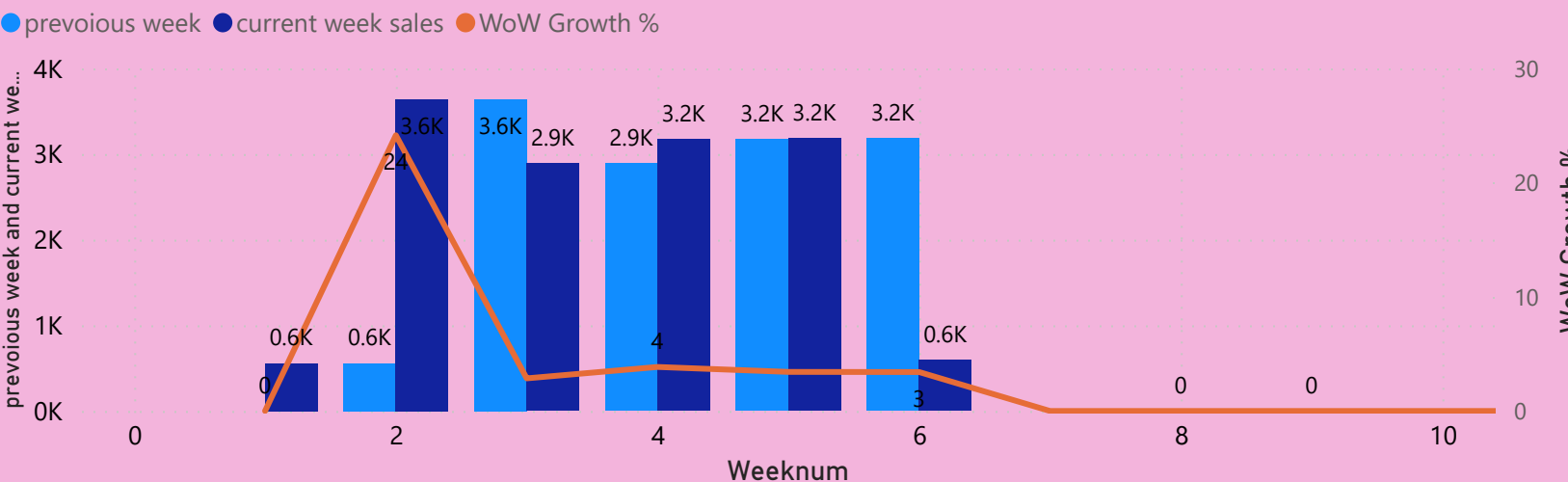
totalweeklysals by product\_name



Total Sales by product\_name



prevoius week, current week sales and WoW Growth % by Weeknum



# Detail Information

Graph

product_name	order_id	Total Sales
Apple	1	259
Apple	9	296
Apple	13	333
Apple	15	407
Apple	18	111
Apple	19	333
Apple	20	185
Apple	27	370
Apple	32	296
Apple	38	592
Apple	43	148
Apple	47	333
Apple	49	111
Apple	51	259
Apple	60	333
Apple	65	148
Apple	69	111
Apple	73	370
Apple	88	333
Apple	89	333
Apple	93	296
Apple	96	148
Apple	97	333
Avocado	3	132
Total		89567

Weeknum	volumesoldweekly	totalweeklysales	current week sales	prevoious week	WoW Growth %
1	69	14034	558		0.00
2	482	14034	3638	558	24.15
3	395	14034	2890	3638	2.86
4	460	14034	3173	2890	3.86
5	417	14034	3182	3173	3.42
6	84	14034	593	3182	3.41
7		14034		593	22.67
8		14034			0.00
9		14034			0.00
10		14034			0.00
11		14034			0.00
12		14034			0.00
13		14034			0.00
14		14034			0.00
15		14034			0.00
16		14034			0.00
17		14034			0.00
18		14034			0.00
19		14034			0.00
20		14034			0.00
21		14034			0.00
22		14034			0.00
23		14034			0.00
24		14034			0.00
Total		1907	14034		0.00