





[Click Here to Print this Hall Ticket](#)[Go To Home](#)

 <p align="center">SRM Institute of Science and Technology (Under Section 3 of UGC Act 1956)</p> <p align="center">SRMJEE (UG) 2022 : Phase III : HALL TICKET Remote Proctored Online Mode (RPOM) Examination</p>							
Exam Instructions: https://srmjee2022.srmist.edu.in/Instructions/UG.aspx							
Exam User Name.	: 22011085217						
Exam Password	: K2Z5VN						
Name of the Candidate : CHANDANA M RAO Programme : B.Tech Address of the Candidate : Online							
<table border="1"> <tr> <td>Date of Examination</td> <td>Time of Examination</td> <td>Reporting Time</td> </tr> <tr> <td>25-Jun-2022 (Saturday)</td> <td>4:00 PM to 6:30 PM</td> <td>3:00 PM</td> </tr> </table>		Date of Examination	Time of Examination	Reporting Time	25-Jun-2022 (Saturday)	4:00 PM to 6:30 PM	3:00 PM
Date of Examination	Time of Examination	Reporting Time					
25-Jun-2022 (Saturday)	4:00 PM to 6:30 PM	3:00 PM					
 RRBNNBESRNKORSKNBBNNRSBOBK							
<div>  Photograph </div> <div>  Signature </div>							
<p align="right">Director, Admissions</p>							

INSTRUCTIONS TO THE CANDIDATE**GENERAL INSTRUCTIONS:**

- You are going to take a remote proctored computer based online Test
- You are required to login atleast 60 minutes before the starting time of the test.
- You are required to take a photo as appearing on the screen and also asked to take a photo of any clear ID Card (which bears photograph and date of birth) without which you will not be allowed to start the exam.
- You will be invigilated/ proctored by a remote proctor who will be watching you through out the examination.
- Your exam will be paused by the proctor in case of any continuous suspicious behavior.
- The remote proctor is authorized to dismiss you from the test session for any of the following reasons:
 - Take help of others
 - Wear a blue tooth device
 - Read out anything loudly
 - Leave the system while taking the test
 - Play radio/TV/Music in the background
 - Anyone enter the exam room
 - Attempting to take the test on behalf of someone else.
 - If found with any other material that may aid in answering questions.

TIMING:

- The test you are taking is the Remote Proctoring Online Exam of minutes duration.
- No break is permitted during the test.

Pattern of Questions

- B.Tech / Health Sciences:**
 - The Computer Based Test you are going to take has 125 questions in five sections with a total weightage of 125 marks and the total time allowed is 150 minutes.

- **The Pattern is:**
 - **Part I:** Physics, 35 questions with total weightage of 35 marks
 - **Part II:** Chemistry, 35 questions with total weightage of 35 marks
 - **Part III:** Mathematics/Biology, 40 questions with total weightage of 40 marks
 - **Part IV:** English, 5 questions with total weightage of 5 marks
 - **Part V:** Aptitude, 10 questions with total weightage of 10 marks
- **Each correct answer fetches 1 mark, no negative marking**

INFORMATION ON THE TEST

- The questions will appear in English.
- You can select the section, which you wish to answer first.
- In each of these sections, every question is followed by 4 answer options. Choose the option that is most appropriate.
- Indicate your answer by clicking on the circle adjacent to the option which you think is right.
- You can change your answer option by clicking “clear answer” button.
- You can go to next question by clicking on the Next Question, which will appear below to every question.
- You have to answer all the questions in a particular section. You can either skip a question or you can answer all the questions in that particular section.
- You can go to any section by clicking the section name (Physics, Chemistry, Mathematics / Biology, English and Aptitude), but you cannot come back to the last question or skipped question.
- The answered question number will be marked Green, the unanswered question will be marked in blue, and the skipped question number will remain in yellow.
- You can complete the test by clicking “I want to submit the test” button, which will appear after 120 minutes is elapsed.
- The test closes automatically once the allotted time of 150 minutes are over.
- You cannot review the answered or skipped questions.
- **Ensure that you click on submit as a sign of completion.**