

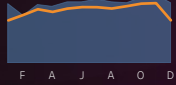
ROAD ACCIDENT DASHBOARD

Current Year Previous Year Select Accident Severity

Total Accidents
144,419
▼11.70%Yoy



Total Casualties
195,737
▼11.89%Yoy



Fatal Casualties
2,855
▼26.40%Yoy



Serious Casualties
27,045
▼10.82%Yoy



Slight Casualties
165,837
▼10.82%Yoy



Fatal Casualties by Vehicle Type



7

▼12.50%



50

▼54.95%



2,350

▼23.03%



176

▼46.99%



33

▲50.00%



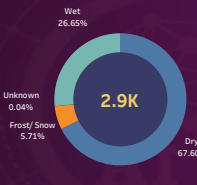
239

▼32.29%

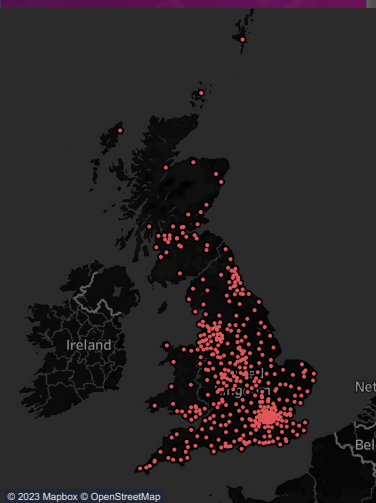
Fatal Casualties by Weather Conditions



Fatal Casualties by Road Surface



Fatal Casualties by Location



Fatal Casualties by Road Surface

