

France

110592	63130	57.08
Sum of total_capacity_mw	Sum of nuclear_capacity_mw	nuclear_share_percent

Belgium

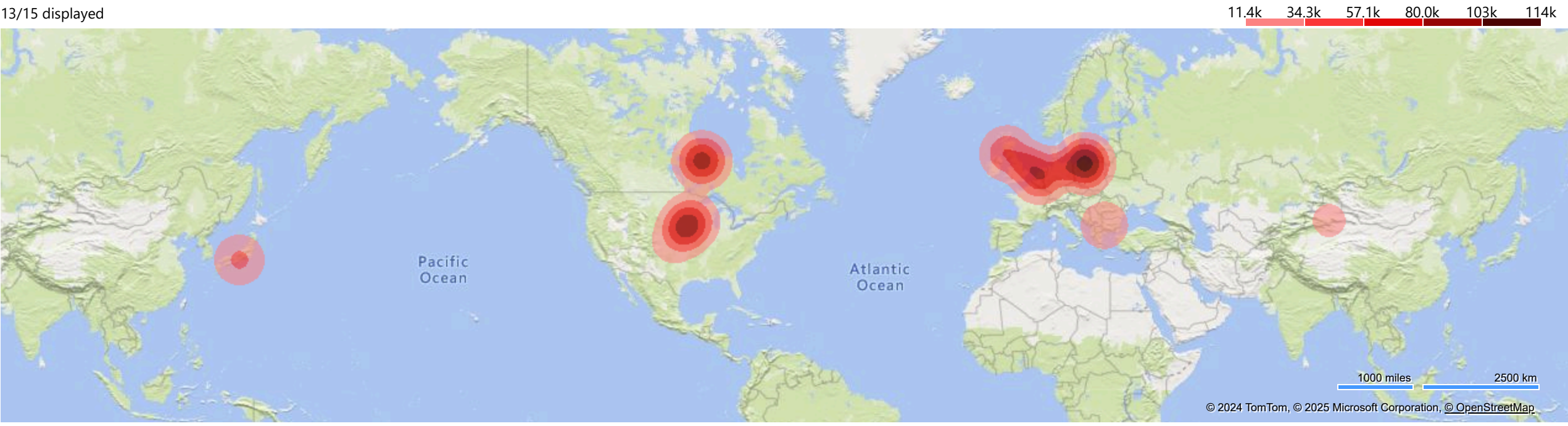
13412	5926	44.18
Sum of total_capacity_mw	Sum of nuclear_capacity_mw	nuclear_share_percent

Sweden

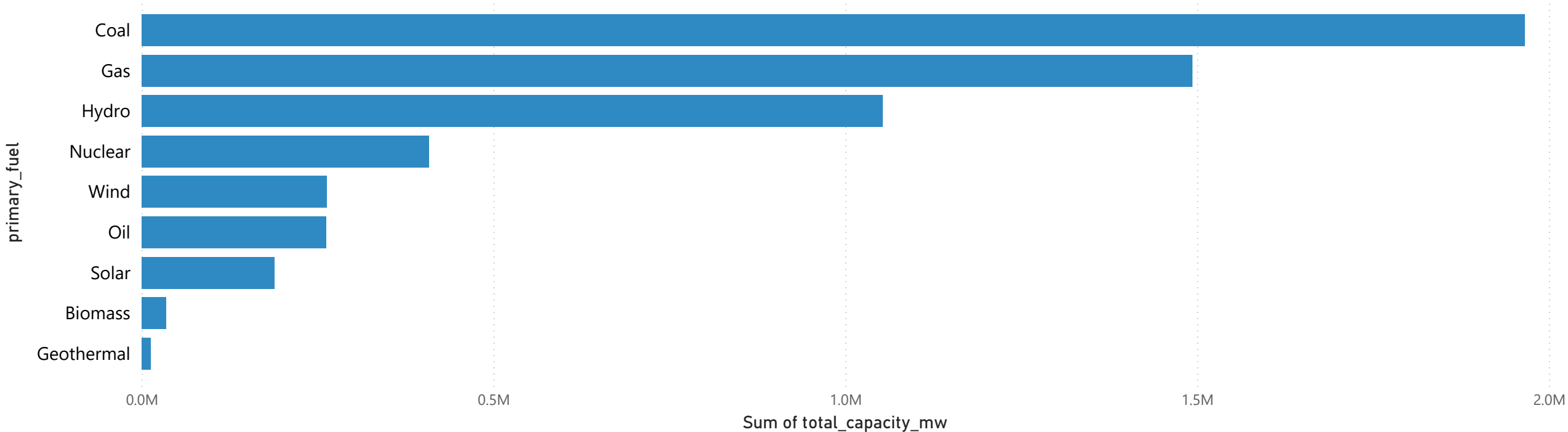
26422	9762	36.95
Sum of total_capacity_mw	Sum of nuclear_capacity_mw	nuclear_share_percent

Region	Sum of Total_Nuclear_Electricity_TWh
World	102985
High-income countries	84042
OECD (EI)	83606
G20 (Ember)	59447
OECD (Ember)	49777
Europe	46413
Europe (EI)	39825
G7 (Ember)	39166
North America (EI)	35428
North America	34472
European Union (27)	32322
United States	31220
Europe (Ember)	28008
North America (Ember)	21137
Asia	18320
Total	706168

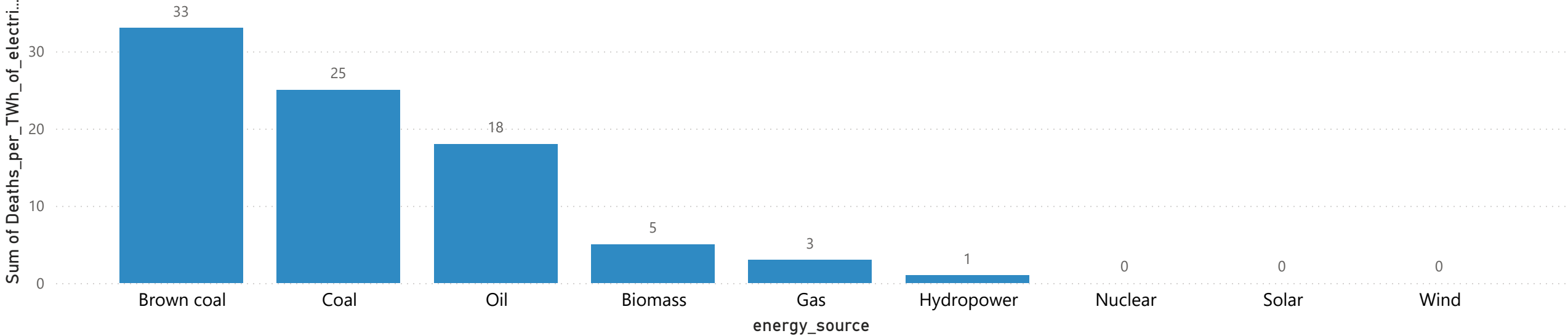
Sum of Total_Nuclear_Electricity_TWh by Region and Total_Nuclear_Electricity_TWh



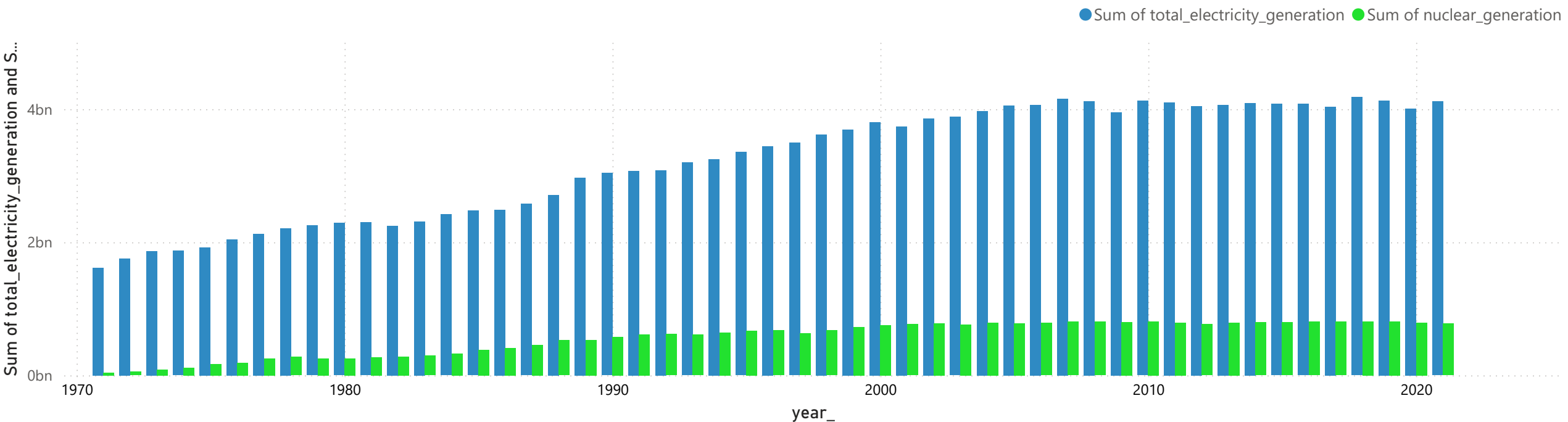
Sum of total_capacity_mw by primary_fuel



Sum of Deaths_per_TWh_of_electricity_production by energy_source



Sum of total_electricity_generation, Sum of total_electricity_generation and Sum of nuclear_generation by year_



Sum of reactor_count by parent_company_name

