

HR Attrition Dashboard

DEMOGRAPHICS

A demographic report summarizes employees benefits, including age groups, gender, distance from home, and marital status, providing insights into workforce diversity and commuting patterns for informed decision-making

TURNOVER ANALYSIS I

The Turnover Analysis I report provides insights into employee attrition,, including departures by departments, job roles affected, business travel impact and total years in the current role, aiding in workforce management and retention strategies.

TURNOVER ANALYSIS II

A turnover analysis report consolidates employee data, featuring attrition by job level, overtime performance ratings, monthly income, and attrition increase levels, offering critical insights for effective HR strategies and decision-making.

EMPLOYEE WELLNESS

A employee wellness statistics includes environment satisfaction, job involvement, relationship satisfaction, performance rating, job level and job satisfaction insights for effective HR strategies and decision-making.

DEMOGRAPHICS

1470

TOTAL EMPLOYEES



237

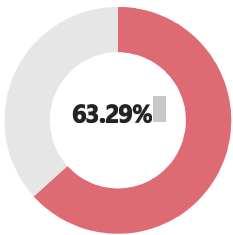
SUM OF ATTRITION COUNT



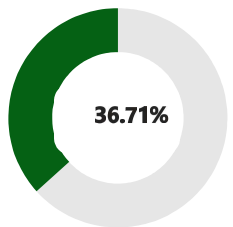
1233

ACTIVE EMPLOYEES

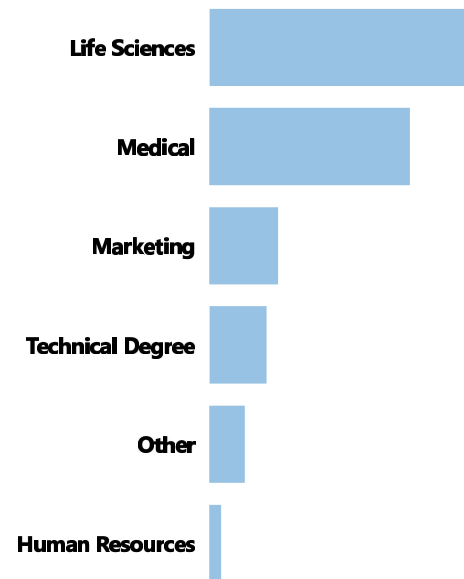
Male Employee Attrition



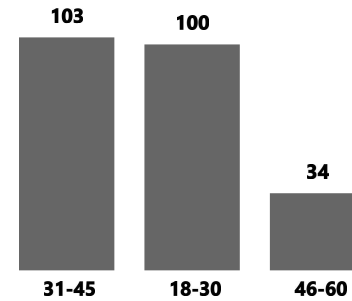
Female Employee Attrition



Total Attrition by Educational Field



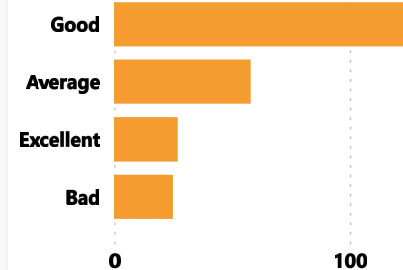
Total Attrition by Age



Total Attrition by distance from home



Total Attrition by Work Life Balance



Sum of Attrition count by MaritalStatus and Gender



11.28

Average Working Years

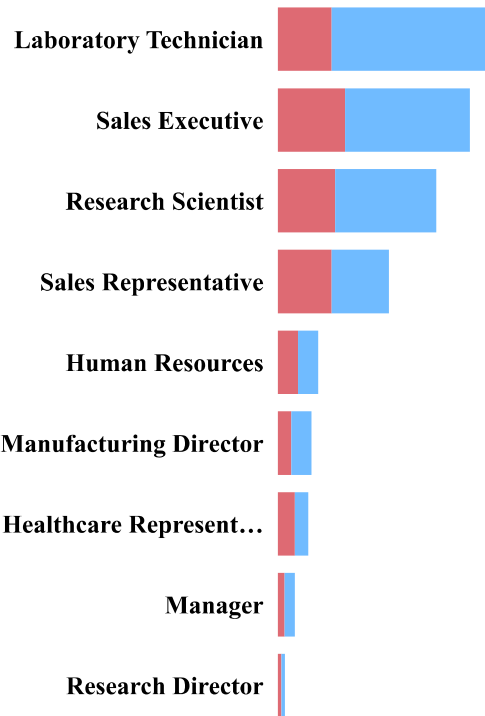
TURNOVER ANALYSIS I

9

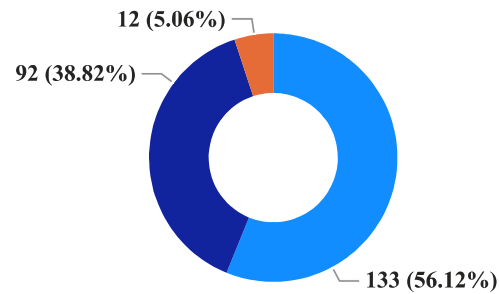
Job Role Count

Total Attrition by Job Role

Gender ● Female ● Male



Total Attrition by Department

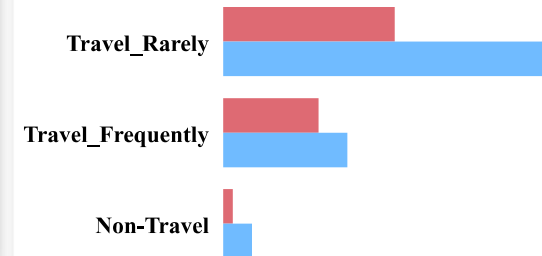


Department ● Research & Development ● Sales ● Human Resources

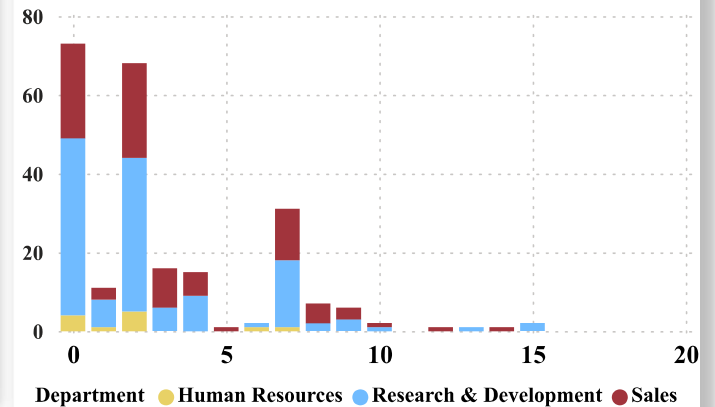
JobRole	Sum of Attrition count
Healthcare Representative	9
Human Resources	12
Laboratory Technician	62
Manager	5
Manufacturing Director	10
Research Director	2
Research Scientist	47
Sales Executive	57
Sales Representative	33
Total	237

Total Attrition by Business Travel

Gender ● Female ● Male



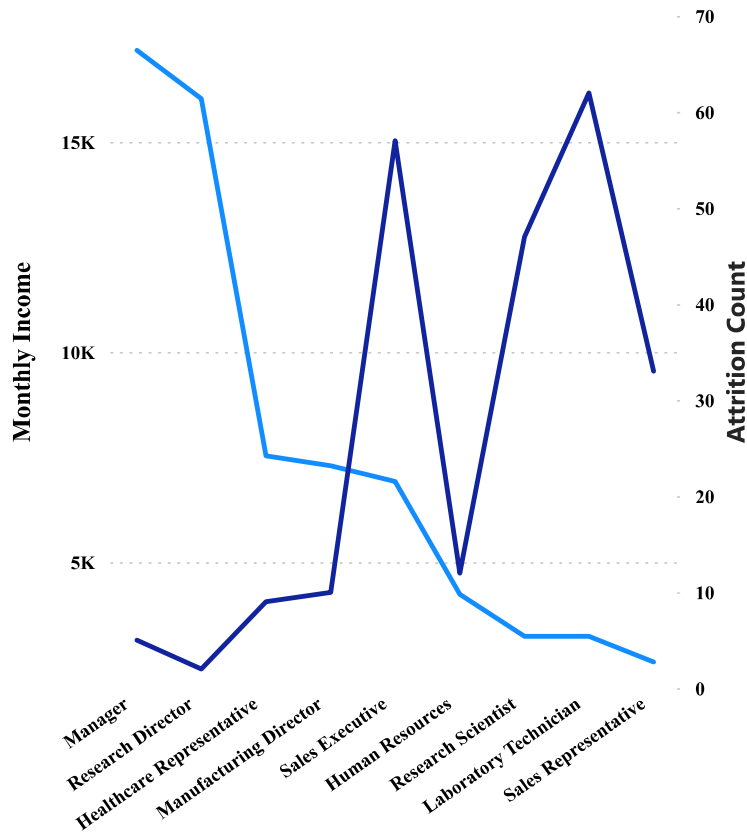
Total Attrition by Years in Current Role



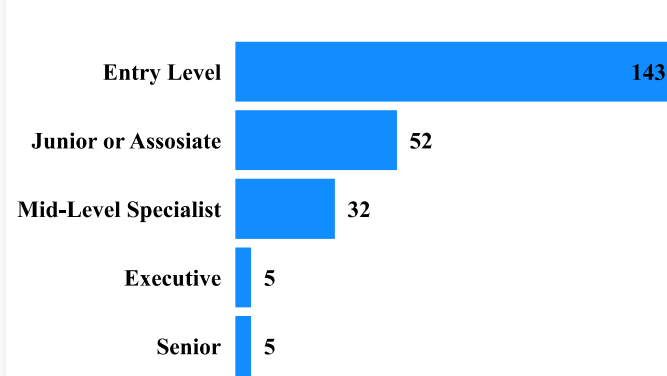
Department ● Human Resources ● Research & Development ● Sales

TURNOVER ANALYSIS II

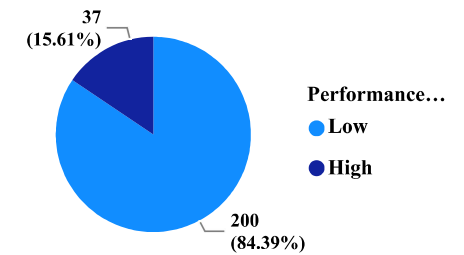
Monthly Income and Attrition by Job Role



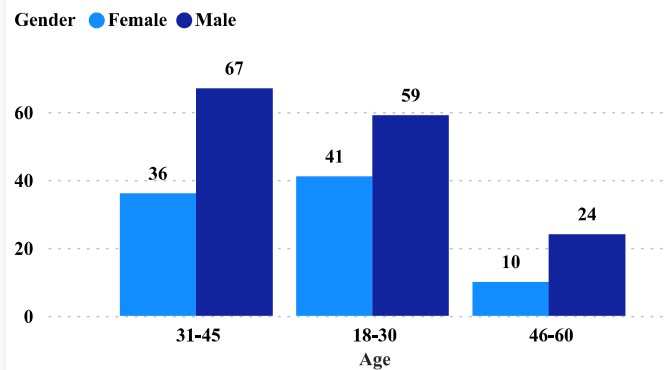
Total Attrition by Job Level



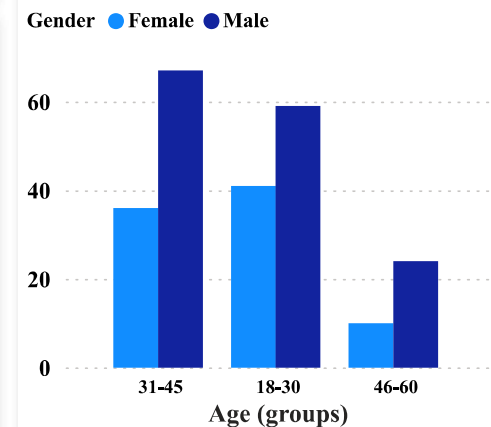
Total Attrition by Performance Rating



Total Attrition by Age and Gender



Total Attrition by Age and Gender



6.50K

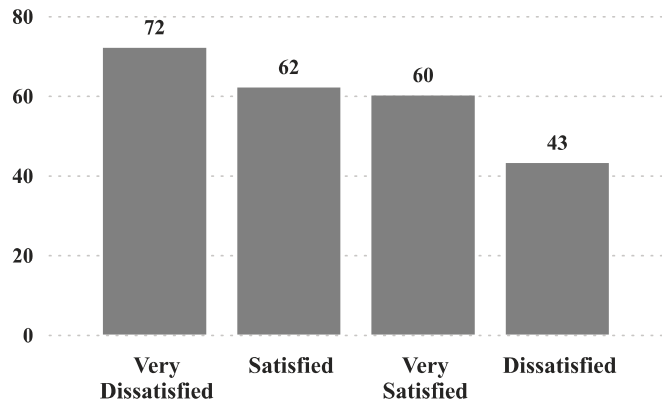
Average Monthly Income

EMPLOYEE WELLNESS

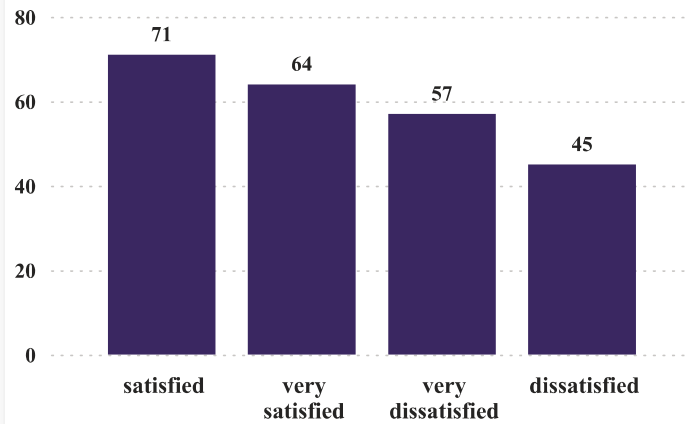
65.89

Average Hourly Rate

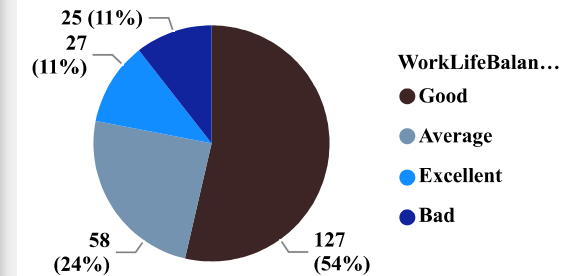
Total Attrition by Environmental Satisfaction



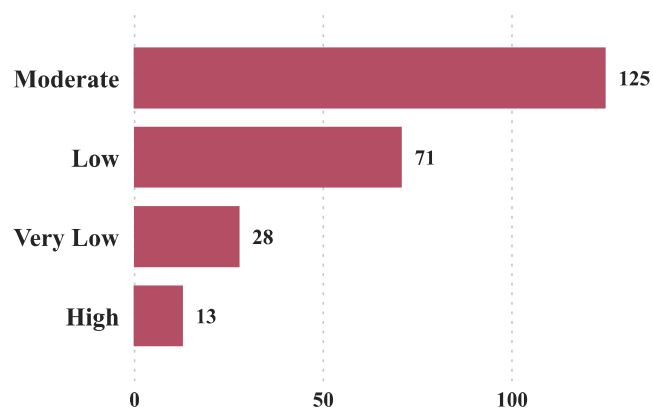
Relationship Satisfaction



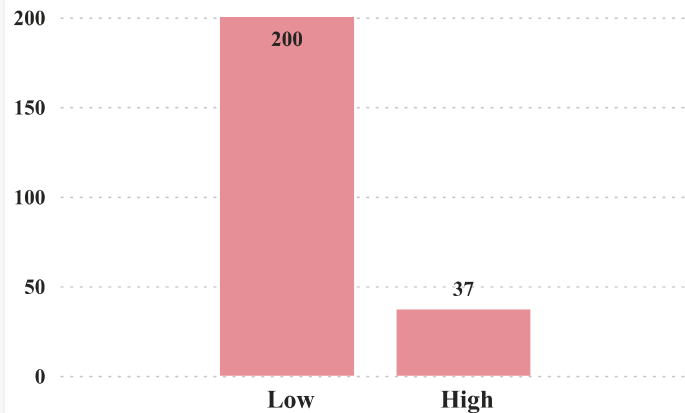
Total Attrition by Work Life Balance



Total Attrition by Job Involvement



Total Attrition by Performance



Total Attrition by Job Satisfaction

