

SUPER STORE SALES DASHBOARD

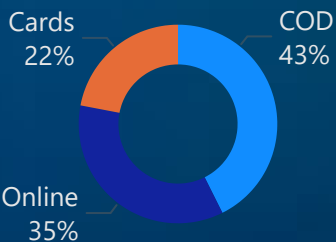
Central

East

South

West

Sales by Payment Mode



Sales

1.6M

Quantity

22K

Profit

175K

Avg

4

Sum of Sales by YoY

Year ● 2019 ● 2020


0.2M

0.1M

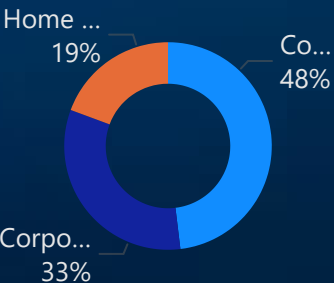
0.0M

January February March April May June July August September October November December

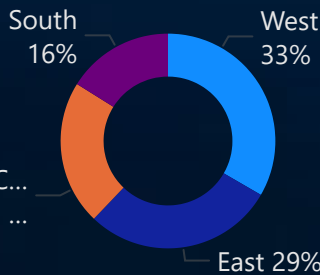
Sales by Ship Mode



Sales by Segment



Sales by Region



Sum of Profit by YoY

Year ● 2019 ● 2020


20K

10K

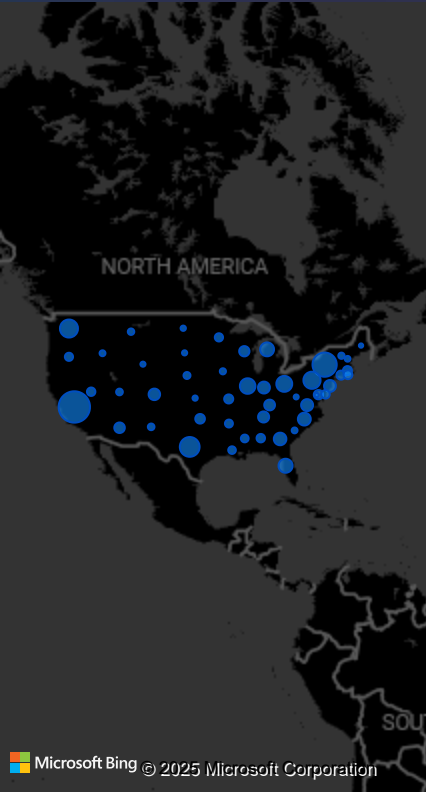
0K

January February March April May June July August September October November December

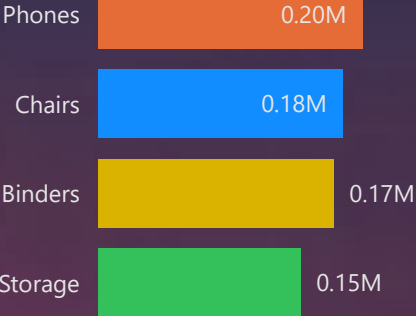
Sales by Category



Profit and Sales by State

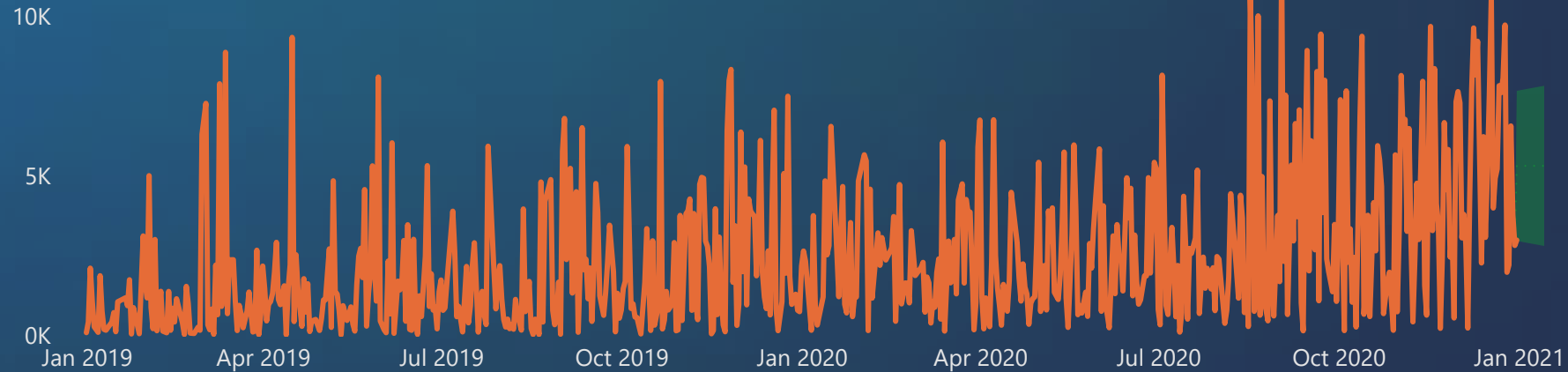


Sales by Sub-Category



SUPER STORE SALES FORECAST - 15 DAYS FORECAST

Sales forecast - 15 days



Sales forecast - 15 days



Sales by Sub-Category

