

BOAT PRODUCTS SALES ANALYSIS DASHBOARD





Profit target

185.00

174.96K

Total profit

174.90K

Avg_profit

29.69

Total Sales

1.56M

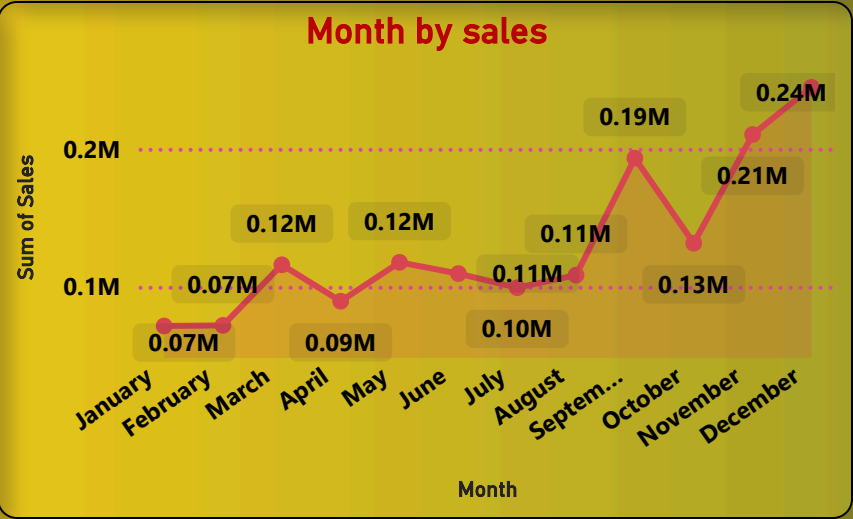
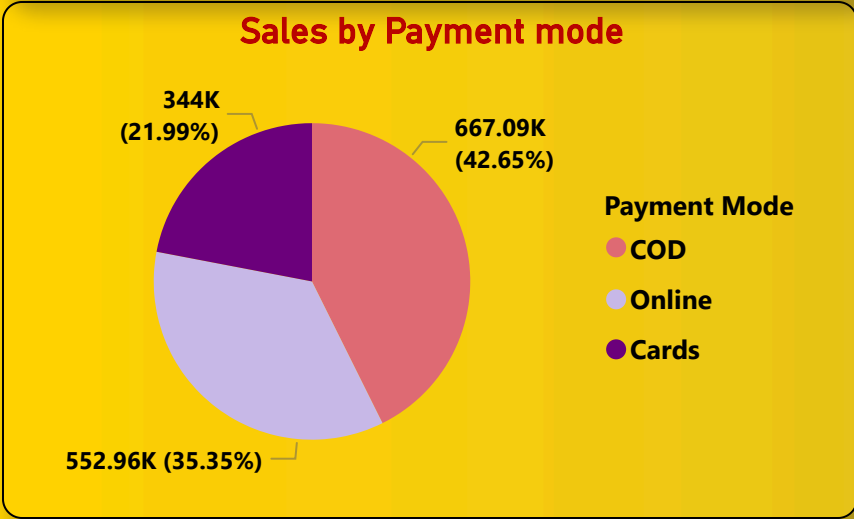
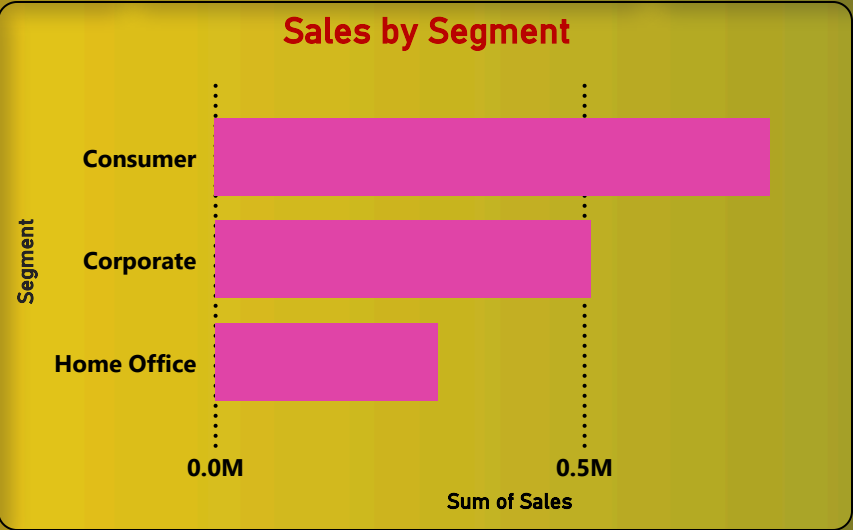
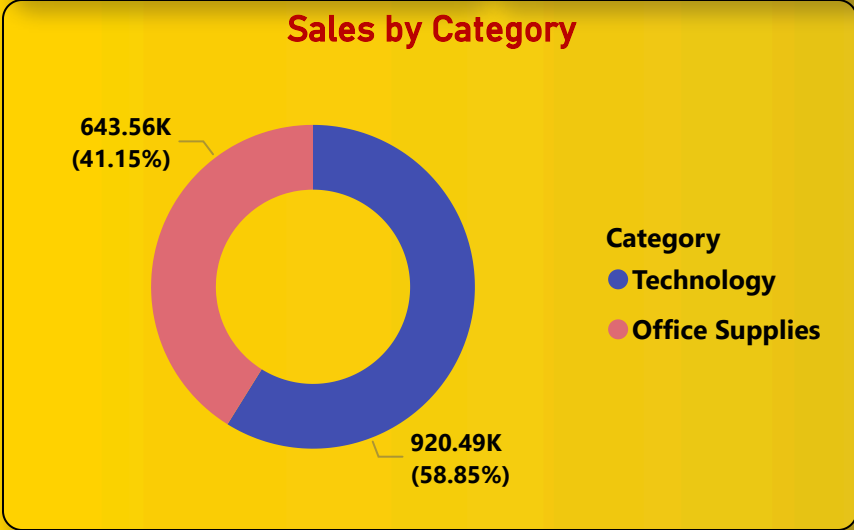
Total Quantity

22K

Central

East

South



| Payment Mode | Sales | Count of Sub-Category | Sum of Profit |
|--------------|----------|-----------------------|---------------|
| Cards | 4,499.99 | 1 | -6,59 |
| Online | 3,009.98 | 1 | -3,83 |
| COD | 2,579.99 | 1 | -3,39 |
| COD | 1,901.99 | 1 | -2,92 |
| COD | 1,556.19 | 1 | -2,28 |
| Online | 1,088.79 | 1 | -1,85 |
| COD | 1,677.19 | 1 | -1,30 |
| Cards | 1,641.58 | 1 | -1,23 |
| COD | 804.59 | 1 | -1,14 |
| Total | | 5892 | 1,74,90 |

Sales Forecast for next 6 Month

