



# HOSPITAL EMERGENCY ROOM DASHBOARD

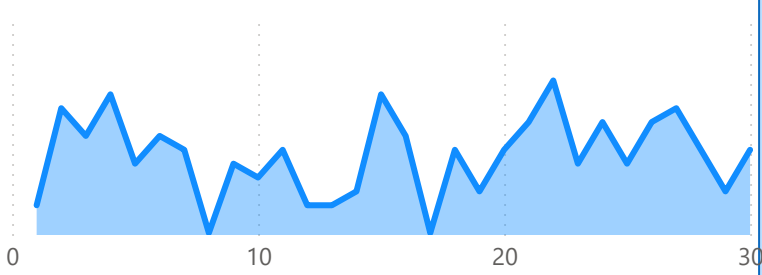
Monthly View | Apr 2024

Year  
2024

Month Name  
Apr

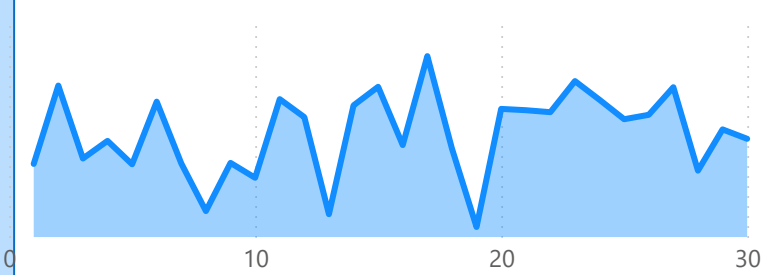
No of Patients

469



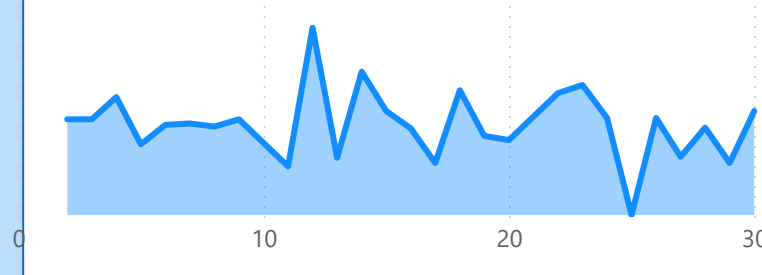
Avg wait Time

35.0 Min



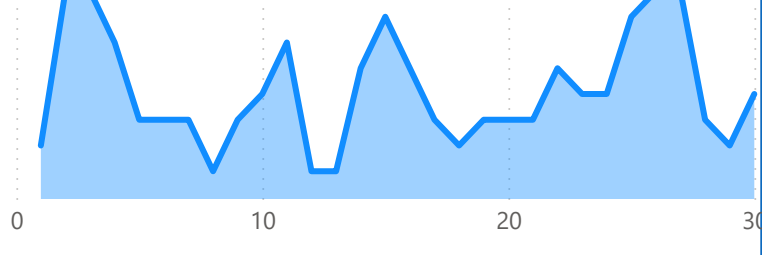
Patients Satisfaction Score

4.63



No of Patients Referred


185



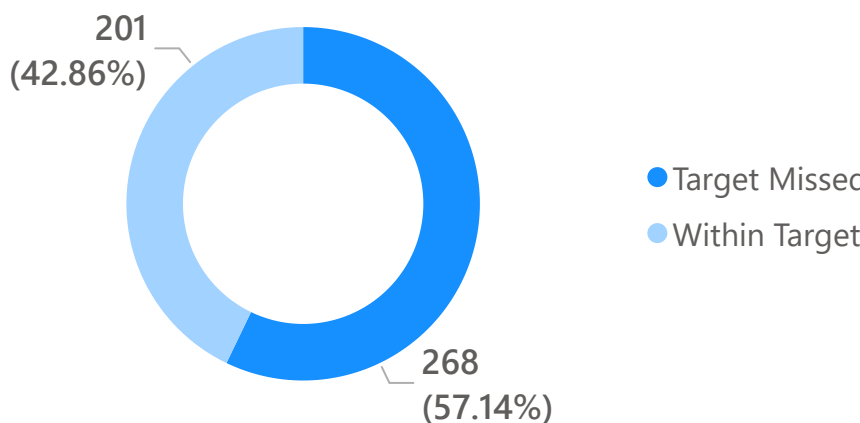
Patients Admission Status

Admission Status Patient % of Total

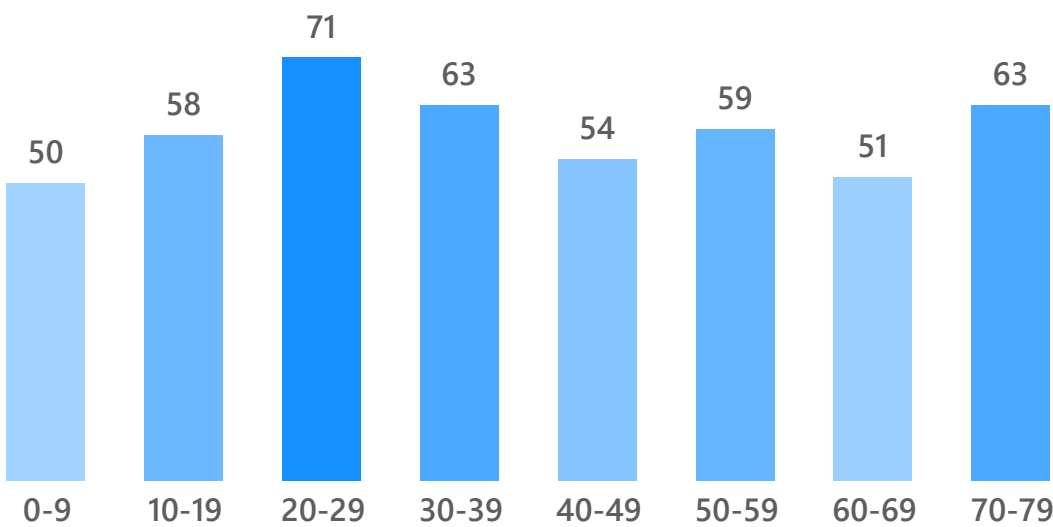
|              |     |        |
|--------------|-----|--------|
| Amitted      | 217 | 46.27% |
| Not Admitted | 252 | 53.73% |



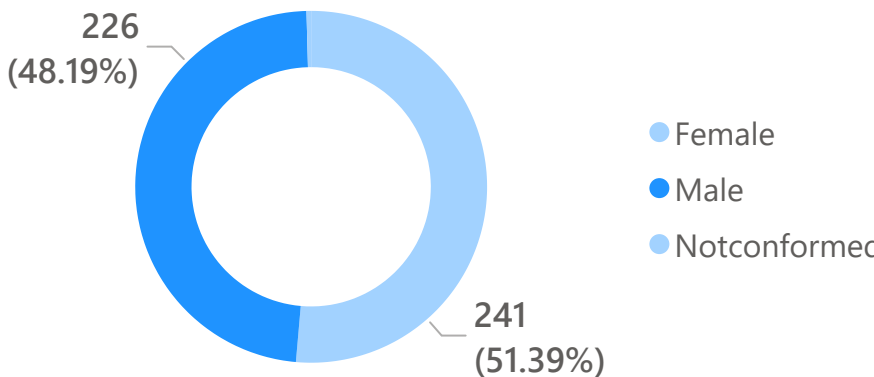
% of Patients Seen Within 30 Min



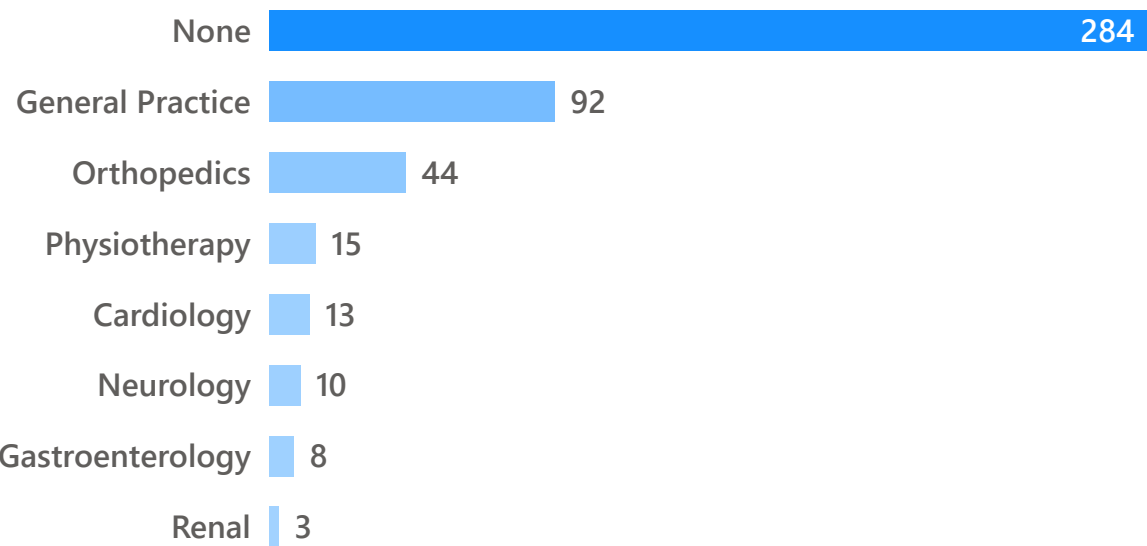
No of Patient by Age Group



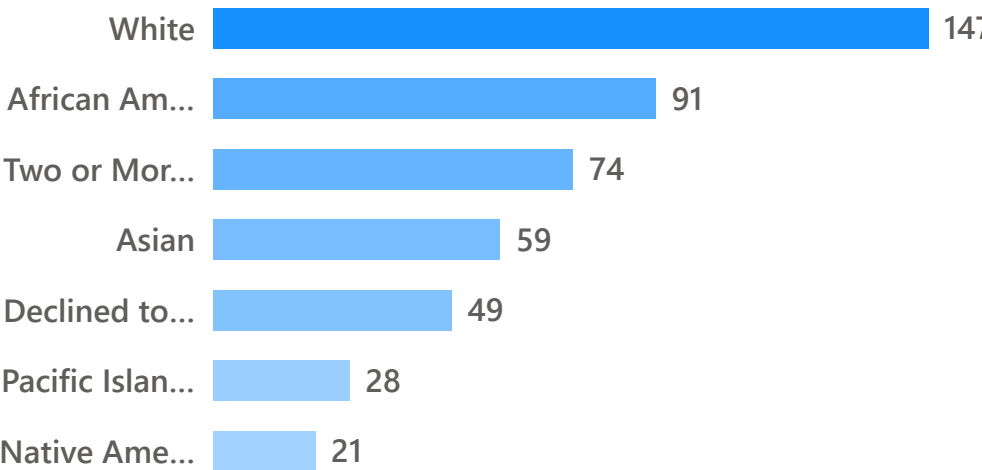
No of Patients By Gender



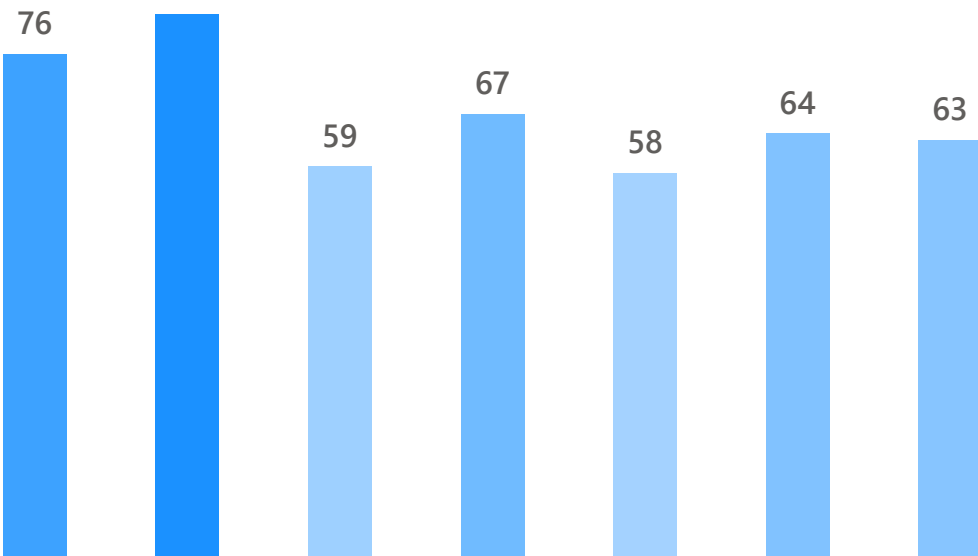
No of Patient by Department Referral



No of Patient by Patient Race



No of Patient by Day and Hour



| Hours | Mon | Tue | Wed | Thu | Fri | Sat | Sun |
|-------|-----|-----|-----|-----|-----|-----|-----|
| 00-02 | 3   | 10  | 2   | 6   | 1   | 5   | 5   |
| 03-04 | 6   | 4   | 4   | 4   | 8   | 7   | 3   |
| 05-06 | 11  | 7   | 7   | 10  | 2   | 4   | 7   |
| 07-08 | 3   | 9   | 5   | 9   | 3   | 3   | 3   |
| 09-10 | 5   | 6   | 6   | 6   | 6   | 11  | 4   |
| 11-12 | 7   | 6   | 4   | 3   | 7   | 4   | 4   |
| 13-14 | 5   | 8   | 5   | 3   | 4   | 5   | 6   |
| 15-16 | 8   | 7   | 7   | 7   | 3   | 4   | 5   |
| 17-18 | 6   | 6   | 5   | 3   | 6   | 5   | 7   |
| 19-20 | 8   | 4   | 4   | 2   | 6   | 6   | 3   |
| 21-22 | 7   | 9   | 3   | 7   | 6   | 3   | 6   |
| 23-24 | 7   | 6   | 7   | 7   | 6   | 7   | 10  |



# HOSPITAL EMERGENCY ROOM DASHBOARD

## CONSOLIDATED VIEW

01-04-2023

30-10-2024

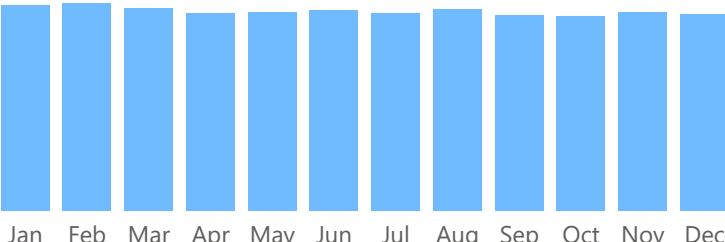
### No of Patients

9216



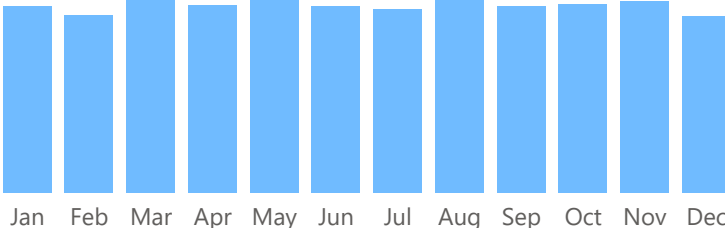
### Avg wait Time

35.3 Min




### Patients Satisfaction Score

4.99



### No of Patients Referred


3816



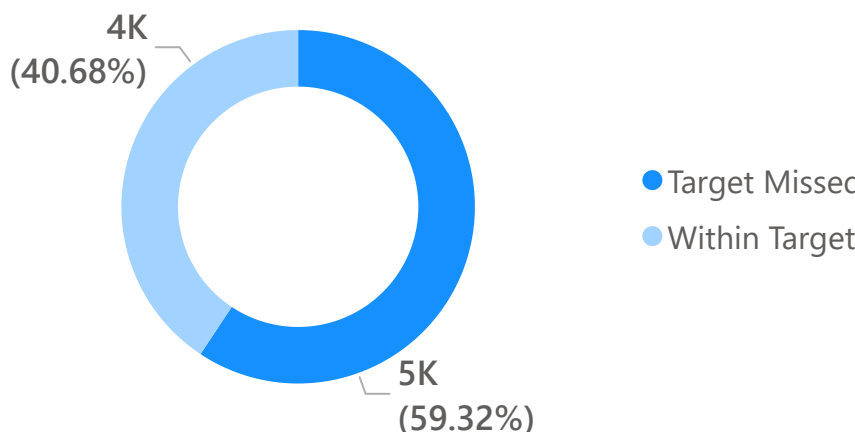
### Patients Admission Status

Admission Status Patient % of Total

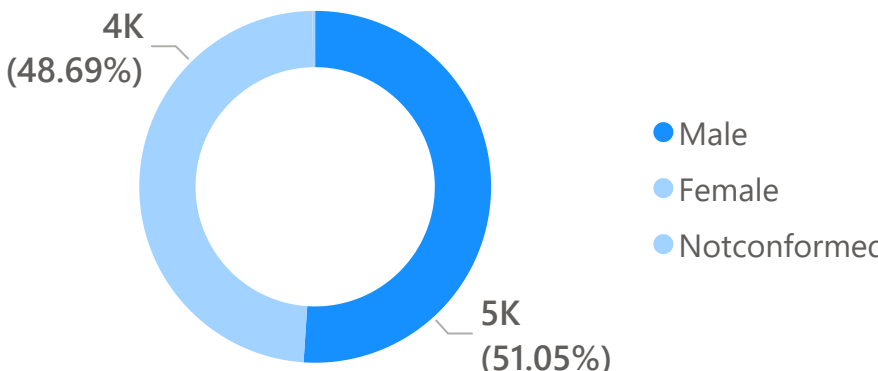
|              |      |        |
|--------------|------|--------|
| Amitted      | 4612 | 50.04% |
| Not Admitted | 4604 | 49.96% |



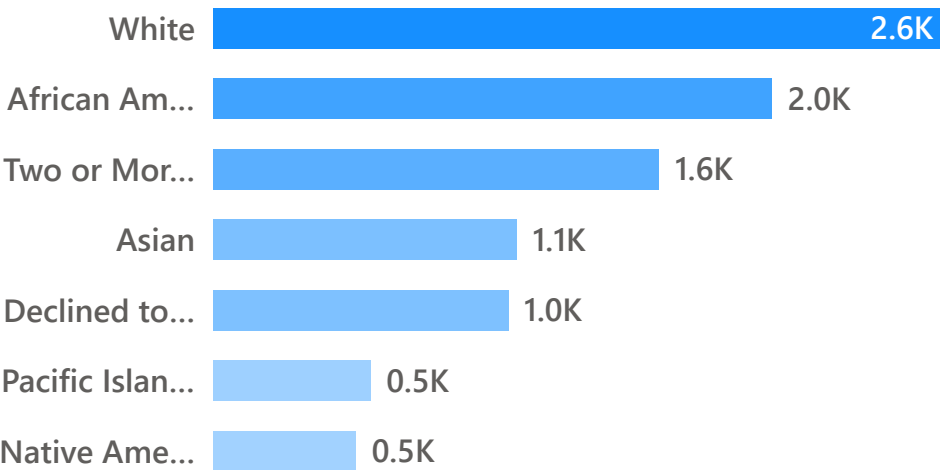
### % of Patients Seen Within 30 Min



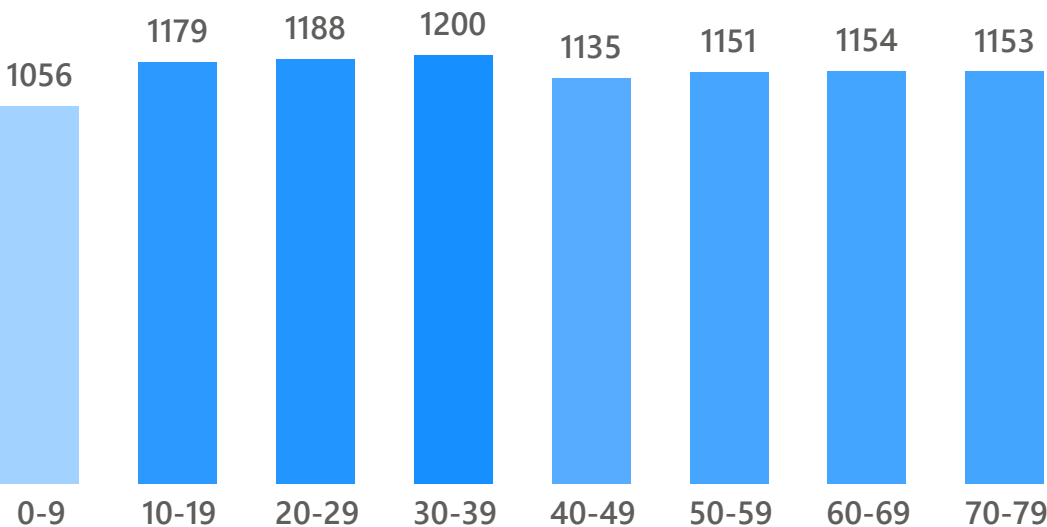
### No of Patients By Gender



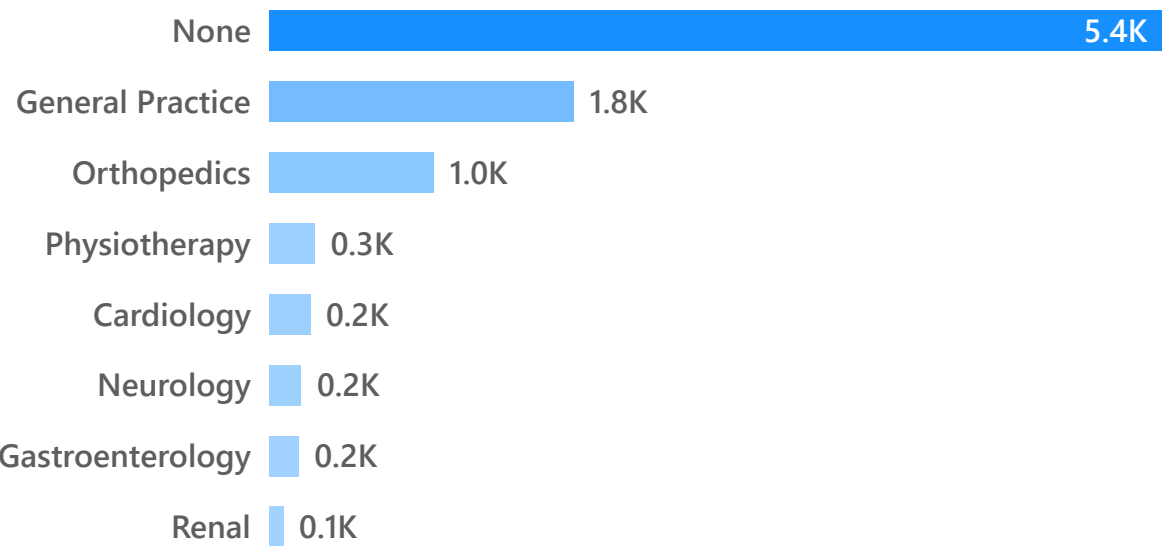
### No of Patient by Patient Race



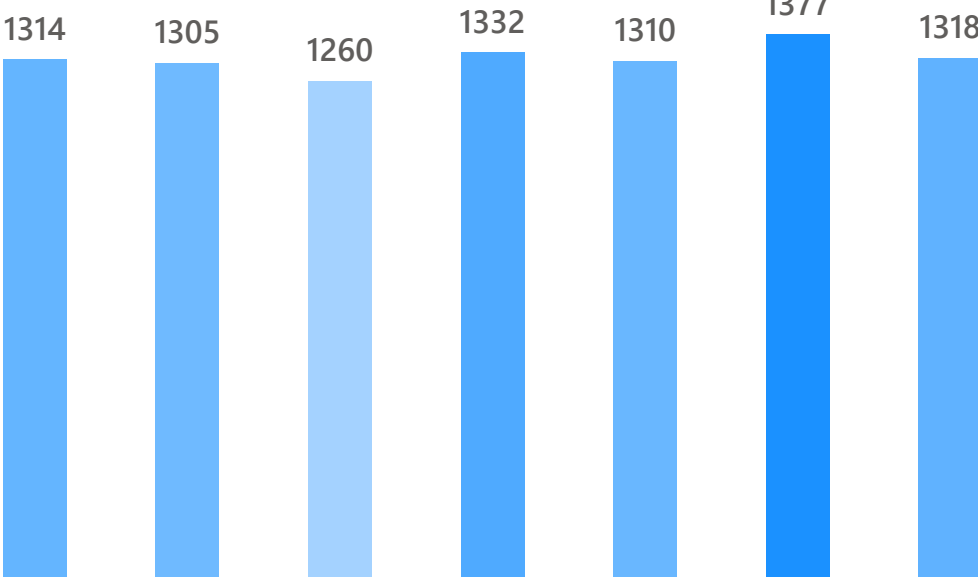
### No of Patient by Age Group



### No of Patient by Department Referral



### No of Patient by Day and Hour



| Hours | Mon | Tue | Wed | Thu | Fri | Sat | Sun |
|-------|-----|-----|-----|-----|-----|-----|-----|
| 00-02 | 114 | 107 | 102 | 106 | 113 | 118 | 118 |
| 03-04 | 111 | 107 | 104 | 100 | 113 | 128 | 98  |
| 05-06 | 125 | 122 | 104 | 104 | 98  | 114 | 110 |
| 07-08 | 84  | 123 | 111 | 124 | 127 | 102 | 119 |
| 09-10 | 116 | 112 | 107 | 113 | 102 | 124 | 100 |
| 11-12 | 107 | 106 | 98  | 111 | 122 | 109 | 99  |
| 13-14 | 115 | 107 | 117 | 105 | 107 | 123 | 102 |
| 15-16 | 99  | 94  | 117 | 111 | 102 | 110 | 129 |
| 17-18 | 104 | 116 | 102 | 121 | 98  | 99  | 97  |
| 19-20 | 123 | 84  | 94  | 105 | 124 | 113 | 110 |
| 21-22 | 110 | 105 | 97  | 116 | 89  | 110 | 121 |
| 23-24 | 106 | 122 | 107 | 116 | 115 | 127 | 115 |

Montly views

Consolidated views

Patient Detail

# HOSPITAL EMERGENCY ROOM DASHBOARD

01-04-2023

30-10-2024

## PATIENT DETAILS

| Patient Id  | Patient Name  | Patient Gender | Patient Age | Patient Admin date | Patient Race                  | Patient Wait Time | Department Referral | Admission Status |
|-------------|---------------|----------------|-------------|--------------------|-------------------------------|-------------------|---------------------|------------------|
| 100-17-5081 | V Flicker     | Male           | 67          | 14 January 2024    | African American              | 60                | None                | Not Admitted     |
| 102-60-4609 | Y Rutt        | Female         | 52          | 17 January 2024    | Declined to Identify          | 60                | General Practice    | Not Admitted     |
| 112-50-3721 | J Morison     | Female         | 16          | 19 January 2024    | Declined to Identify          | 60                | None                | Amitted          |
| 122-16-6072 | V Gurnay      | Male           | 54          | 11 May 2023        | White                         | 60                | None                | Not Admitted     |
| 134-05-7615 | W Guyot       | Male           | 40          | 14 October 2023    | Declined to Identify          | 60                | Orthopedics         | Not Admitted     |
| 142-24-2360 | O Sheward     | Female         | 67          | 22 June 2023       | African American              | 60                | Orthopedics         | Not Admitted     |
| 148-63-5704 | Y Olden       | Male           | 31          | 04 September 2023  | Pacific Islander              | 60                | None                | Not Admitted     |
| 156-38-9827 | L Chapellow   | Female         | 76          | 06 September 2023  | Asian                         | 60                | Orthopedics         | Not Admitted     |
| 160-10-6189 | J Mico        | Male           | 29          | 06 May 2023        | African American              | 60                | None                | Not Admitted     |
| 160-36-8458 | B Fredi       | Male           | 49          | 24 June 2024       | Two or More Races             | 60                | Orthopedics         | Amitted          |
| 161-39-6789 | B Steffens    | Male           | 6           | 24 May 2024        | African American              | 60                | None                | Not Admitted     |
| 167-77-4307 | F Tunniclisse | Male           | 57          | 23 January 2024    | African American              | 60                | Orthopedics         | Amitted          |
| 182-78-5630 | R Graffin     | Male           | 31          | 06 September 2024  | White                         | 60                | None                | Not Admitted     |
| 189-34-0360 | E Guyton      | Male           | 7           | 22 April 2024      | Two or More Races             | 60                | None                | Not Admitted     |
| 193-37-7138 | J Simons      | Male           | 75          | 08 June 2024       | African American              | 60                | Gastroenterology    | Amitted          |
| 195-51-1109 | D Earpe       | Male           | 63          | 30 June 2024       | White                         | 60                | Cardiology          | Not Admitted     |
| 197-94-1715 | J Yanne       | Female         | 26          | 27 April 2024      | Declined to Identify          | 60                | General Practice    | Not Admitted     |
| 203-70-6564 | X McGarvey    | Male           | 16          | 30 May 2024        | White                         | 60                | Orthopedics         | Not Admitted     |
| 208-78-8201 | M Kitchiner   | Male           | 59          | 31 May 2024        | White                         | 60                | General Practice    | Amitted          |
| 213-23-7376 | M Vasenkov    | Female         | 27          | 23 February 2024   | Asian                         | 60                | None                | Not Admitted     |
| 221-75-5469 | Q Trudgeon    | Male           | 10          | 24 June 2024       | African American              | 60                | Orthopedics         | Not Admitted     |
| 222-40-5966 | Q Parkins     | Female         | 54          | 04 October 2023    | Native American/Alaska Native | 60                | General Practice    | Amitted          |
| 222-46-6969 | Z Livoir      | Male           | 49          | 17 September 2024  | Declined to Identify          | 60                | Orthopedics         | Not Admitted     |
| 224-77-9238 | K Alday       | Female         | 45          | 02 August 2024     | Two or More Races             | 60                | None                | Not Admitted     |
| 225-04-1769 | X Martynikhin | Female         | 16          | 04 October 2023    | African American              | 60                | General Practice    | Not Admitted     |



Montly views

Consolidated views

Patient Detail