

Cucumber Report

30-Dec-2021, 1:07:46 am

Start : Dec 30, 1:07:30.657 am

End : Dec 30, 1:07:44.606 am

Duration : 13.949 s

Features

Scenarios

Steps

PASSED - 0

FAILED - 1

SKIPPED - 0

PASSED - 0

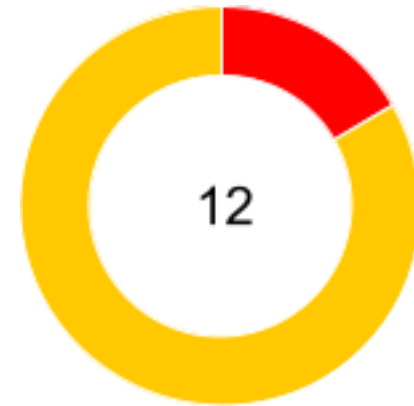
FAILED - 2

SKIPPED - 0

PASSED - 0

FAILED - 2

SKIPPED - 10




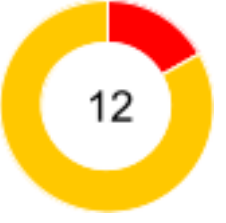


#	Feature Name	T	P	F	S	Duration
1	DEMOGRAPHICS page validations	2	0	2	0	13.949 s

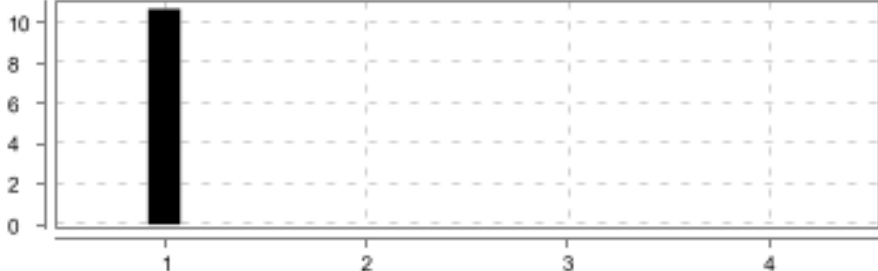



#	Feature Name	Scenario Name	T	P	F	S	Duration
1	<u>DEMOGRAPHICS page validations</u>	<u>Navigate to the Demographics Page and validate the Create Demo filed is Displayed</u>	4	0	1	3	10.703 s
2	<u>DEMOGRAPHICS page validations</u>	<u>Navigate to the Demographics Page and Create a New Demo</u>	8	0	1	7	3.197 s

(F)- DEMOGRAPHICS page validations

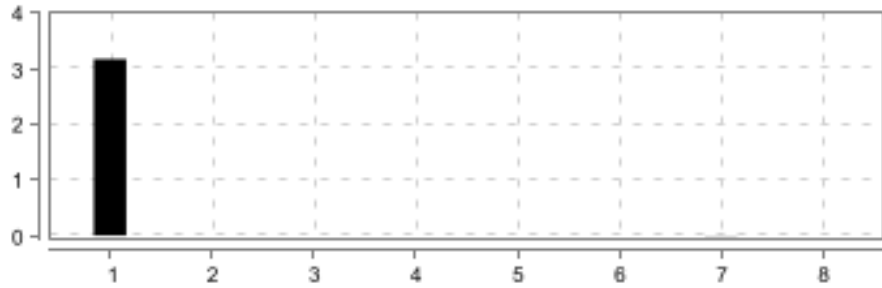

FAILED	DURATION - 13.949 s	Scenarios		Steps	
/ 1:07:30.657 am // 1:07:44.606 am /		Total - 2		Total - 12	
		Pass - 0		Pass - 0	
		Fail - 2		Fail - 2	
		Skip - 0		Skip - 10	

(S)- Navigate to the Demographics Page and validate the Create Demo filed is Displayed

<div>FAILED</div> <div>DURATION - 10.703 s</div>			Steps	
/ 1:07:30.664 am // 1:07:41.367 am /				
DEMOGRAPHICS page validations				

#	Step / Hook Details	Status	Duration
1	<p>Given user navigate to the onecount App and login with "onecount" and "test"</p> <p>org.openqa.selenium.NoSuchElementException: Unable to find element with locator By.id: inputEmailAddress For documentation on this error, please visit: https://selenium.dev/exceptions/#no_such_element Build info: version: '4.1.1', revision: 'e8fcc2cec' System info: host: 'DESKTOP-KI1D4Q0', ip: '192.168.0.106', os.name: 'Windows 10', os.arch: 'amd64', os.version: '10.0', java.version: '16.0.2' Driver info: driver.version: RemoteWebDriver</p> <p>at org.openqa.selenium.remote.ElementLocation\$ElementFinder\$2.findElement(ElementLocation.java:165)</p> <p>at org.openqa.selenium.remote.ElementLocation.findElement(ElementLocation.java:66)</p> <p>at org.openqa.selenium.remote.RemoteWebDriver.findElement(RemoteWebDriver.java:367)</p> <p>at org.openqa.selenium.remote.RemoteWebDriver.findElement(RemoteWebDriver.java:359)</p> <p>at stepdefinitions.StepDefinition.user_navigate_to_the_onecount_app_and_login_with_and(StepDefinition.java:61)</p> <p>at ?.user navigate to the onecount App and login with "onecount" and "test"(file:///C:/Users/azeem/eclipse-workspace/OneCount/src/test/resources/features/DemoGraphics.feature:4)</p> <p>* Not displayable characters are replaced by '?'. </p>	FAILED	10.655 s
2	When user clicks on Setup Side menu and navigates to the Demograhics page	SKIPPED	0.003 s
3	Then Verify the user is able to view the Create Demo Button	SKIPPED	0.000 s
4	Then Verify the user is able to logout and close the browser	SKIPPED	0.001 s

(S)- Navigate to the Demographics Page and Create a New Demo

<div><div>FAILED</div><div>DURATION - 3.197 s</div></div>		<div></div>	<div><div>Steps</div><div>Total - 8</div><div>Pass - 0</div><div>Fail - 1</div><div>Skip - 7</div></div>	<div></div>
/ 1:07:41.409 am // 1:07:44.606 am /				
DEMOGRAPHICS page validations				

#	Step / Hook Details	Status	Duration
1	<p>Given user navigate to the onecount App and login with "onecount" and "test"</p> <p>org.openqa.selenium.NoSuchElementException: Unable to find element with locator By.id: inputEmailAddress For documentation on this error, please visit: https://selenium.dev/exceptions/#no_such_element Build info: version: '4.1.1', revision: 'e8fcc2cecf' System info: host: 'DESKTOP-KI1D4Q0', ip: '192.168.0.106', os.name: 'Windows 10', os.arch: 'amd64', os.version: '10.0', java.version: '16.0.2' Driver info: driver.version: RemoteWebDriver</p> <pre> at org.openqa.selenium.remote.ElementLocation\$ElementFinder\$2.findElement(ElementLocation.java:165) at org.openqa.selenium.remote.ElementLocation.findElement(ElementLocation.java:66) at org.openqa.selenium.remote.RemoteWebDriver.findElement(RemoteWebDriver.java:367) at org.openqa.selenium.remote.RemoteWebDriver.findElement(RemoteWebDriver.java:359) at stepdefinitions.StepDefinition.user_navigate_to_the_onecount_app_and_login_with_and(StepDefinition.java:61) at ?.user navigate to the onecount App and login with "onecount" and "test"(file:///C:/Users/azeem/eclipse-workspace/OneCount/src/test/resources/features/DemoGraphics.feature:14) * Not displayable characters are replaced by '?'. </pre>	FAILED	3.174 s
2	When user clicks on Setup Side menu and navigates to the Demograhics page	SKIPPED	0.000 s
3	Then Verify the user is able to view the Create Demo Button	SKIPPED	0.000 s
4	Then user clicks on create demo button in Demographics Page	SKIPPED	0.003 s
5	Then user switches to the new demo popup and verifies the title of the popup	SKIPPED	0.001 s
6	When user pass the input data and clicks the save button	SKIPPED	0.000 s
7	Then user verifies the newly created Demo is displayed in the Demo builder page	SKIPPED	0.004 s
8	Then Verify the user is able to logout and close the browser	SKIPPED	0.003 s