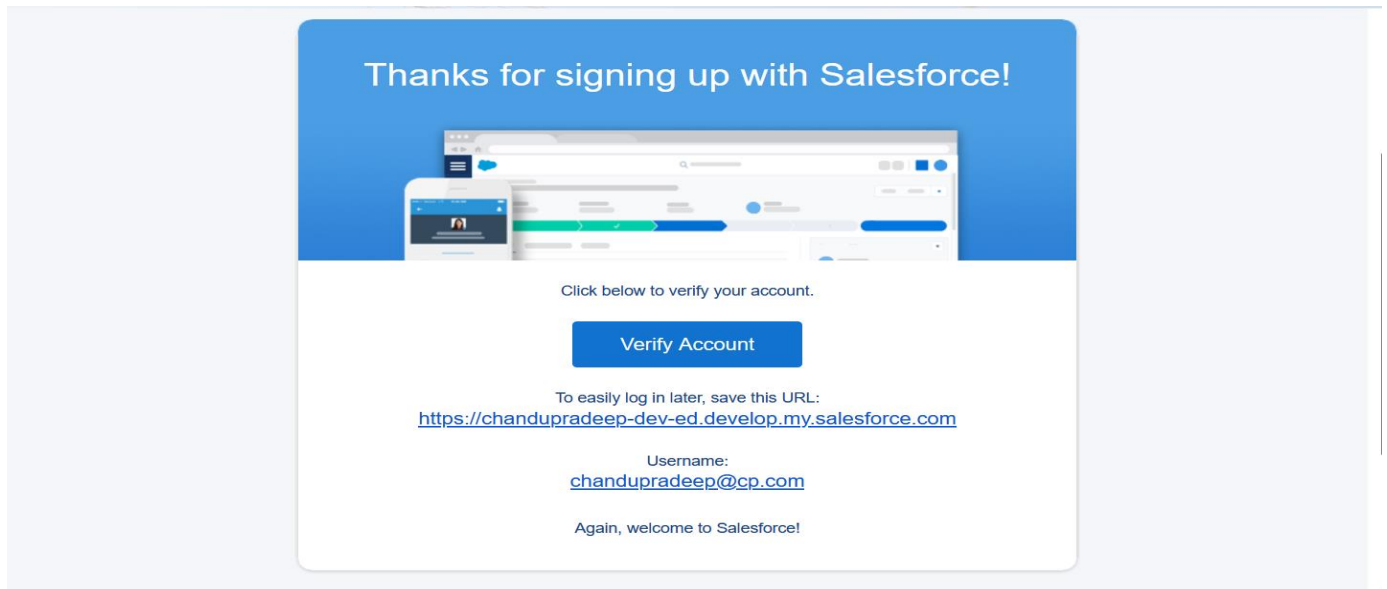


Job Application Tracking System

1. Creating Developer Account



Developer Account is Created and Activated

2. Create a Custom Object for Recruiter, Jobs, Candidate, Job Application

Recruiter Object

Custom Object Definition Edit [Save] [Save & New] [Cancel]

Custom Object Information ⓘ = Required Information

The singular and plural labels are used in tabs, page layouts, and reports.

Label Example: Account

Plural Label Example: Accounts

Starts with vowel sound ☒

The Object Name is used when referencing the object via the API.

Object Name Example: Account

The Record Name appears in page layouts, key lists, related lists, lookups, and search results. For example, the Record Name for Account is "Account Name" and for Case it is "Case Number". Note that the Record Name field is always called "Name" when referenced via the API.

Record Name Example: Account Name

Data Type

Optional Features

☒ Allow Reports

☐ Allow Activities

☒ Track Field History

☐ Allow in Chatter Groups

☐ Enable Licensing ⓘ

Object Classification

When these settings are enabled, this object is classified as an Enterprise Application object. When these settings are disabled, this object is classified as a Light Application object. [Learn more.](#)

☒ Allow Sharing

☒ Allow Bulk API Access

☒ Allow Streaming API Access

Deployment Status ⓘ What is this?

☐ In Development

☒ Deployed

Search Status

When this setting is enabled, your users can find records of this object type when they search. [Learn more.](#)

☒ Allow Search

Object Creation Options (Available only when custom object is first created)

☒ Add Notes and Attachments related list to default page layout

Jobs Object

Custom Object Definition Edit [Save] [Save & New] [Cancel]

Custom Object Information ⓘ = Required Information

The singular and plural labels are used in tabs, page layouts, and reports.

Label Example: Account

Plural Label Example: Accounts

Starts with vowel sound ☒

The Object Name is used when referencing the object via the API.

Object Name Example: Account

Job Application Tracking System

Record Name	<input type="text" value="Job Name"/>	Example: Account Name
Data Type	<input type="text" value="Text"/>	

Optional Features

- ☒ Allow Reports
- ☐ Allow Activities
- ☐ Track Field History
- ☐ Allow in Chatter Groups
- ☐ Enable Licensing [i](#)

Object Classification

When these settings are enabled, this object is classified as an Enterprise Application object. When these settings are disabled, this object is classified as a Light Application object. [Learn more.](#)

- ☒ Allow Sharing
- ☒ Allow Bulk API Access
- ☒ Allow Streaming API Access

Deployment Status[What is this?](#)

☐ In Development

☒ Deployed

Search Status

When this setting is enabled, your users can find records of this object type when they search. [Learn more.](#)

☒ Allow Search

Object Creation Options (Available only when custom object is first created)

- ☒ Add Notes and Attachments related list to default page layout
- ☐ Launch New Custom Tab Wizard after saving this custom object

Candidate Object

Custom Object Definition Edit			Save	Save & New	Cancel
-------------------------------	--	--	----------------------	--------------------------------	------------------------

Custom Object Information[i](#) = Required Information

The singular and plural labels are used in tabs, page layouts, and reports.

Label Example: Account

Plural Label Example: Accounts

Starts with vowel sound ☒

The Object Name is used when referencing the object via the API.

Object Name Example: Account

The Record Name appears in page layouts, key lists, related lists, lookups, and search results. For example, the Record Name for Account is "Account Name" and for Case it is "Case Number". Note that the Record Name field is always called "Name" when referenced via the API.

Record Name Example: Account Name

Data Type

Optional Features

- ☒ Allow Reports
- ☐ Allow Activities
- ☐ Track Field History
- ☐ Allow in Chatter Groups
- ☐ Enable Licensing [i](#)

Object Classification

When these settings are enabled, this object is classified as an Enterprise Application object. When these settings are disabled, this object is classified as a Light Application object. [Learn more.](#)

- ☒ Allow Sharing
- ☒ Allow Bulk API Access
- ☒ Allow Streaming API Access

Deployment Status[What is this?](#)

☐ In Development

☒ Deployed

Search Status

When this setting is enabled, your users can find records of this object type when they search. [Learn more.](#)

☒ Allow Search

Object Creation Options (Available only when custom object is first created)

- ☒ Add Notes and Attachments related list to default page layout
- ☐ Launch New Custom Tab Wizard after saving this custom object

Job Application Object

Custom Object Information			i = Required Information
---------------------------	--	--	--

The singular and plural labels are used in tabs, page layouts, and reports.

Label Example: Account

Plural Label Example: Accounts

Starts with vowel sound ☒

The Object Name is used when referencing the object via the API.

Object Name Example: Account

Enter Record Name Label and Format		
------------------------------------	--	--

The Record Name appears in page layouts, key lists, related lists, lookups, and search results. For example, the Record Name for Account is "Account Name" and for Case it is "Case Number". Note that the Record Name field is always called "Name" when referenced via the API.

Record Name Example: Account Name

Data Type

Display Format Example: A-{0000} [What is This?](#)

Starting Number

Optional Features

- ☒ Allow Reports

Search Status

When this setting is enabled, your users can find records of this object type when they search. [Learn more.](#)











☐ Allow Search

Object Creation Options (Available only when custom object is first created)

- ☒ Add Notes and Attachments related list to default page layout
- ☐ Launch New Custom Tab Wizard after saving this custom object

Job Application Tracking System

3. Create Tabs for Custom Objects (Recruiter, Jobs, Candidate, Job Application)

Custom Object Tabs				
		New What Is This?		
Action	Label	Tab Style	Description	
Edit Del	Candidates	 Apple		
Edit Del		 PDA		
Edit Del	Job Applications	 Balls		
Edit Del	Jobs	 Alarm clock		
Edit Del		 Bank		
Edit Del		 Building Block		
Edit Del	Recruiters	 Airplane		

4. Creating a Lightning App for Job Application Tracking System

New Lightning App

Give your Lightning app a name and description. Upload an image and choose the highlight color for its navigation bar.


App Details


*App Name ⓘ
Job Application Tracking

*Developer Name ⓘ
Chandu_Pradeep


Description ⓘ
various recruiters, find the best attributes to be involved to run the process in a smooth way and easily to track.

App Branding

Image ⓘ


Primary Color Hex Value ⓘ
 #0070D2

Org Theme Options
☒ Use the app's image and color instead of the org's custom theme

App Launcher Preview
 Job Application Tracking
which helps the applicant to track the No. of jobs he ...

Available Items

🔄 Create ▼

🔍 Type to filter list...

- Accounts
- Alert Settings
- All Sites
- Alternative Payment Methods
- Analytics

Selected Items

- Recruiters
- Jobs
- Candidates
- Job Applications
- Reports
- Dashboards

User Profiles

Choose the user profiles that can access this app.


Available Profiles

🔍 syst ⓘ

Salesforce API Only System Integrations


Selected Profiles


System Administrator




Job Application Tra...

🔍 Search...

★ + 🔔 ? ⚙️ 🔔 

Recruiters

Recently Viewed ▼ 

New Import Change Owner

Job Application Tracking System

5. Fields and Relationship for the following object (Recruiter, Jobs, Candidate, Job Application)

Recruiter Object Fields and Relationship

Recruiter Number – RN-{0000} starting number {1}

PreviousNextCancel

Field Label

Recruiter Number

Display Format

RN-{0000}

Example: A-{0000}What Is This?

Starting Number

1

Generate Auto Number for existing records

Field Name

Recruiter_Number

SETUP > OBJECT MANAGER Recruiter					
<div>Details</div> <div>Fields & Relationships</div> <div>Page Layouts</div> <div>Lightning Record Pages</div> <div>Buttons, Links, and Actions</div> <div>Compact Layouts</div> <div>Field Sets</div> <div>Object Limits</div> <div>Record Types</div> <div>Related Lookup Filters</div> <div>Search Layouts</div> <div>List View Button Layout</div>	<div>Fields & Relationships</div> <div>8 Items, Sorted by Field Label</div> <div>Q Quick Find</div> <div>NewDeleted FieldsField DependenciesSet History Tracking</div>				
	FIELD LABEL	FIELD NAME	DATA TYPE	CONTROLLING FIELD	INDEXED
	Created By	CreatedById	Lookup(User)		
	Email	Email__c	Email		
	Job Title	Job_Title__c	Text(20)		
	Last Modified By	LastModifiedById	Lookup(User)		
	Owner	OwnerId	Lookup(User,Group)		✓
	Phone	Phone__c	Phone		
	Recruiter Name	Name	Text(80)		✓
	Recruiter Number	Recruiter_Number__c	Auto Number		

Jobs Object Fields and Relationship

Job Application Id – J-{000} - starting number {001}

PreviousNextCancel

Field Label

Job Application Id

Display Format

J-{000}

Example: A-{0000}What Is This?

Starting Number

001

Generate Auto Number for existing records

Field Name

Job_Application_Id

Master Details Relationship Between Recruiter and Jobs

Recruiter Name	Recruiter_Name__c	Master-Detail(Recruiter)	✓	
----------------	-------------------	--------------------------	---	--

SETUP > OBJECT MANAGER Job					
<div>Details</div> <div>Fields & Relationships</div> <div>Page Layouts</div> <div>Lightning Record Pages</div> <div>Buttons, Links, and Actions</div> <div>Compact Layouts</div> <div>Field Sets</div> <div>Object Limits</div> <div>Record Types</div> <div>Related Lookup Filters</div> <div>Search Layouts</div>	<div>Fields & Relationships</div> <div>7 Items, Sorted by Field Label</div> <div>Q Quick Find</div> <div>NewDeleted FieldsField DependenciesSet History Tracking</div>				
	FIELD LABEL	FIELD NAME	DATA TYPE	CONTROLLING FIELD	INDEXED
	Created By	CreatedById	Lookup(User)		
	Description	Description__c	Text Area(255)		
	enter Location	enter_Location__c	Text(20)		
	Job Application Id	Job_Application_Id__c	Auto Number		
	Job Name	Name	Text(80)		✓
	Last Modified By	LastModifiedById	Lookup(User)		
	Recruiter Name	Recruiter_Name__c	Master-Detail(Recruiter)		✓

Job Application Tracking System

Candidate Object Fields and Relationship

Picklist Education

Candidate
New Custom Field

Help for this Page ?

Step 2. Enter the details

Step 2 of 4

Previous

Next

Cancel

Field Label

Education

Values

☐ Use global picklist value set

☒ Enter values, with each value separated by a new line

Graduation

Post-Graduation

Picklist State

Previous

Next

Cancel

Field Label

State

Values

☐ Use global picklist value set

☒ Enter values, with each value separated by a new line

Rajasthan

UP

MP

Punjab

Andhra Pradesh

Telangana

☐ Display values alphabetically, not in the order entered

☐ Use first value as default value

☒ Restrict picklist to the values defined in the value set

Picklist City

Step 2. Enter the details

Step 2 of 4

Previous

Next

Cancel

Field Label

City

Values

☐ Use global picklist value set

☒ Enter values, with each value separated by a new line

Jaipur

Jalandhar

Lucknow

Bhopal

Hyderabad

Amaravati

SETUP > OBJECT MANAGER
Candidate

Details	<div>Fields & Relationships</div> <div>11 Items. Sorted by Field Label</div> <div><div>Quick Find</div><div>New</div><div>Deleted Fields</div><div>Field Dependencies</div><div>Set History Tracking</div></div>				
Fields & Relationships	FIELD LABEL	FIELD NAME	DATA TYPE	CONTROLLING FIELD	INDEXED
Page Layouts	Address	Address__c	Text Area(255)		
Lightning Record Pages	Candidate Name	Name	Text(80)		✓
Buttons, Links, and Actions	City	City__c	Picklist		
Compact Layouts	Created By	CreatedById	Lookup(User)		
Field Sets	Education	Education__c	Picklist		
Object Limits	Email	Email__c	Email		
Record Types	Last Modified By	LastModifiedById	Lookup(User)		
Related Lookup Filters	Owner	OwnerId	Lookup(User,Group)		✓
Search Layouts	Phone	Phone__c	Phone		
List View Button Layout	Skill Set	Skill_Set__c	Text Area(255)		
Restriction Rules	State	State__c	Picklist		
Scoping Rules					
Triggers					
Flow Triggers					

Job Application Tracking System

Creating a Field Dependencies Between State and City

Include Values Exclude Values

Showing Columns: 1 - 6 (of 6) View sets of 5							
State:	Rajasthan	UP	MP	Punjab	Andhra Pradesh	Telangana	
City:	Jaipur	Jaipur	Jaipur	Jaipur	Jaipur	Jaipur	
	Jalandhar	Jalandhar	Jalandhar	Jalandhar	Jalandhar	Jalandhar	
	Lucknow	Lucknow	Lucknow	Lucknow	Lucknow	Lucknow	
	Bhopal	Bhopal	Bhopal	Bhopal	Bhopal	Bhopal	
	Hyderabad	Hyderabad	Hyderabad	Hyderabad	Hyderabad	Hyderabad	
	Amaravati	Amaravati	Amaravati	Amaravati	Amaravati	Amaravati	
Showing Columns: 1 - 6 (of 6) View sets of 5							

Job Application Object Fields and Relationship

Lookup Relationship Between Candidate and Job Application

Job Application

New Relationship

Help for this Page

Step 3. Enter the label and name for the lookup fieldStep 3 of 6

PreviousNextCancel

Field Label

Candidate name

Field Name

Candidate_name

Description

Help Text

Child Relationship Name

Job_Applications

Lookup Relationship Between Jobs and Job Application

Job Application

New Relationship

Help for this Page

Step 3. Enter the label and name for the lookup fieldStep 3 of 6

PreviousNextCancel

Field Label

(Job Name

Field Name

Job_Name

Description

Help Text

Child Relationship Name

Job Applications

SETUP > OBJECT MANAGER					
Job Application					
Details	Fields & Relationships				
	6 Items, Sorted by Field Label				
Fields & Relationships	Q Quick FindNewDeleted FieldsField DependenciesSet History Tracking				
Page Layouts	FIELD LABEL	FIELD NAME	DATA TYPE	CONTROLLING FIELD	INDEXED
Lightning Record Pages	(Job Name	Job_Name__c	Lookup(Job)		✓
Buttons, Links, and Actions	Candidate name	Candidate_name__c	Lookup(Candidate)		✓
Compact Layouts	Created By	CreatedById	Lookup(User)		
Field Sets	Job Application Number	Name	Auto Number		✓
Object Limits	Last Modified By	LastModifiedById	Lookup(User)		
Record Types	Owner	OwnerId	Lookup(User,Group)		✓
Related Lookup Filters					

Job Application Tracking System

6. Creating a Custom Profile for the following

Recruiter profile

Clone Profile

Enter the name of the new profile.

You must select an existing profile to clone from. = Required Information

Existing Profile	Standard User
User License	Salesforce
Profile Name	<input type="text" value="Recruiter"/>

Sales Manager

Clone Profile

Enter the name of the new profile.

You must select an existing profile to clone from. = Required Information

Existing Profile	Standard User
User License	Salesforce
Profile Name	<input type="text" value="Sales Manager"/>

7. Creating Roles

HR Manager

Role Edit New Role

Role Edit

Label	<input type="text" value="HR Manager"/>
Role Name	<input type="text" value="HR_Manager"/> i
This role reports to	<input type="text" value="CEO"/> i
Role Name as displayed on reports	<input type="text"/>

8. Creating user

New User

User Edit

General Information = Required Information

First Name	<input type="text" value="HR"/>	Role	<input type="text" value="HR Manager"/> i
Last Name	<input type="text" value="Manager"/>	User License	<input type="text" value="Salesforce"/>
Alias	<input type="text" value="hmana"/>	Profile	<input type="text" value="Recruiter"/> i
Email	<input type="text" value="ideepsatya222@gmail.com"/>	Active	<input checked="" type="checkbox"/>
Username	<input type="text" value="hrmanager222@gmail.com"/>	Marketing User	<input type="checkbox"/>
Nickname	<input type="text" value="User169751947123372456"/> i	Offline User	<input type="checkbox"/>
Title	<input type="text"/>	Knowledge User	<input type="checkbox"/>

New User

User Edit

General Information = Required Information

First Name	<input type="text" value="Ganesh"/>	Role	<input type="text" value="<None Specified>"/> i
Last Name	<input type="text" value="Gelli"/>	User License	<input type="text" value="Salesforce"/>
Alias	<input type="text" value="ggelli"/>	Profile	<input type="text" value="Sales Manager"/> i
Email	<input type="text" value="ideepsatya222@gmail.com"/>	Active	<input checked="" type="checkbox"/>
Username	<input type="text" value="ianeshGelli222@gmail.com"/>	Marketing User	<input type="checkbox"/>
Nickname	<input type="text" value="User169752003772830131"/> i	Offline User	<input type="checkbox"/>

Job Application Tracking System

9. Creating Sharing Setting (OWD)

Candidate Object Sharing Rule

SETUP

Sharing Settings

LabelCandidate Sharing Rule

Rule NameCandidate_Sharing_Rule

Description

Step 1: Select your rule type

Criteria

Field	Operator	Value
State	equals	Rajasthan
--None--	--None--	
--None--	--None--	
--None--	--None--	
--None--	--None--	

Add Filter Logic...

Additional Options

☒ Include records owned by users who can't have an assigned role

Share with

Role: HR Manager

Access Level

Read/Write

Created By

Chandu Pradeep, 17/10/2023, 10:57 am

Modified By

Chandu Pradeep, 17/10/2023, 10:57 am

Save

Cancel

Job Application Object Sharing Rule

Setup

Job Application Sharing Rule

Help for this Page

Use sharing rules to make automatic exceptions to your organization-wide sharing settings for defined sets of users.

Note: "Roles and subordinates" includes all users in a role, and the roles below that role.

You can use sharing rules only to grant wider access to data, not to restrict access.

LabelJob Application Sharing Rule

Rule NameJob_Application_Sharing_Rule

Description

Job Application: owned by members of

Role: HR Manager

Share with

Role: HR Manager

Access Level

Read/Write

Created By

Chandu Pradeep, 17/10/2023, 11:02 am

Modified By

Chandu Pradeep, 17/10/2023, 11:02 am

Save

Cancel

User Adoption

Create Record (Recruiter)

New Recruiter

* = Required Information

Information

* Recruiter Name

Vaddi Pradeep

Recruiter Number

* Job Title

Hr Manager

* Email


* Phone

Owner

Chandu Pradeep

Job Application Tracking System

View Record (Recruiter)

 Recruiter
Vaddi Pradeep

Related

Details

Recruiter Name	Vaddi Pradeep	Owner	Chandu Pradeep
Recruiter Number	RN-0001		
Job Title	Hr Manager		
Email			
Phone			

Delete Record (Recruiter)

Vaddi Pradeep

Delete Recruiter

Are you sure you want to delete this Recruiter?

Cancel

Delete

Create Record (Jobs)

* = Required Information

Information

* Job Name

Jr Salesforce Admin

Job Application Id


* Description

1+ Year of Experience Dealing With Flow,Object


* enter Location

Hyderabad

* Recruiter Name

 Vaddi Pradeep

View Record (Jobs)

 Job
Jr Salesforce Admin

Related

Details

Job Name	Jr Salesforce Admin
Job Application Id	J-001
Description	1+ Year of Experience Dealing With Flow,Object
enter Location	Hyderabad
Recruiter Name	Vaddi Pradeep

Job Application Tracking System

Delete Record (Jobs)

×

Delete Job

Are you sure you want to delete this Job?

Cancel

Delete

Create Record (Candidates)

New Candidate

* = Required Information

Information

* Candidate Name

Vaddi Venkata Satya Pradeep

* Address

* Email

* Phone

* Education

Post-Graduation

* Skill Set

Apex

* State

Andhra Pradesh


[View all dependencies](#)

* City


Amaravati

[View all dependencies](#)

Owner

 Chandu Pradeep

View Record (Candidates)

 Candidate

Vaddi Venkata Satya Pradeep

✓

Candidate "Vaddi Venkata Satya Pradeep" was created.

×

Related

Details

Candidate Name

Vaddi Venkata Satya Pradeep

✎

Education

Post-Graduation

✎

Skill Set

Apex

✎

State

Andhra Pradesh

✎

City

Amaravati

✎

Address

✎


Email

✎

Phone

✎

Owner

 Chandu Pradeep

✎

Job Application Tracking System

Delete Record (Candidates)

×

Delete Candidate

Are you sure you want to delete this Candidate?

Cancel

Delete

Create Record (Job Application)

New Job Application

⚙️

☰

* = Required Information

Information

Job Application Number

Owner

* Candidate name

Vaddi Venkata Satya Pradeep

* (Job Name

Jr Salesforce Admin

View Record (Job Application)

Job Application

JP-0001

Related

Details

Job Application Number

JP-0001

Candidate name

Vaddi Venkata Satya Pradeep

(Job Name

Jr Salesforce Admin

Owner

Chandu Pradeep

Delete Record (Job Application)

×

Delete Job Application

Are you sure you want to delete this Job Application?

Cancel

Delete

Page 11 of 15

Job Application Tracking System

10. Reports and DashBoard

Reports

Name: Job application with candidate name

Select a Report Type

Report Type Name	Category
Recruiters with Jobs	Standard
Job Applications	Standard
Job Applications with Candidate name	Standard
Job Applications with (Job Name	Standard

Details

Job Applications with Candidate...
Standard Report Type

Start Report

Details Fields (29)

REPORT

Job application with candidate name

Job Applications with Candidate name

Previewing a limited number of records. Run the report to see everything.

Job Application: Created Date	Job Application: Job Application Number	Candidate name: Candidate Name	Candidate name: Education	Candidate name: Skill Set
17/10/2023 (1)	JP-0001	Vaddi Venkata Satya Pradeep	Post-Graduation	Apex
Subtotal				
Total (1)				

* Report Name

Job application wtih candidate name

Report Unique Name

Job_application_wtih_candidate_name_5nq

Report Description

Folder

Public Reports

Select Folder

Name: Job Application with Candidate and Jobs Object

Create Report

Select a Report Type

Recently Used Report Types

Report Type Name	Category
Job Applications with (Job Name	Standard

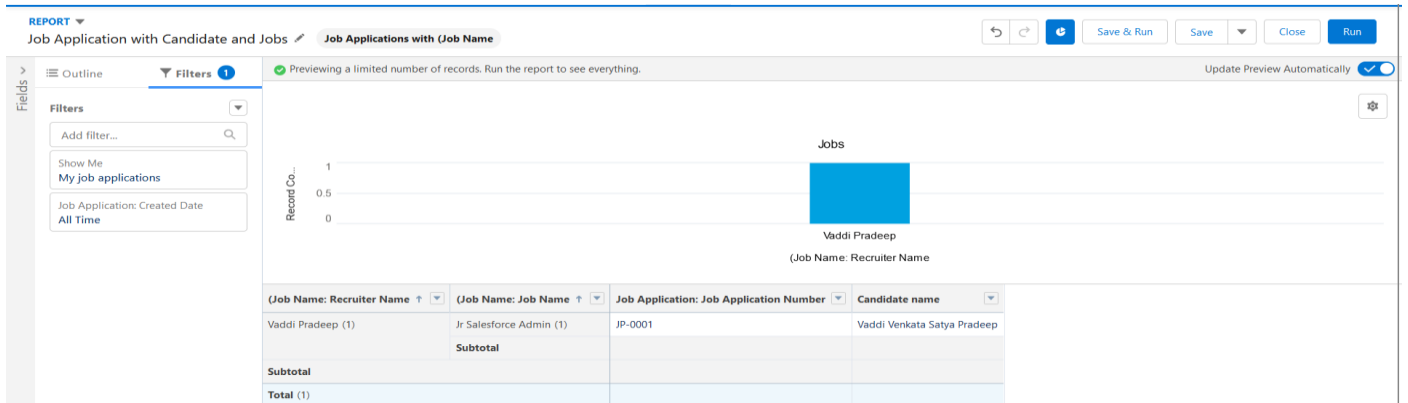
Details

Job Applications with (Job Name
Standard Report Type

Start Report

Details Fields (24)

Job Application Tracking System



Save Report

* Report Name
Job Application with Candidate and Jobs

Report Unique Name
Job_Application_with_Candidate_and_Jobs_LqH

Report Description

Folder
Public Reports

Select Folder

Cancel Save

Dashboards

Name: Job application with candidate name

New Dashboard

* Name
Job application wtih candidate name

Description

Folder
Public

Select Folder

Cancel Create

Job Application Tracking System

Select Report

Reports and Folders

Job Application with Candidate and Jobs

Chandu Pradeep · 17-Oct-2023, 11:55 am · Public Reports

Job application with candidate name

Chandu Pradeep · 17-Oct-2023, 11:53 am · Public Reports

New Properties with Enquiry Report

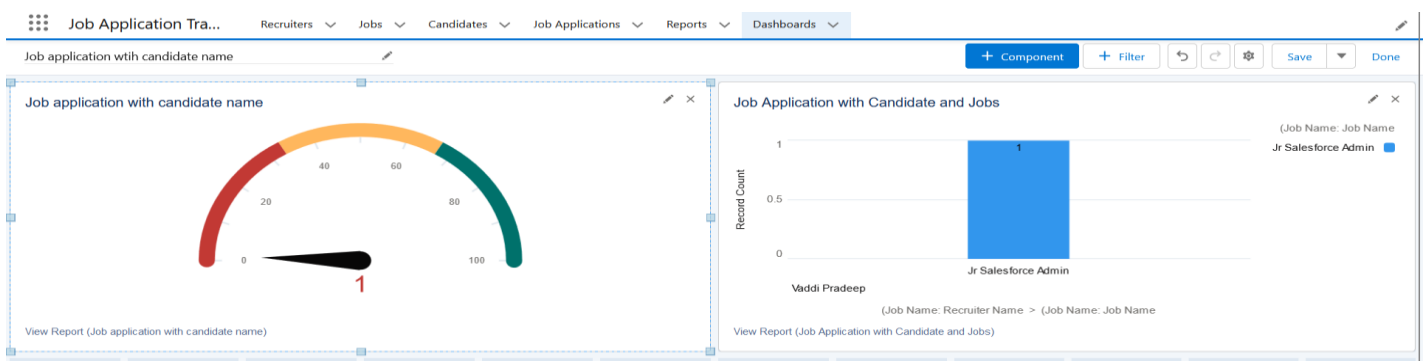
Chandu Pradeep · 14-Oct-2023, 7:08 pm · Public Reports

Sample Flow Report: Screen Flows

Automated Process · 13-Oct-2023, 4:56 pm · Public Reports

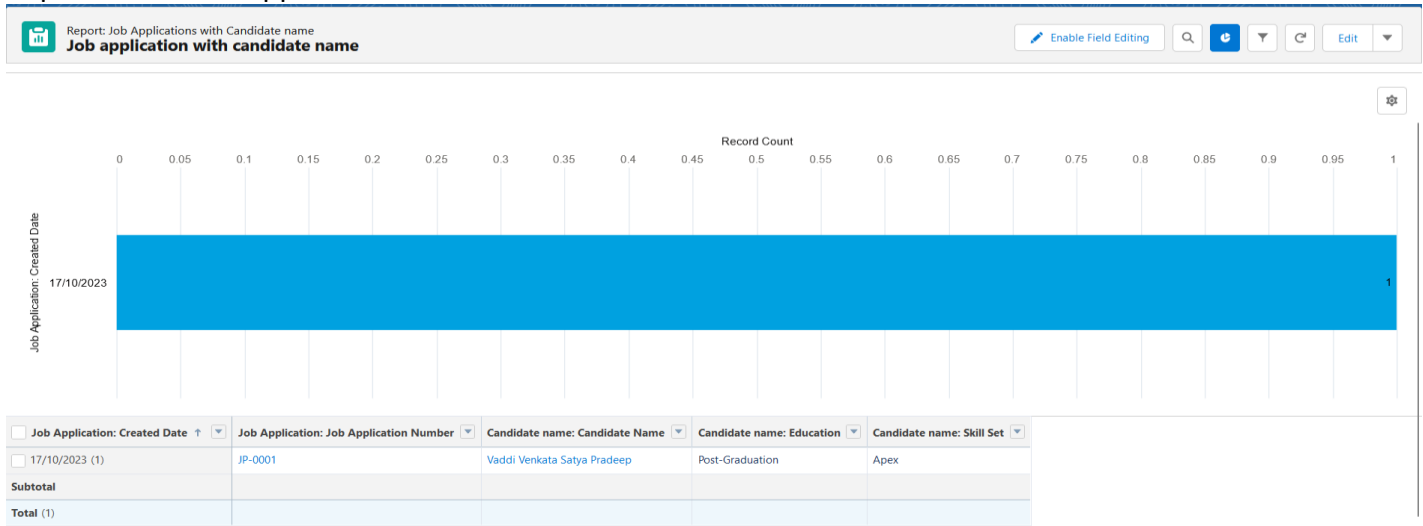
Total Number of Loan Passe

Cancel Select



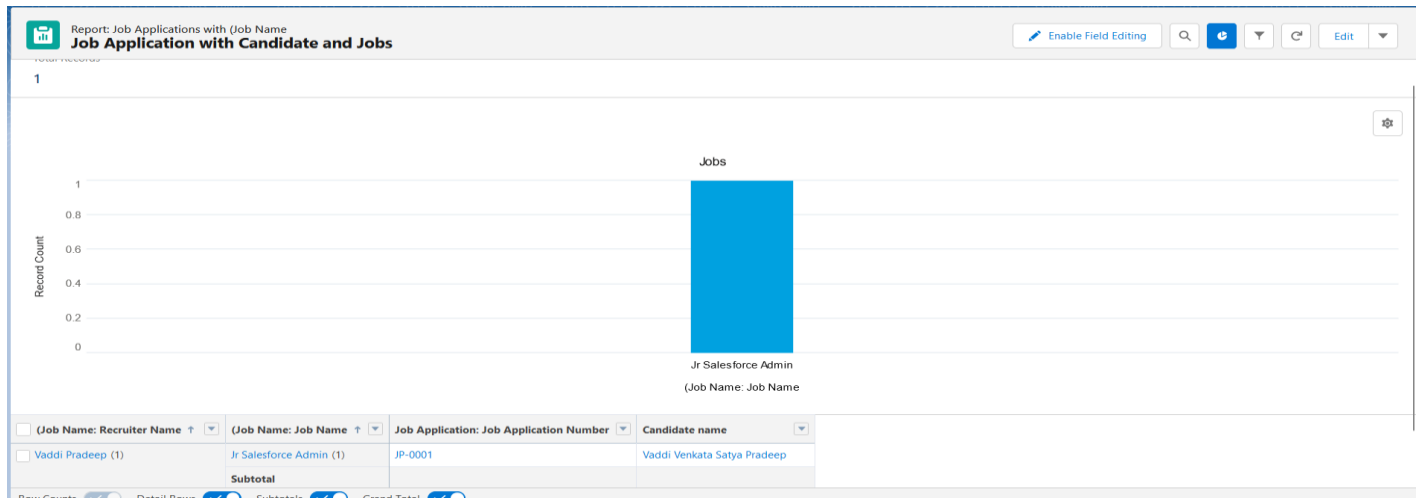
View Reports and Dashboards

Report Name: Job application with candidate name



Job Application Tracking System

Report Name: Job Application with Candidate and Jobs Object



Dashboard Name: Job application with candidate name

