



















call -s cat -g "dummy" -di!

call cat d -pf





You can provide options to show only certain call components and filter out others

call cat d

Just *call TARGET*, and your favourite call components for that TARGET will come top

	Dummy Cat		
	Skype call to Skype username: echo123 (online)		↩
	Dummy Cat		⌘2
	Skype call to phone number: +61 412 345 670		
	Dummy Cat		⌘3
	FaceTime call to phone number: +61 412 345 670 (nominated)		
	Dummy Cat		⌘4
	Bluetooth phone call to phone number: +61 412 345 670 via Phone Amego		
	Dummy Cat		⌘5
	SIP call to phone number: +61 412 345 670		
	Dummy Cat		⌘6
	PushDialer call to phone number: +61 412 345 670		
	Dummy Cat		⌘7
	Google Voice call to phone number: +61 412 345 670 via GrowlVoice		
	大米卡特		⌘8
	Skype call to phone number: 0412345671		
	大米卡特		⌘9
	FaceTime call to phone number: 0412345671		






call -

-  List of Uni Call Options
v5.0: use any combination of -sfpidga
-  Uni Call Option -l
Prohibit contact thumbnails caching
-  Uni Call Option -a (default)
Lay out all possible call options for you
-  Uni Call Option -s
Make a Skype

call -

-  Uni Call
Make a Face
-  Uni Call
Make a blue
-  Uni Call
Make a SIP c
-  Uni Call
Make a Push
-  Uni Call
Make a Goog


call -

-  Uni Call Option -enable
Use "call --enable COMPONENT_CODES yes" to enable call components
-  Uni Call Option -disable
Use "call --disable COMPONENT_CODES yes" to disable call components
-  Uni Call
Use "call --up
-  Uni Call
Use "call --b
-  Uni Call
Use "call --d

You can completely disable unused call components

callp -map

For Phone Amego Call, You can even choose which bluetooth device to use if you have multiple devices connected to your Mac

	Phone Amego Call Option -map		
	ip to Laurel-IPH		⌘2
	sg to Laurel-SG		⌘3