

- The header of the Books [Section 1]

CODE

```
<div class="page-header col-lg-12 col-md-12 col-sm-12 col-xs-12" id="books">  
  <h2 class="text-capitalize ">Books</h2>  
</div>
```

OUTPUT

Books

---

- Books section [Section 2]

Output of Book section-

Bill Gates

*“ Reading is still the main way that I both learn new things and test my understanding. ”*

HTML CODE

```

<div class="col-lg-12 col-md-12 col-sm-12 col-xs-12">

  <h3>Bill Gates</h3>
  <h4>
    <mark class="header_entrepreneur">
      <i>
        <sup><i class="fa fa-quote-left"></i></sup>
        Reading is still the main way that I both learn new things and test my understanding.
        <sup><i class="fa fa-quote-right"></i></sup>
      </i>
    </mark>
  </h4>
</div>

```

## CSS CODE

```

.header_entrepreneur
{
  line-height: 2;
}

```

- The header of list book section **[Section 3]**

CODE

```

<div class="page-header col-lg-12 col-md-12 col-sm-12 col-xs-12">
  <h2 class="text-capitalize ">List of Books</h2>
</div>

```

OUTPUT

List Of Books

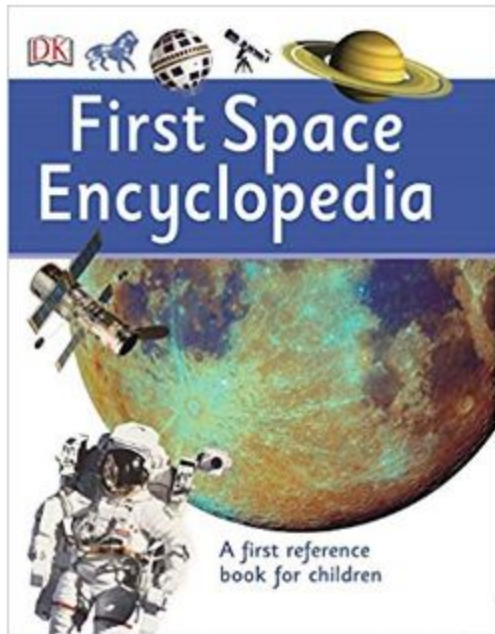
---

- First Of Books **[Section 4]**


## Output in laptop



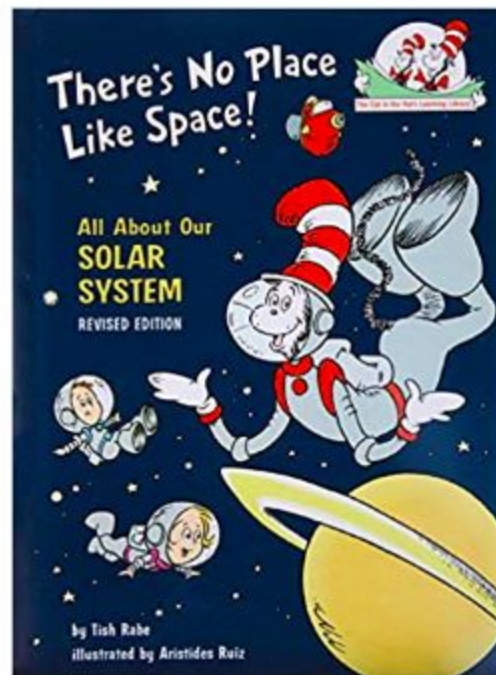
## Output on mobile



First Space Encyclopaedia

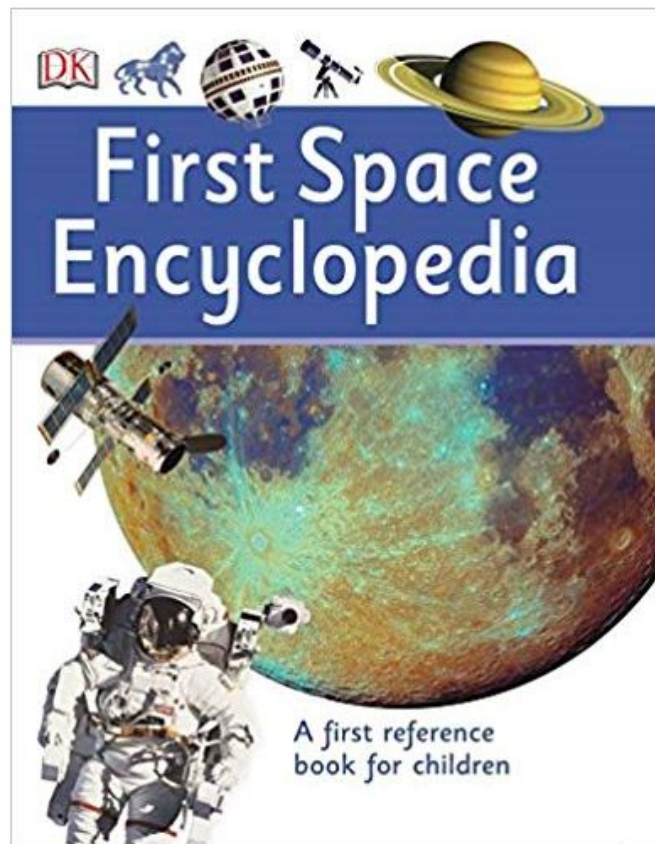


Man on the Moon (Picture Puffins)



Popup output on the laptop

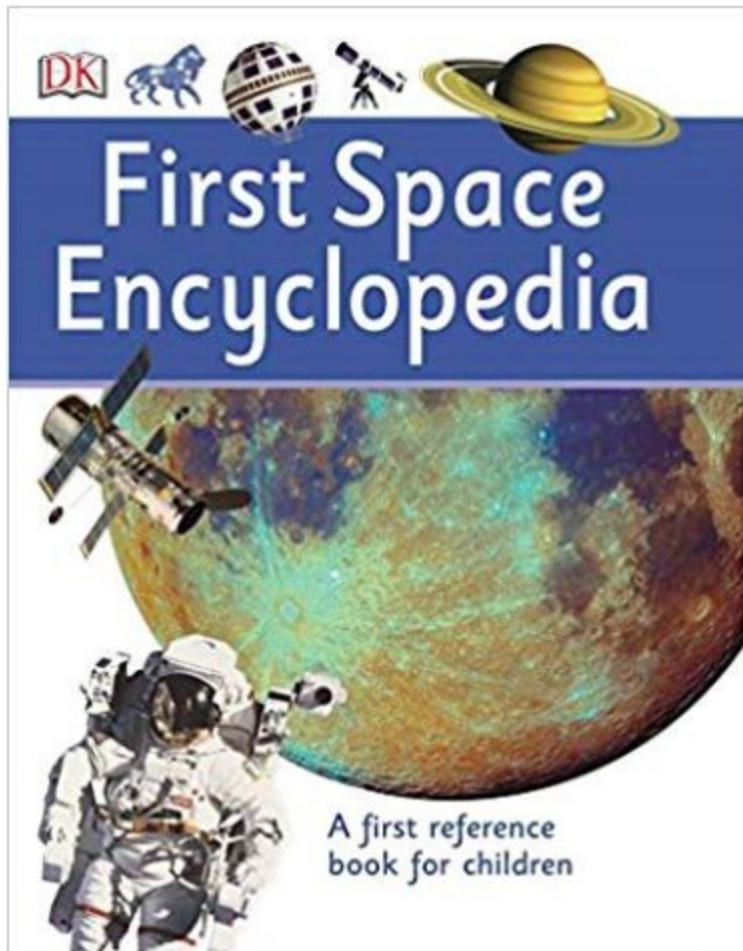




Zoom off into the galaxy and investigate all the planets, from Earth to Mars with First Space Encyclopaedia. Packed full of stunning photography, quizzes and amazing facts, children will become space experts in no time. Covering everything from observatories and rockets, to the solar system and the death of stars, children will discover all about space and space travel.

[BEST BUY LINK](#)

The output of popup on mobile



Zoom off into the galaxy and investigate all the planets, from Earth to Mars with First Space Encyclopaedia. Packed full of stunning photography, quizzes and amazing facts, children will become space experts in no time. Covering everything from observatories and rockets, to the solar system and the death of stars, children will discover all

**HTML Code for listing first book**

```

<div class="col-lg-3 col-md-3 col-sm-3 col-xs-6 book" data-toggle="modal" data-
target="#First_Space_Encyclopaedia">
  
  <hr>
  <p class="text-primary">First Space Encyclopaedia</p>
</div>

```

## HTML code for first book popup

```

<!-- Modal -->
<div class="modal fade" id="First_Space_Encyclopaedia">
  <div class="modal-dialog">
    <!-- Modal content-->
    <div class="modal-content">
      <div class="modal-header">
        <button type="button" class="close" data-dismiss="modal">&times;</button>
        <h4 class="modal-title">First Space Encyclopaedia</h4>
      </div>

      <div class="modal-body">
        
        <p class="p_modal">Zoom off into the galaxy and investigate all the planets, from
        Earth to Mars with First Space Encyclopaedia. Packed full of stunning photography,
        quizzes and amazing facts, children will become space experts in no time. Covering
        everything from observatories and rockets, to the solar system and the death of
        stars, children will discover all about space and space travel.<br>
        <a href="https://www.amazon.in/First-Space-Encyclopaedia-
        DK/dp/0241293421/ref=sr_1_6?
        crid=176WU3JFDK2JP&keywords=books+on+space+for+kids&qid=1575444723&srefix=books+o
        n%2Caps%2C285&sr=8-6"><b>BEST BUY LINK</b></a>
        </p>
      </div>
    </div>
  </div>
</div>

```

## CSS code for a list of books

```

.book
{
  cursor: pointer;
}

.book hr
{
  margin-bottom: 10px;
}

.modal-content
{
  margin-top: 100px;
}

.img_modal
{
  display: inline-block;
}

.p_modal
{
  margin-top: 10px;
}


.modal-body
{
  text-align: center
}



```

## BOOTSTRAP CLASSES USED IN THE CLASS -

Sr.No	Bootstrap Class	Definition(use)
1	page-header	It adds padding, margin and border.
2	text-capitalize	It capitalize the first letter of every word
3	data-toggle="modal"	



4	<b>data-target="#First_Space_Encyclopaedia"</b>	
5	<b>text-primary</b>	It give a light blue color to the text
6	<b>modal</b>	This class does all the alignment of the popup
7	<b>fade</b>	Fade in effect when opening popup and closing popup.
8	<b>modal-dialog</b>	This class adds padding to the popup box
<pre>&lt;div class="modal fade" id="First_Space_Encyclopaedia"&gt;   &lt;div class="modal-dialog"&gt;</pre>		
9	<b>modal-content</b>	This class adds background-color and border-radius
10	<b>modal-header</b>	This class adds padding and border-bottom to the heading
<pre>&lt;div class="modal-content" &gt;   &lt;div class="modal-header"&gt;</pre>		
11	<b>close</b>	It add closing effect to the popup box and adds style to the close button - 
12	<b>data-dismiss="modal"</b>	which close the popup when clicked on the button
<pre>&lt;button type="button" class="close" data-dismiss="modal"&gt;&amp;times;&lt;/button&gt;</pre>		
13	<b>modal-title</b>	it removes the additional margin
<pre>&lt;h4 class="modal-title"&gt;First Space Encyclopaedia&lt;/h4&gt;</pre>		
14	<b>modal-body</b>	This class adds padding of 15px to the body of the popup
15	<b>img-responsive</b>	This class will automatically resizes

		the image as per the screen so no matter what the screen size is, it will fit inside that screen and won't go out of the screen
16	fa fa-quote-left	It add this icon - 
17	fa fa-quote-right	It add this icon - 
<pre>&lt;sup&gt;&lt;i class="fa fa-quote-left"&gt;&lt;/i&gt;&lt;/sup&gt; &lt;sup&gt;&lt;i class="fa fa-quote-right"&gt;&lt;/i&gt;&lt;/sup&gt;</pre>		

## Screen bootstrap classes

Sr.No	Bootstrap classes	Definition(uses)
13	col-lg-	means till 1200px the width of the screen
14	col-md-	means from 1200px till 992px the width of the screen
15	col-sm-	means form 992px till 768px the width of the screen
16	col-xs-	means from 768px till 0px the width of the screen

	Extra small <768px	Small ≥768px	Medium ≥992px	Large ≥1200px
Class prefix	.col-xs-	.col-sm-	.col-md-	.col-lg-

