

HR ANALYTICS DASHBOARD

Human R...

Life Scien...

Marketing

Medical

Other

Technical ...

Over all Employees

961

Attrition

828

Attririon Rate

0.86

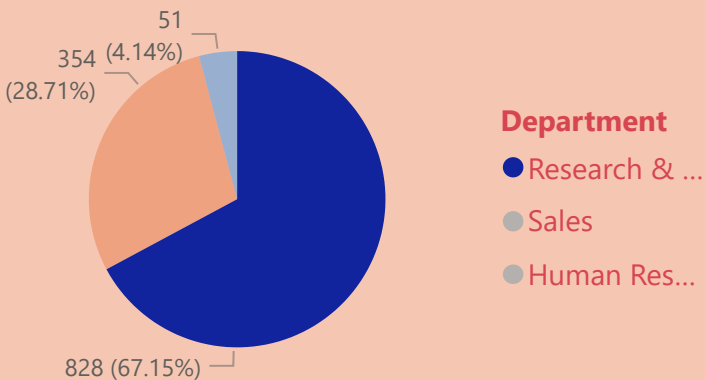
Active Employees

133

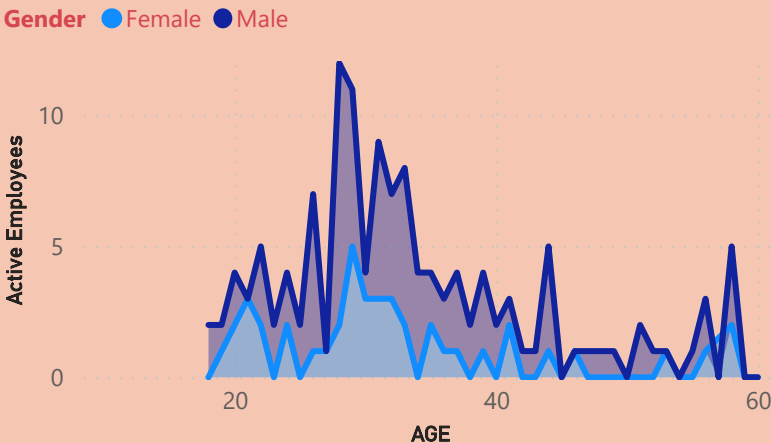
Average Age

37

Department wise Attritions



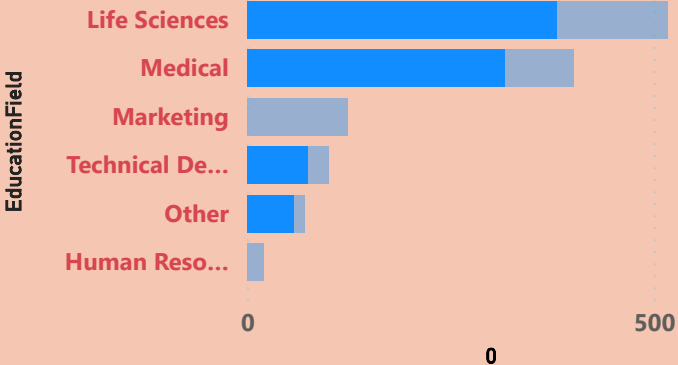
Age wise Active Employees



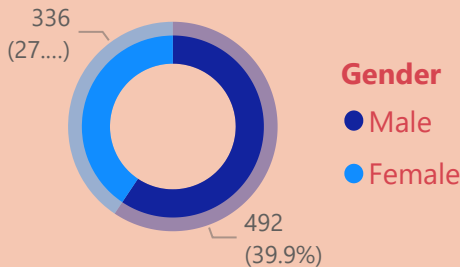
Job Satisfaction Rating

JobRole	1	2	3	4	Total
Healthcare Representative	26	19	43	43	131
Laboratory Technician	56	48	75	80	259
Manager	15	6	16	17	54
Manufacturing Director	26	32	49	38	145
Research Director	15	16	27	22	80
Research Scientist	54	53	90	95	292
Total	192	174	300	295	961

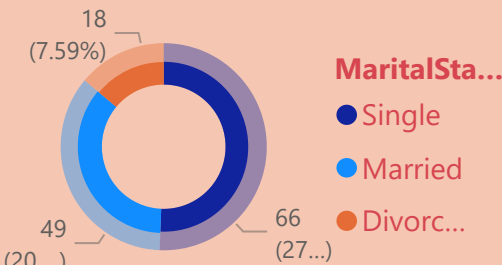
Education Field wise Attritions



Gender wise Attritions



Marital Status wise Attritions



Gender wise Monthly income

