

Global Electronic Retailer Dashboard

Month
Feb

Year
2016

Total Revenue

\$55.8M



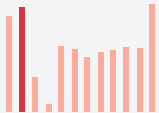
Total Profit

\$48.4M



Total Orders

26K



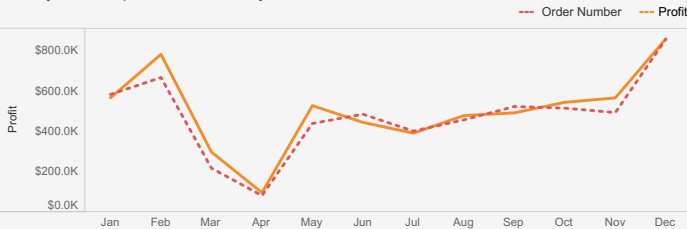
Total Customers

12K




Sales and Profit Overtime

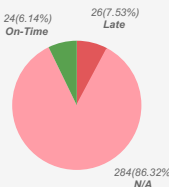
Monthly sales and profit trends over the year.



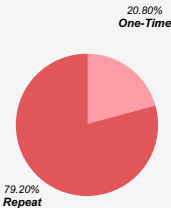
Top Products by Revenue



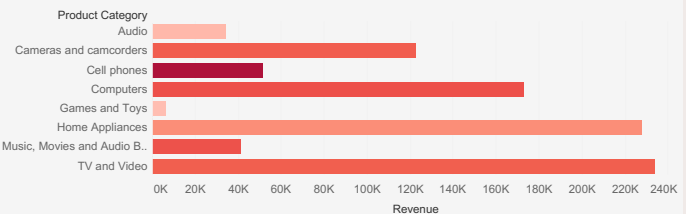
Delivery Performance



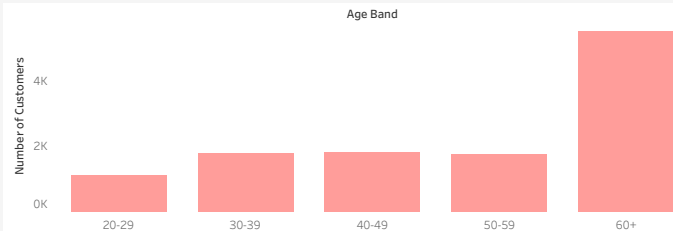
Customer Loyalty



Revenue and Profit by Category



Customer Age Distribution



Revenue by Store Country

