



Hospital Records Dashboard

Admission and Duration



Cost and Insurance



Last Updated:

05/02/2022

Admissions and Stay Duration of: **January**

Patient Admission

Total Admission

4

R3M Average: 3.3 (+3.3 ▲)

R6M Average: 4.3 (+3.7 ▲)

R12M Average: 4.1 (-0.5 ▼)

Re-Admissions (30 days)

1

R3M Average: 0.7 (+0.7 ▲)

R6M Average: 1.3 (+1.2 ▲)

R12M Average: 1.2 (-0.1 ▼)

Average Stay Duration

Avg Stay Duration - Inpatient

24 Hours

R3M Average: 24.1 (-0.1 ▼)

R6M Average: 25.0 (-9.5 ▼)

R12M Average: 29.5 (-45.9 ▼)

Avg Stay Duration - Outpatient

44 Minutes

R3M Average: 44.6 (+3.0 ▲)

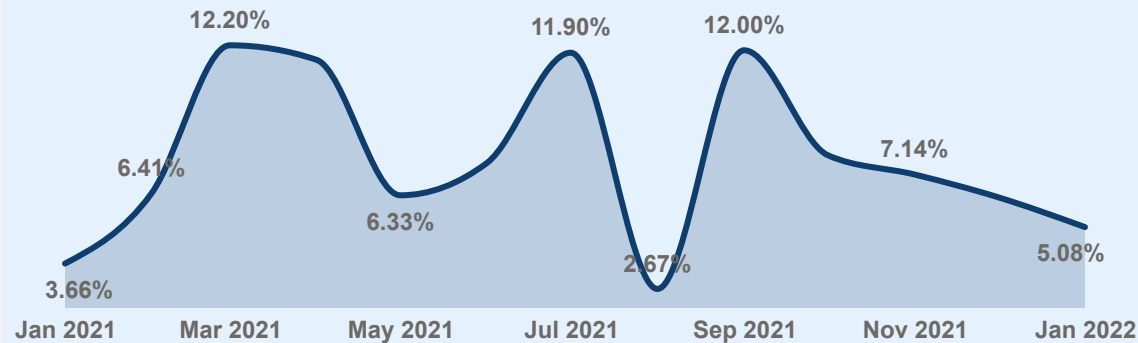
R6M Average: 43.1 (+11.0 ▲)

R12M Average: 36.6 (-14.7 ▼)

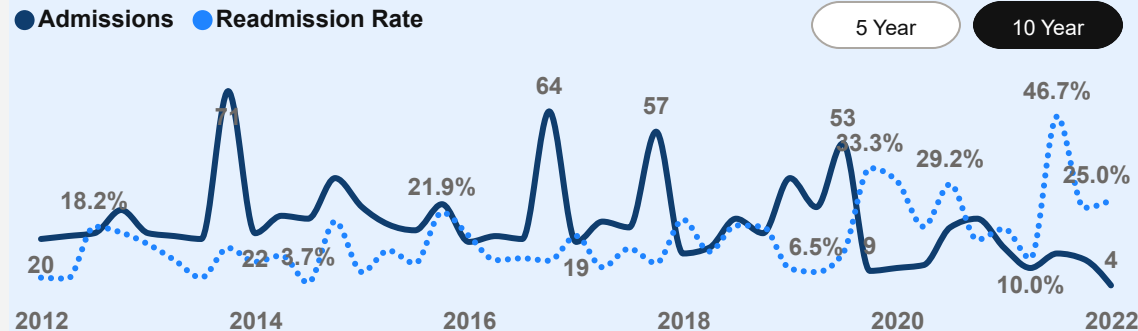
Last Month

Current Month

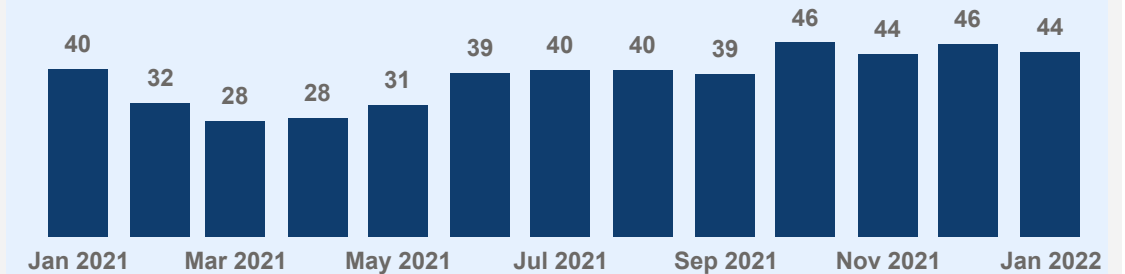
Readmit Rate (30 days) - 12 Month Trend



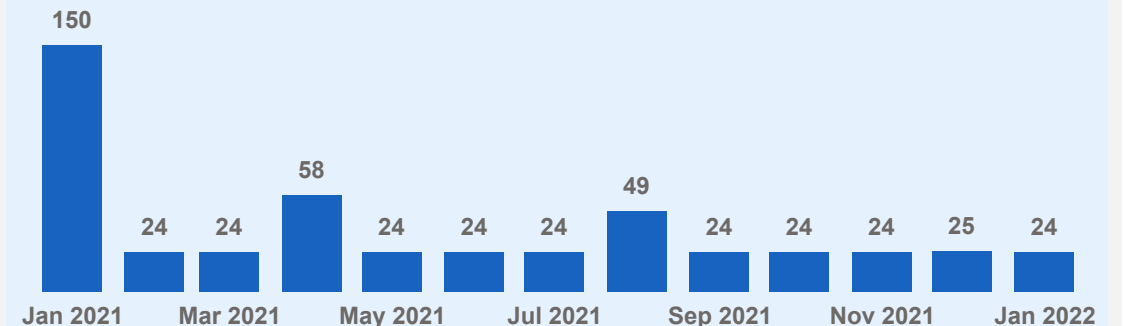
Patient Admission - Long Term Trend



Outpatient Avg Stay Duration (Minutes) - 12 Month Trend



Inpatient Avg Stay Duration (Hours) - 12 Month Trend





Hospital
Records
Dashboard

Admission and
Duration



Cost and
Insurance



Last Updated:

05/02/2022

Cost and Insurance Coverage of: **January**

Average Cost Per Visit

With Insurance

\$2,518

R3M Average: \$2,244 (-\$76 ▼)

R6M Average: \$2,281 (+\$914 ▲)

R12M Average: \$1,750.1 (-\$1,259 ▼)

Without Insurance

\$4,109

R3M Average: \$4,573 (+\$115 ▲)

R6M Average: \$4,515 (+\$1,666 ▲)

R12M Average: \$3,504 (-\$1,660 ▼)

Average Cost Per Visit - 12 Months Trend

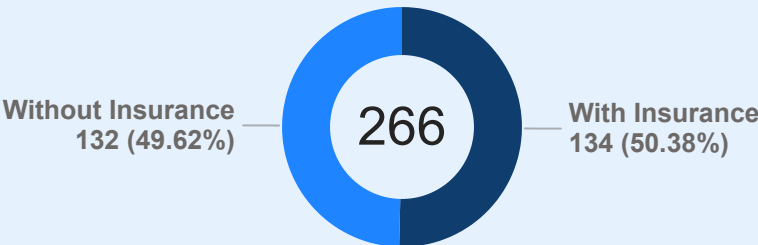
Avg Cost Per Visit (With Insurance) - 12 Months Trend



Avg Cost Per Visit (Without Insurance) - 12 Months Trend

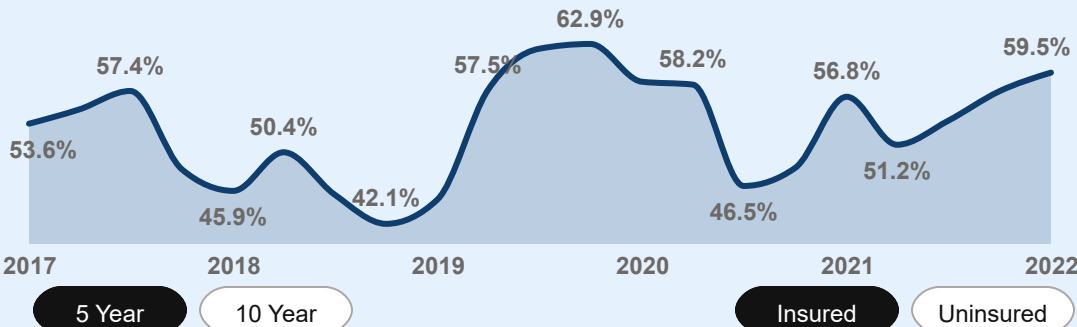


Total Hospital Procedures



Insurance and Cost - Long term Trends

Insurance Coverage - Long Term Trend



Cost Per Visit - Long Term Trend

