

Tableau - Book1 - Tableau license expires in 6 days

File Data Server Window Help

Connections

- Global Superstore Orders 2016 (Microsoft Excel)
- Global Superstore Returns 2016 (Text File)

Files

- Global Superstore Returns 2016.csv

Orders+ (Multiple Connections)

Orders is made of 2 tables.

Orders

Global Superstore Returns 2016...

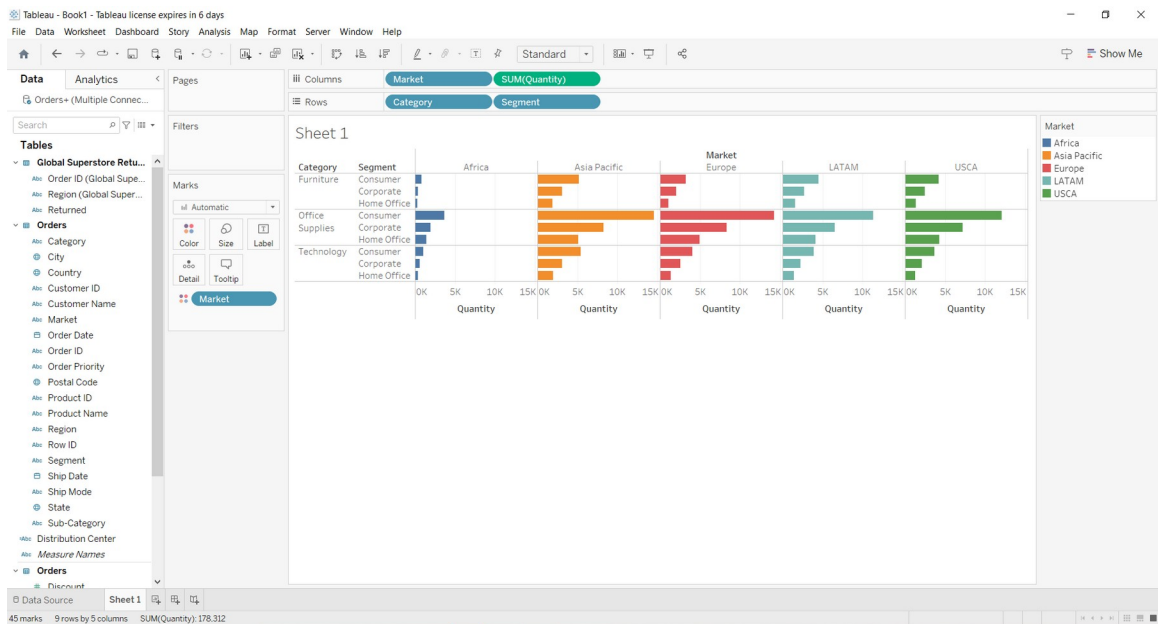
Orders

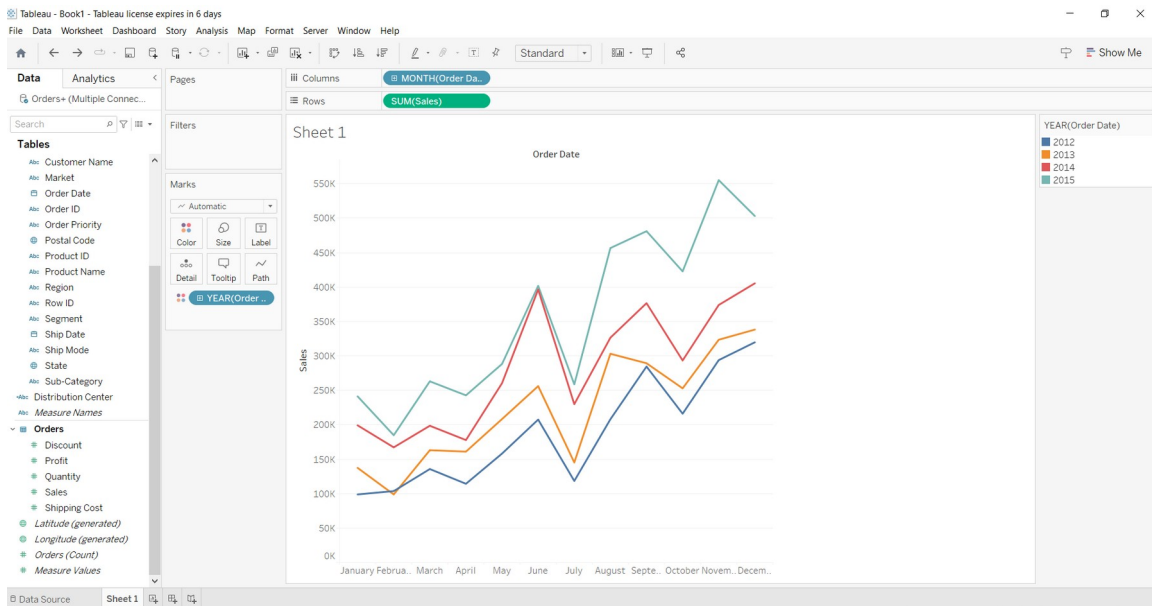
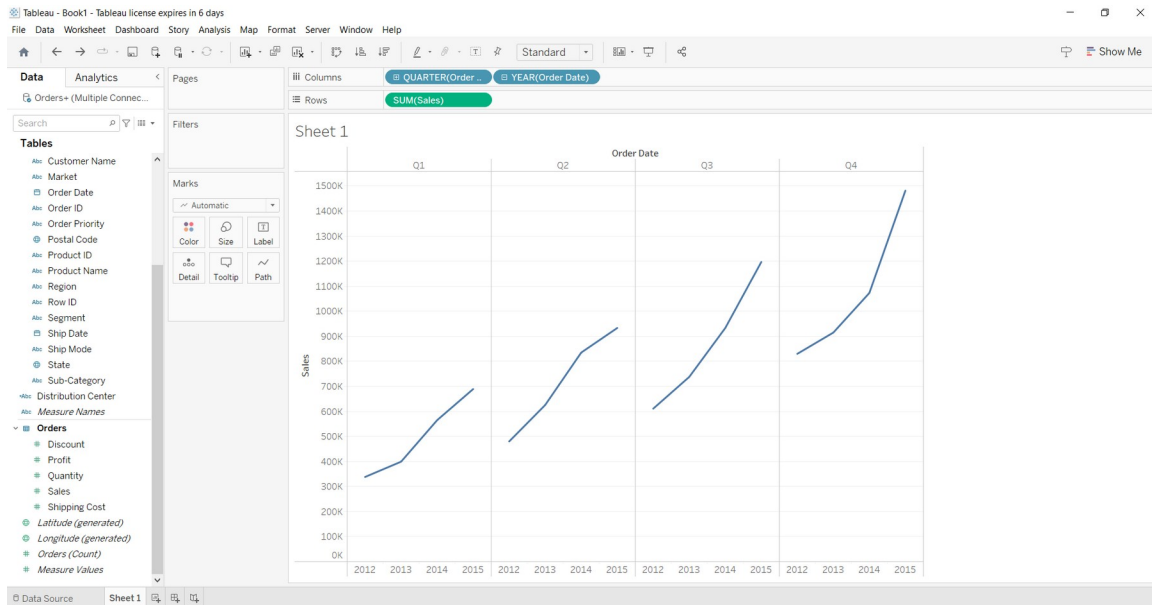
27 fields 51290 rows

100 rows

Name	Orders
Fields	
Type	Field Name
#	Row ID
Abc	Order ID
Order Date	Order Date

Row ID	Order ID	Order Date	Ship Date	Ship Mode	Customer ID	Customer Name
40098	CA-2014-AB10015140-41954	11/11/2014	11/13/2014	First Class	AB-100151402	Aaron Berg
26341	IN-2014-JR162107-41675	2/5/2014	2/7/2014	Second Class	JR-162107	Justin Ritte
25330	IN-2014-CR127307-41929	10/17/2014	10/18/2014	First Class	CR-127307	Craig Reiter
13524	ES-2014-KM1637548-41667	1/28/2014	1/30/2014	First Class	KM-1637548	Katherine M
47221	SG-2014-RH9495111-41948	11/5/2014	11/6/2014	Same Day	RH-9495111	Rick Hanse
22732	IN-2014-JM156557-41818	6/28/2014	7/1/2014	Second Class	JM-156557	Jim Mitchu





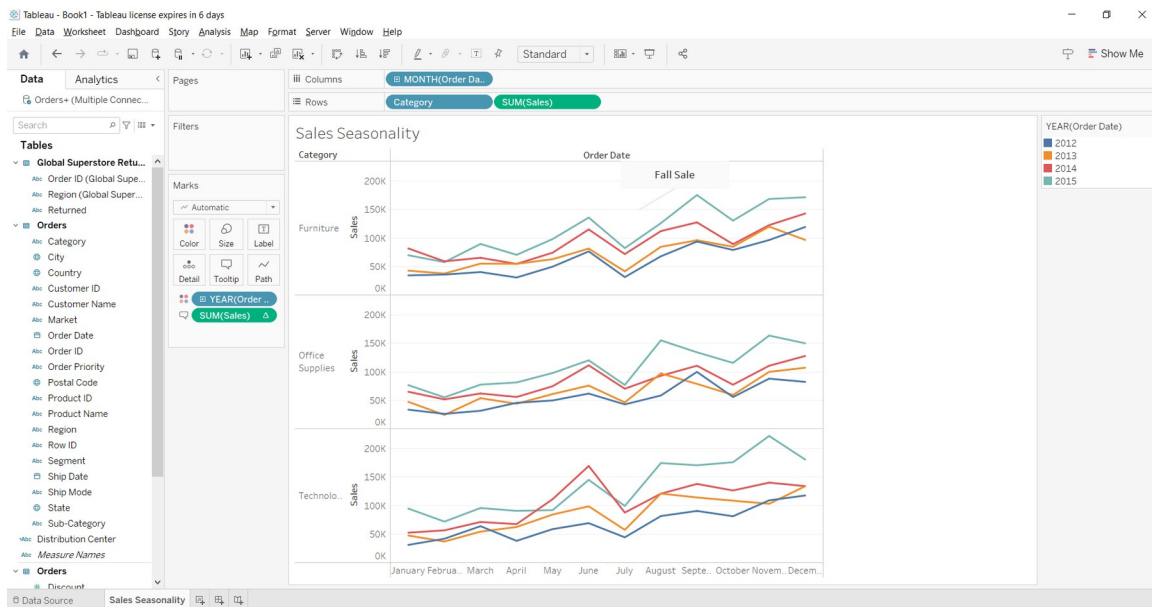


Tableau - Book1 - Tableau license expires in 6 days

File Data Worksheet Dashboard Story Analysis Map Format Server Window Help

Search Orders+ (Multiple Connec...

Tables

- Global Superstore Retu...
- Order ID (Global Super...
- Region (Global Super...
- Returned
- Orders
 - Category
 - City
 - Country
 - Customer ID
 - Customer Name
 - Market
 - Order Date
 - Order ID
 - Order Priority
 - Postal Code
 - Product ID
 - Product Name
 - Region
 - Row ID
 - Segment
 - Ship Date
 - Ship Mode
 - State
 - Sub-Category

Columns: MONTH(Order Date), YEAR(Order Date), Measure Names

Rows: Category

Measures: SUM(Sales)

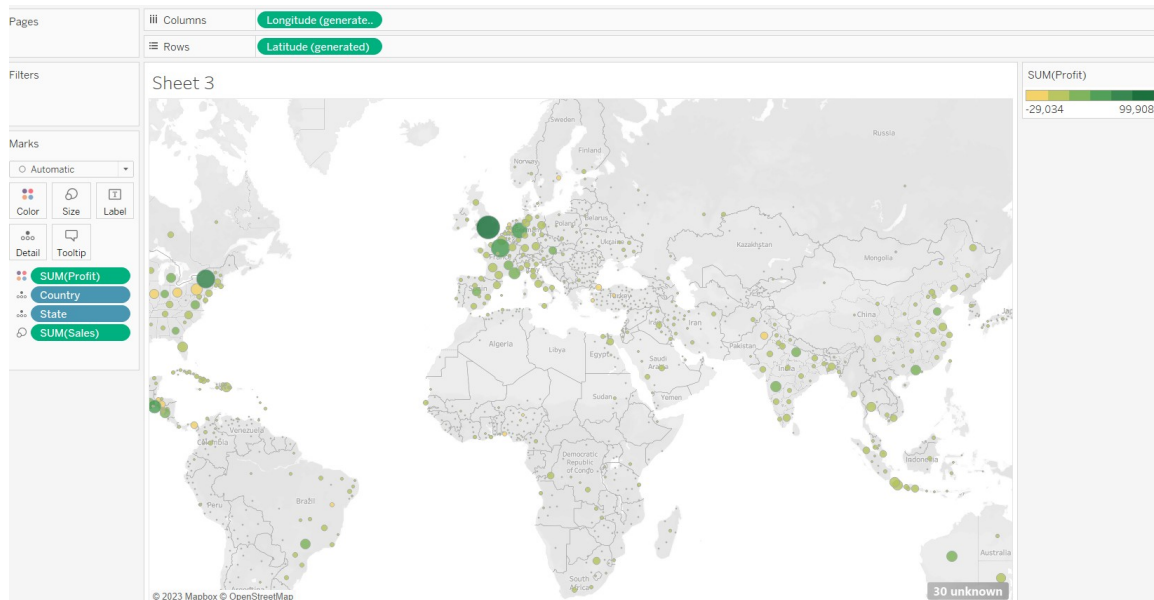
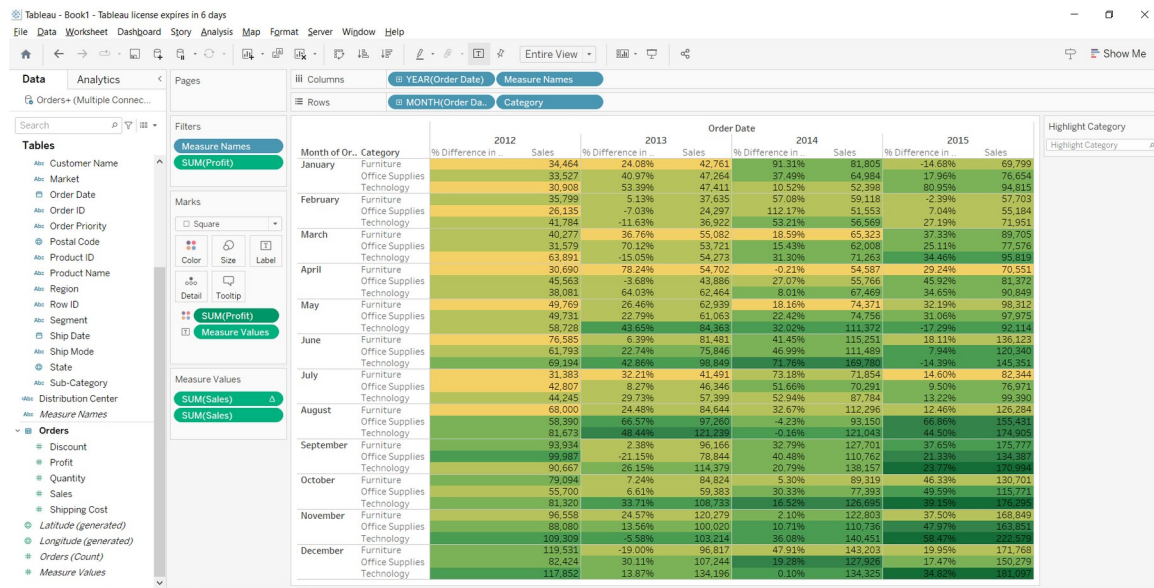
Filters: Measure Names

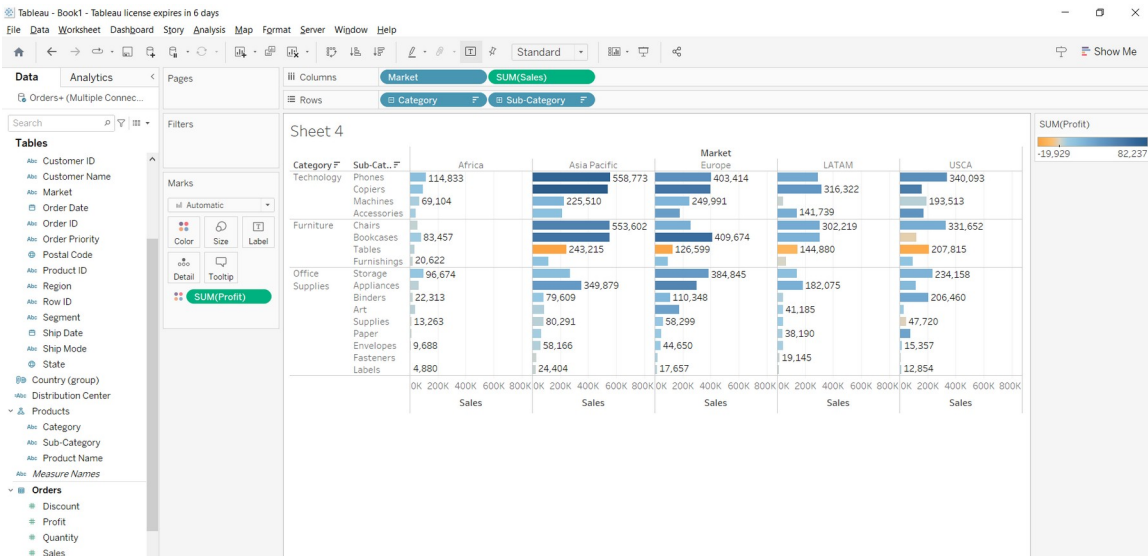
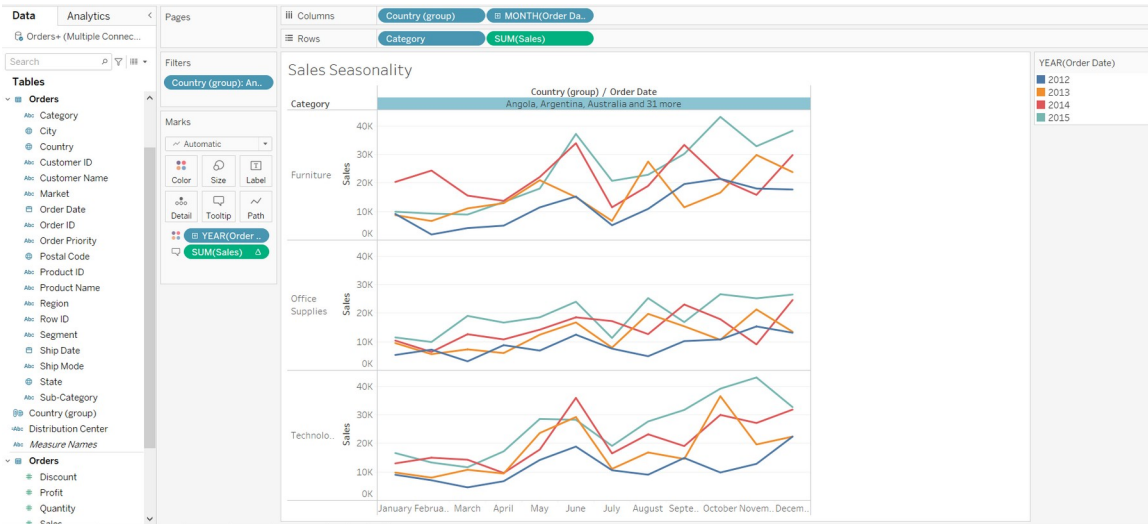
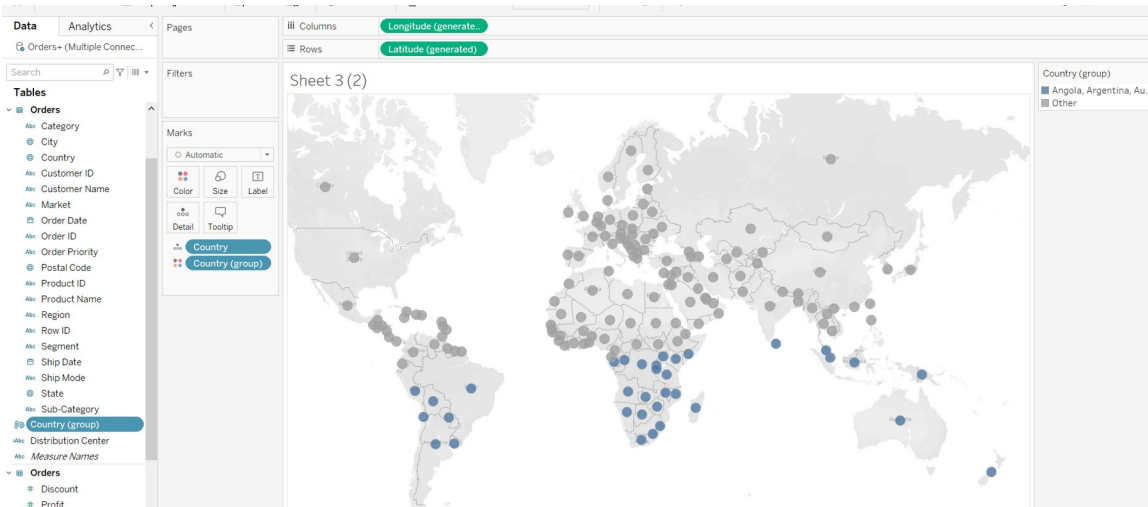
Marks: Color, Size, Text

Measure Values

Sales Seasonality (2)

Category	Year of O...	January	February	March	April	May	June	July	August	Septemb...	October	November	December
Furniture	2012	% Difference in Sale...	34.454	35.799	40.277	30.690	49.769	76.585	31.383	68.000	92.934	79.094	96.558
		Sales	24.08%	5.13%	36.76%	78.24%	26.46%	6.39%	32.21%	24.48%	2.38%	7.24%	24.57%
	2013	% Difference in Sale...	42.761	37.635	55.082	54.702	62.939	81.481	41.491	84.644	96.166	84.824	120.279
		Sales	91.31%	57.08%	18.59%	-0.21%	18.16%	41.45%	73.18%	32.67%	32.79%	5.30%	2.10%
	2014	% Difference in Sale...	81.805	59.118	65.323	54.587	74.371	115.251	71.854	112.296	127.701	89.319	122.803
		Sales	-14.68%	-2.39%	37.33%	29.24%	32.19%	18.11%	14.60%	12.46%	37.65%	46.33%	37.50%
Office Supplies	2012	% Difference in Sale...	69.799	57.703	69.705	70.551	98.312	136.123	82.344	126.284	175.777	130.701	168.849
		Sales	33.527	26.135	31.579	45.563	49.731	61.793	42.807	58.390	99.987	55.700	88.080
	2013	% Difference in Sale...	40.97%	-7.03%	70.12%	-3.68%	22.79%	22.74%	8.27%	66.57%	-21.15%	6.61%	13.56%
		Sales	47.264	24.297	53.721	43.886	61.063	75.846	46.346	97.250	78.844	59.383	100.020
	2014	% Difference in Sale...	37.49%	112.17%	15.43%	27.07%	22.42%	46.99%	51.66%	-4.23%	40.48%	30.33%	10.71%
		Sales	64.984	51.553	62.008	55.766	74.756	111.489	70.291	93.150	110.762	77.393	110.736
Technology	2012	% Difference in Sale...	17.96%	7.04%	25.11%	45.92%	31.06%	7.94%	9.50%	66.86%	21.33%	49.59%	47.97%
		Sales	76.654	55.184	77.576	81.372	97.975	120.340	76.971	155.431	134.387	115.771	163.851
	2013	% Difference in Sale...	30.908	41.784	63.891	38.081	58.728	69.194	44.245	81.673	90.667	81.320	109.309
		Sales	53.39%	-11.63%	-15.05%	64.03%	43.65%	42.86%	29.73%	48.44%	26.15%	33.71%	-5.58%
	2014	% Difference in Sale...	47.411	36.922	54.273	62.464	84.363	98.849	57.399	121.239	114.379	108.733	103.214
		Sales	10.52%	53.21%	31.30%	8.01%	32.02%	71.76%	52.94%	-0.16%	20.79%	16.52%	36.08%





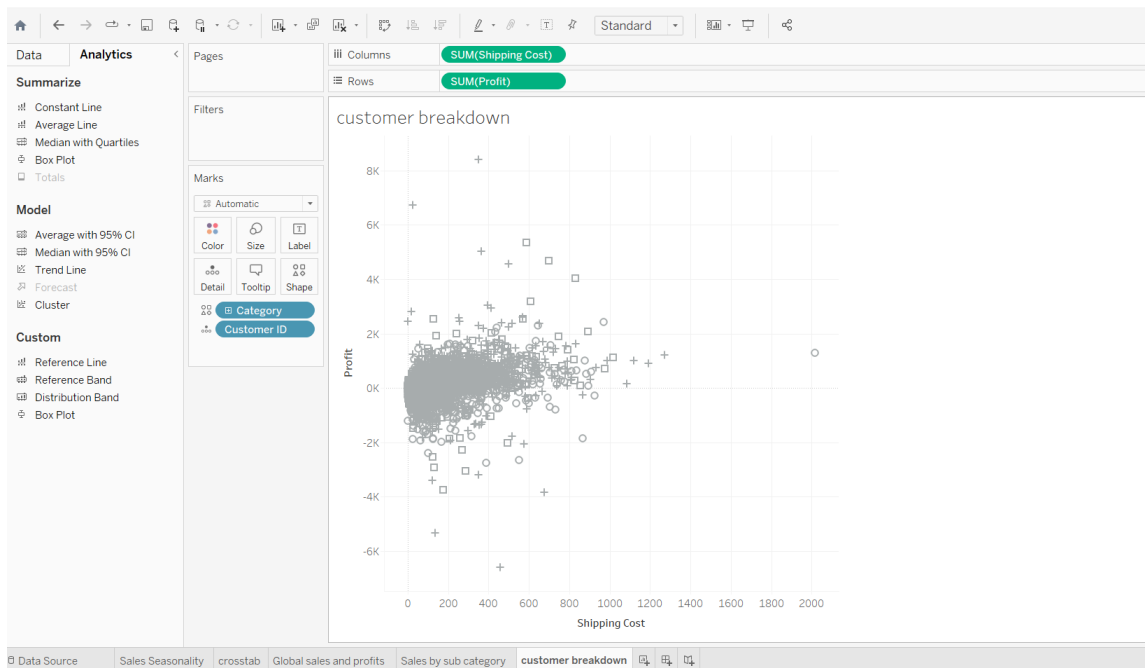


Tableau - Book1 - Tableau license expires in 6 days

File Data Worksheet Dashboard Story Server Window Help

