

# Walmart

Monthly Sales

Visual Map

Month

All

Payment Method

All

Year

☐ 2019

☐ 2020

☐ 2021

☐ 2022

☐ 2023



Clear all slicers

100

No of Branches



1,209.73K

Total Sales



121.35

Average Sales

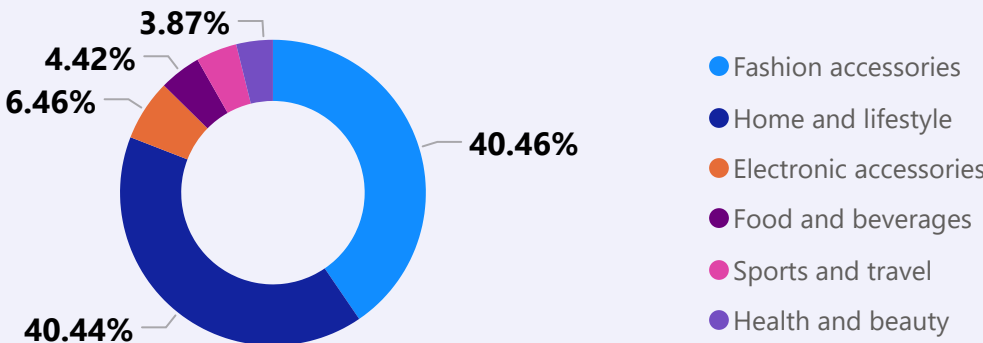


6

Average Rating



## Category



## City

Weslaco

46.35K

Waxahachie

40.70K

Plano

25.69K

San Antonio

24.95K

Port Arthur

24.52K

## Branch

WALM009

25.69K

WALM074

25.56K

WALM003

24.95K

WALM058

24.52K

WALM030

24.46K

WALM069

24.08K

WALM029

23.33K

WALM084

23.1K

WALM075

22.12K

WALM089

21.27K

0 10,000 20,000 30,000



Year




2019	2022
2020	2023
2021	

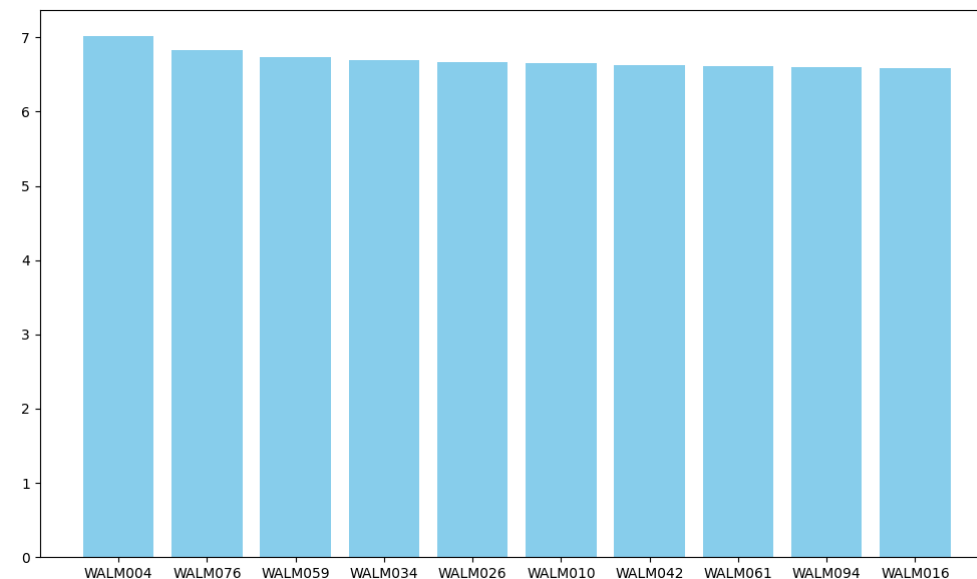
Sum of Transaction\_amt  
and Sum of Profit\_amt by  
Transaction\_amt

993.00✓

Goal: 476.64 (+108.33%)



Rating per Branch



Sales Per Month


300K

200K

100K

0K

January February March April May June July August September October November December



9653

Sum of Quantity of fashi...

Sales by Payment Method

500K

400K

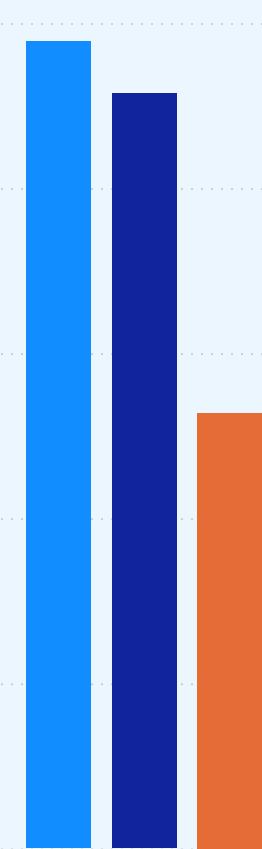
300K

200K

100K

0K

Credit card Ewallet Cash



## City

Search

Abilene

Alamo

Alice

Allen

Amar...

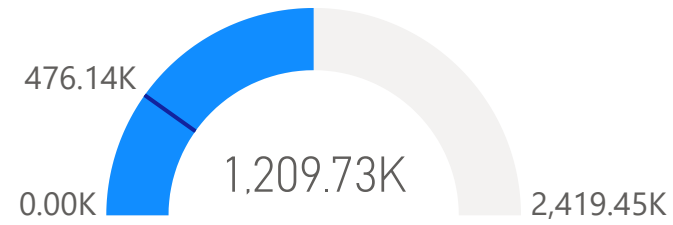
Angle...

Arlin...

Austin

Bayto...

## Sum of Transaction\_amt and Sum of Profit\_amt



## category

Electronic  
accessories

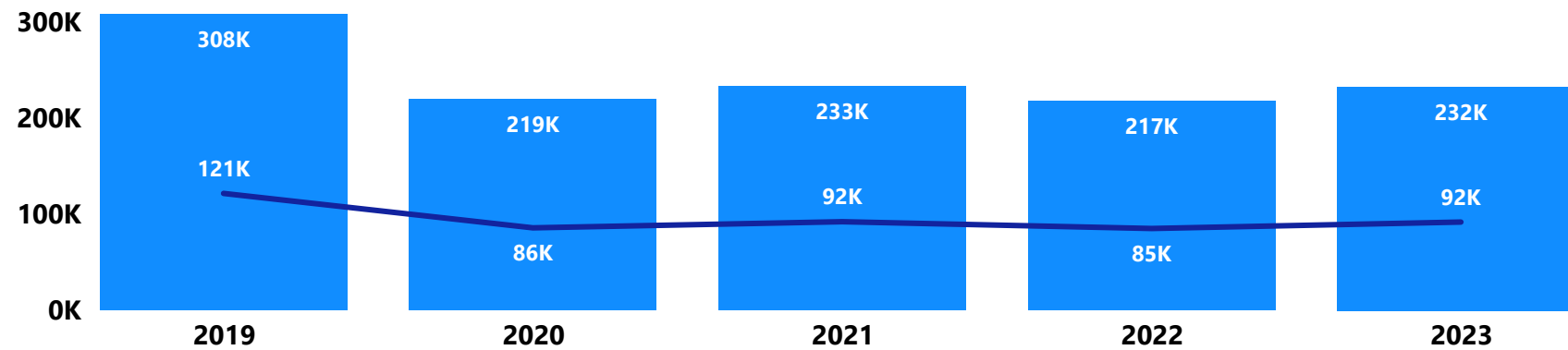
Fashion  
accessories

Food and  
beverages

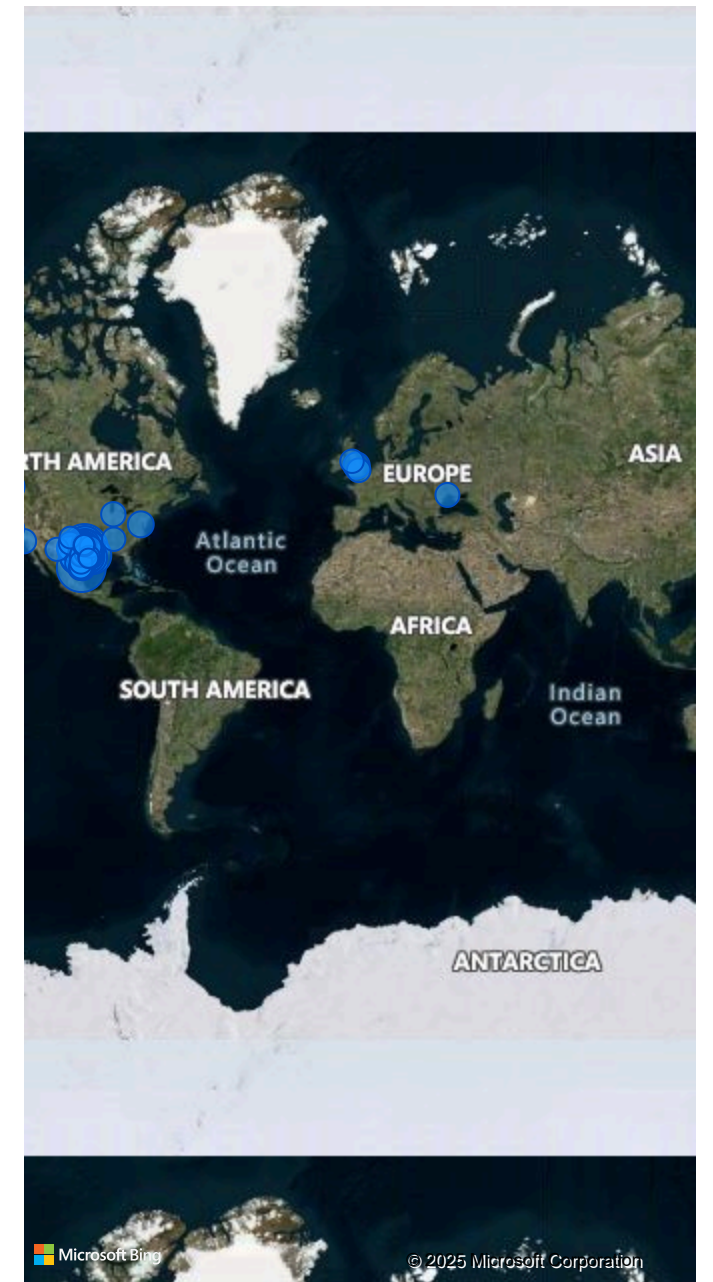
Clear  
all  
slicers

## Sum of Transaction\_amt and Sum of Profit\_amt by Year

● Sum of Transaction\_amt ● Sum of Profit\_amt



## Sum of Transaction\_amt by City



Year, Quarter, Month, Day and Transaction\_amt

