

# La signalisation SNCF

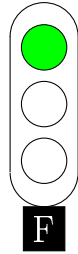
christOphe

26 mai 2023

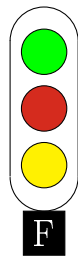
## Table des matières

<b>1</b>	<b>Les signaux lumineux</b>	<b>2</b>
1.1	L'œilleton . . . . .	2
1.2	Signaux lumineux . . . . .	2
<b>2</b>	<b>Les plaques d'identifications</b>	<b>3</b>
<b>3</b>	<b>Les indicateurs de direction</b>	<b>3</b>
3.1	Les ID . . . . .	3
<b>4</b>	<b>Les pancartes</b>	<b>3</b>
<b>5</b>	<b>Les signaux de chantier</b>	<b>4</b>
<b>6</b>	<b>Signalisation mécanique</b>	<b>4</b>
6.1	Sémaphore . . . . .	4
6.2	Avertissement . . . . .	4
6.3	Carré . . . . .	4
6.4	Carré violet . . . . .	4
6.5	Disque . . . . .	4
6.6	Ralent 30 . . . . .	5
6.7	Rappel de Ralent 30 . . . . .	5

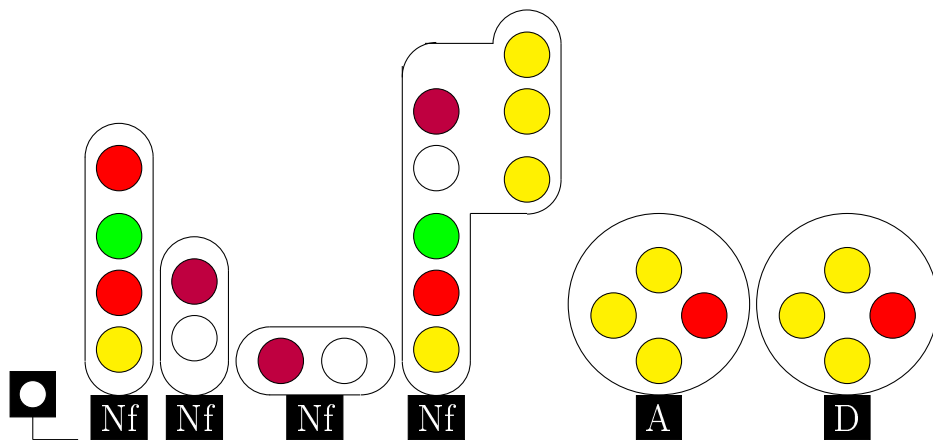
# 1 Les signaux lumineux




## 1.1 L'œilleton



## 1.2 Signaux lumineux



## 2 Les plaques d'identifications



## 3 Les indicateurs de direction

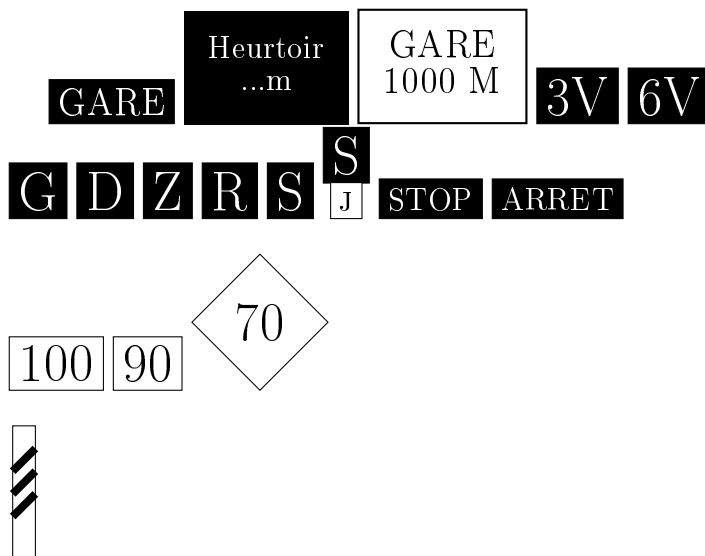
### 3.1 Les ID



Sur ICS (installation de contre-sens)



## 4 Les pancartes




## 5 Les signaux de chantier




## 6 Signalisation mécanique

### 6.1 Sémaphore

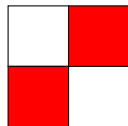


### 6.2 Avertissement



Fermé


### 6.3 Carré




### 6.4 Carré violet



### 6.5 Disque



## 6.6 Ralent 30



## 6.7 Rappel de Ralent 30

