



Executive Summary Dashboard



86M

Total Losses

soliders

Most Lost Item

APC_corr

Least Lost Item

85613069

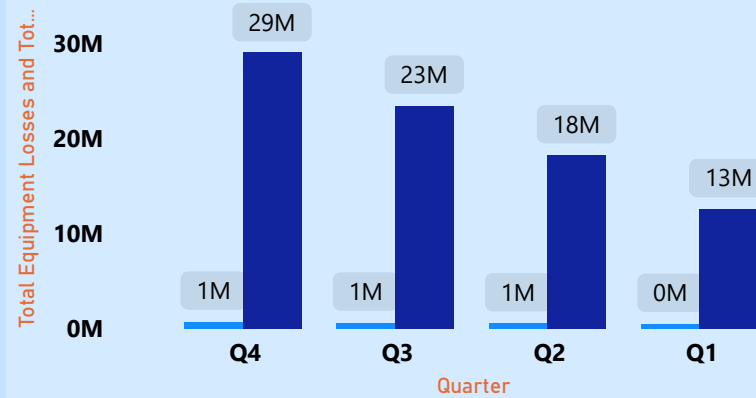
Total Losses by Y...

2023

Year with Most Losses

Total Equipment Losses and Total Personal Losses by Quarter


Total Equipment Losses Total Personal Losses



Total Losses by Month



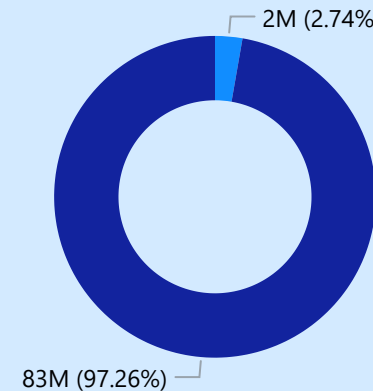
Total Losses, Total Equipment Losses and MoM Change Personnel by Year



AI Summary

In 2023, our analysis reveals that the primary driver of losses was attributed to APC, with a significant total loss of \$85.63 million. This represents a substantial portion of the overall losses, which stood at a staggering \$3.08 billion across all attributes. Our findings suggest that optimizing APC-related processes is crucial for minimizing financial losses and improving overall performance.

Total Equipment Losses and Total Personal Losses



Total Equipment Losses
Total Personal Losses

Year

2022
2023
2024
2025



Detailed Equipment Impact



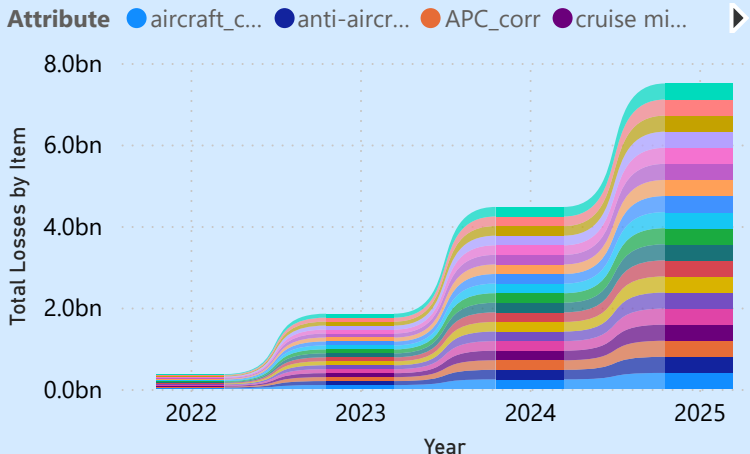
12M

Total Equipment Losses

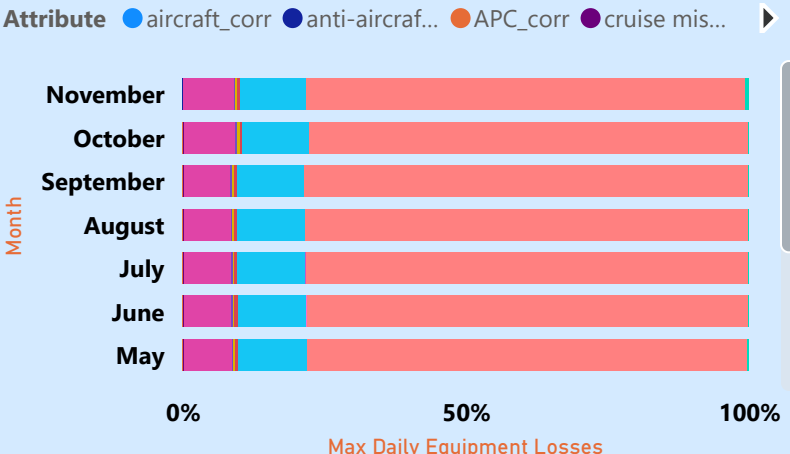
Key Equipment loss

| | | | | |
|------------------|----------------|------------------|---------------------|----------------|
| 8591995 | -8013 | 19929 | 292 | 668 |
| Total Tanks Lost | Total APC Lost | Total Drone Lost | Total Aircraft Lost | Total MRL Lost |

Total Losses by Item by Year and Attribute



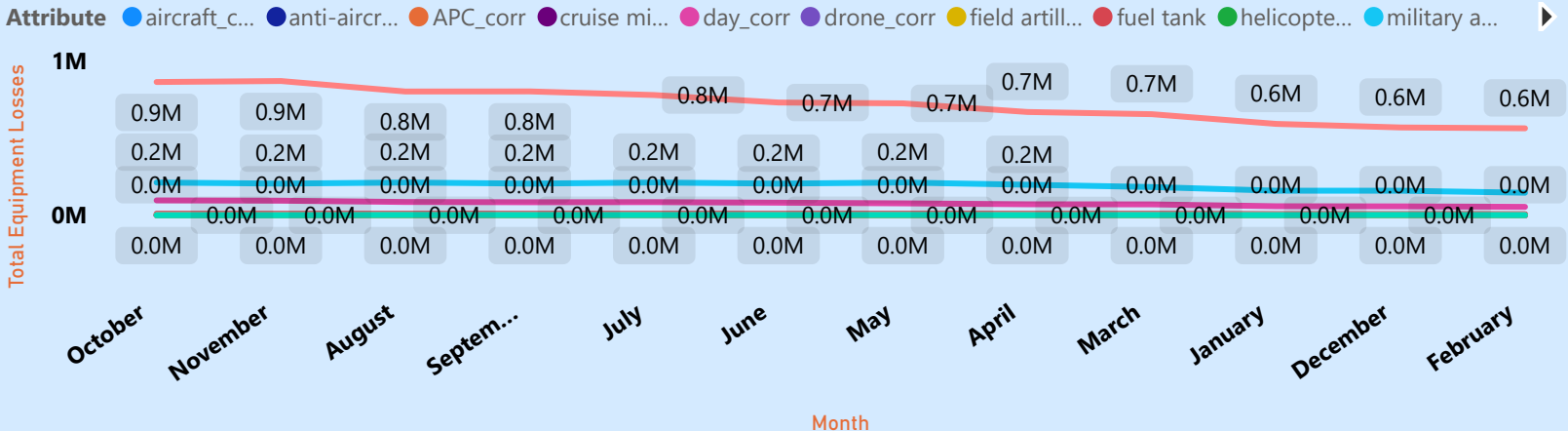
Max Daily Equipment Losses by Month and Attribute



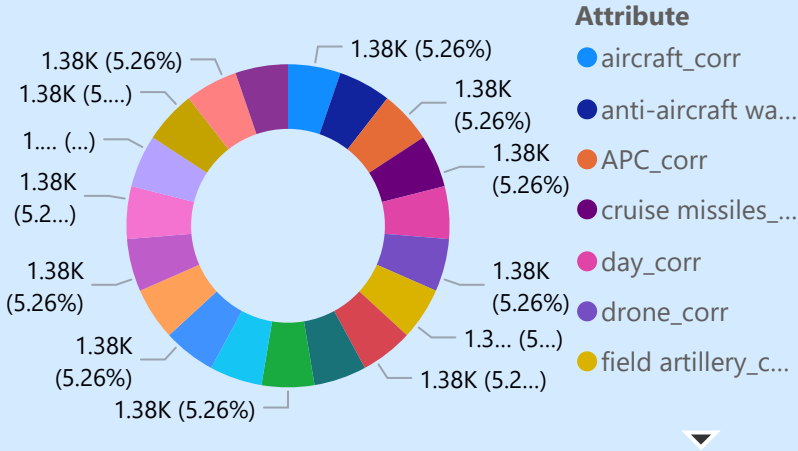
Month

| | | |
|----------|---------|-----------|
| April | January | May |
| August | July | November |
| December | June | October |
| February | March | September |

Total Equipment Losses by Month and Attribute



Count of Month by Attribute





Personnel Losses Analysis



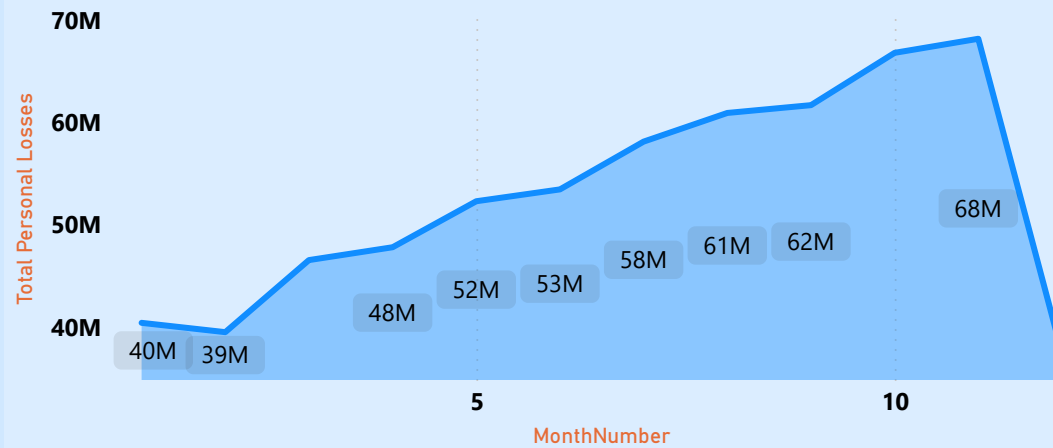
460.35K

Avg Daily Personnel Losses

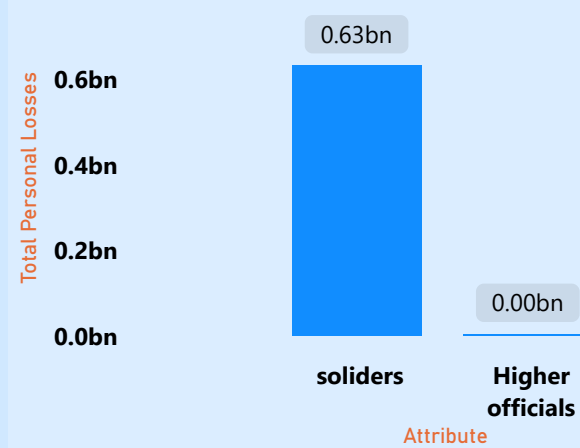
633M

Total Personal Losses

Total Personal Losses by MonthNumber



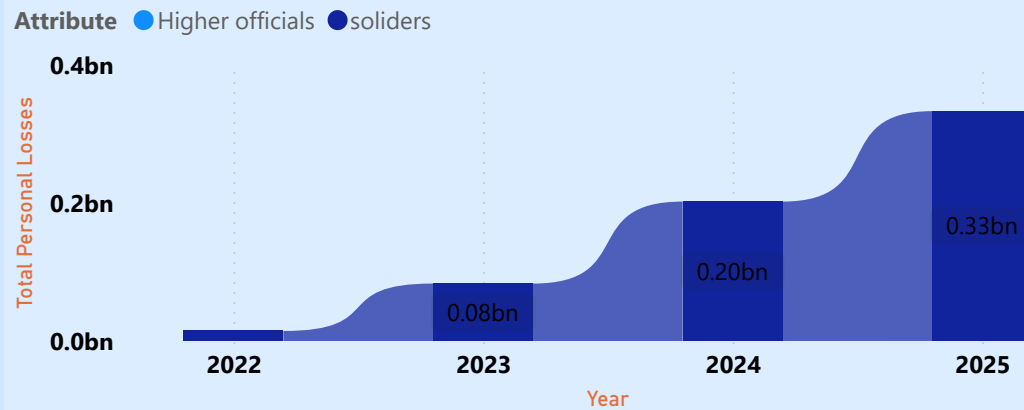
Total Personal Losses by Attribute



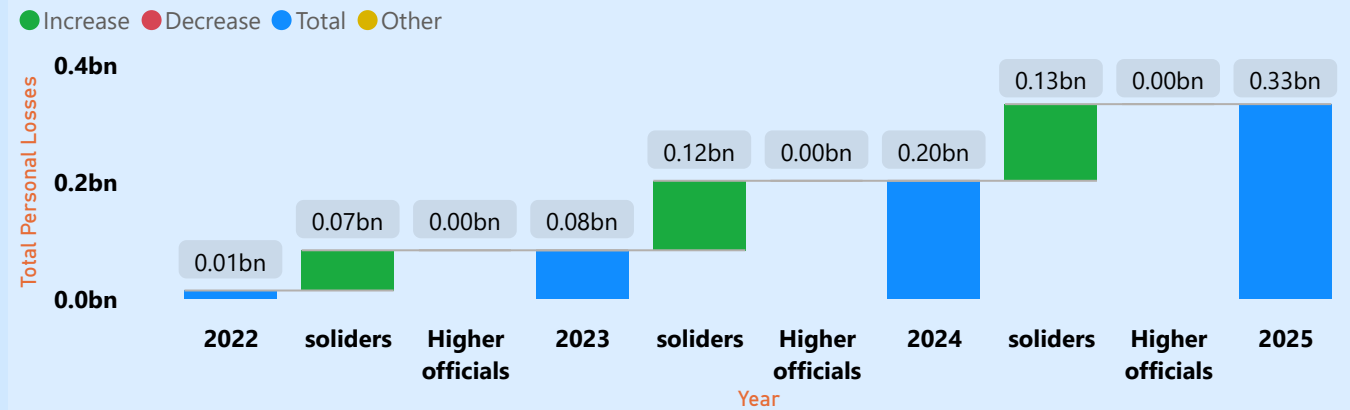
Month

- ☐ April
- ☐ August
- ☐ December
- ☐ February
- ☐ January
- ☐ July
- ☐ June
- ☐ March

Total Personal Losses by Year and Attribute



Total Personal Losses by Year and Attribute





Predictive Analytics: Losses and Profit Trends

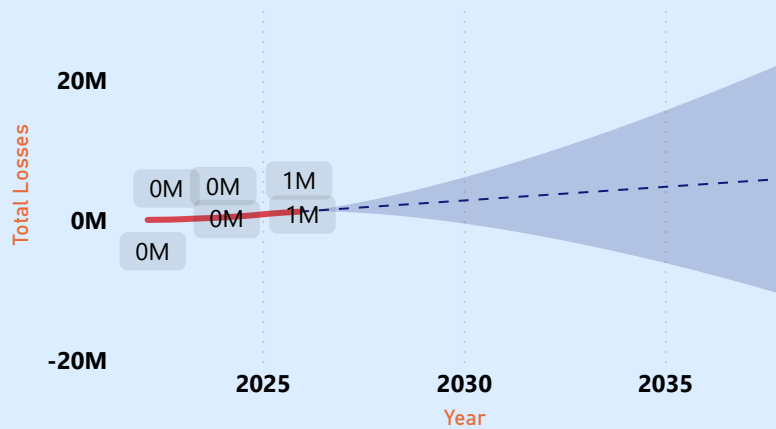
-267.71M

Predicted Profit 2026

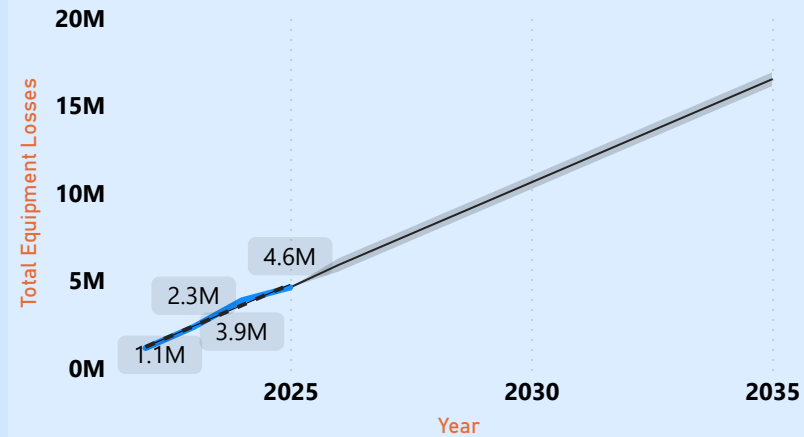
662.36M

Predicted Losses 2026

Total Losses by Year, Month and Day



Total Equipment Losses by Year



Year, Attribute and Total Losses

AI Recommendations

- In 2022, the top attribute (APC) resulted in losses of \$644,942,554. • This accounts for a significant portion of the total losses across all attributes, which stood at \$23,217,931,944.

Predicted Losses 2026 and Predicted Profit 2026

● Predicted Losses 2026 ● Predicted Profit 2026



Total Personal Losses by Year

