

Lok Sabha 2024 Result Analysis

Total Polling Station

9871

Total Lok Sabha Seat

543

Total Winning Party

42

Total State and Union Territories

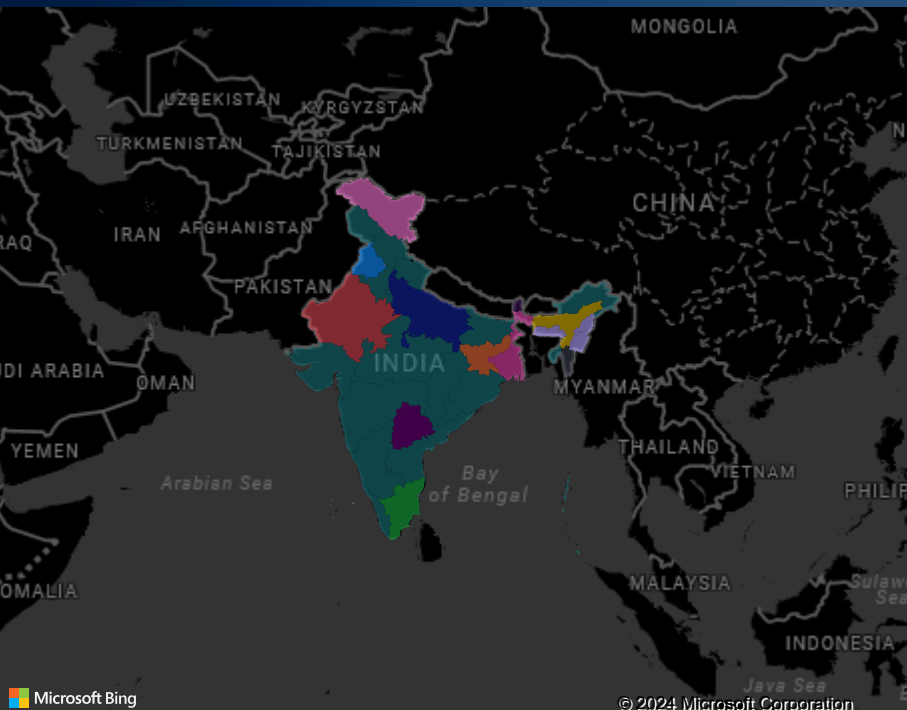
36

Total Seats Analysis

Winning Party ● Bharatiya... ● Indian ... ● Samaj... ● All Indi... ● Dravid... ● Telugu ... ● Janata ... ● Shiv Se...



Winning Party ● Aam Aa... ● Aazad S... ● AJSU Party ● All India ...



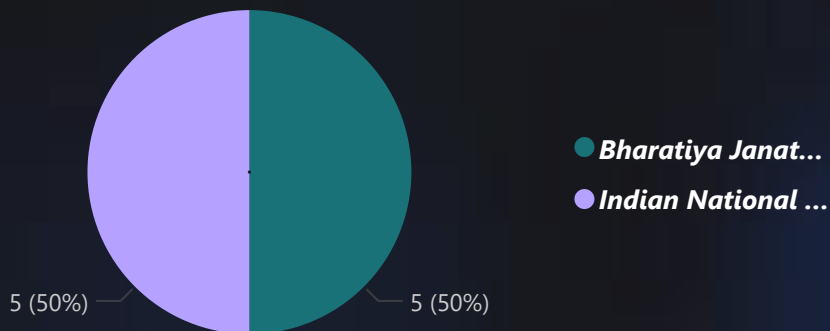


State-wise Result Analysis

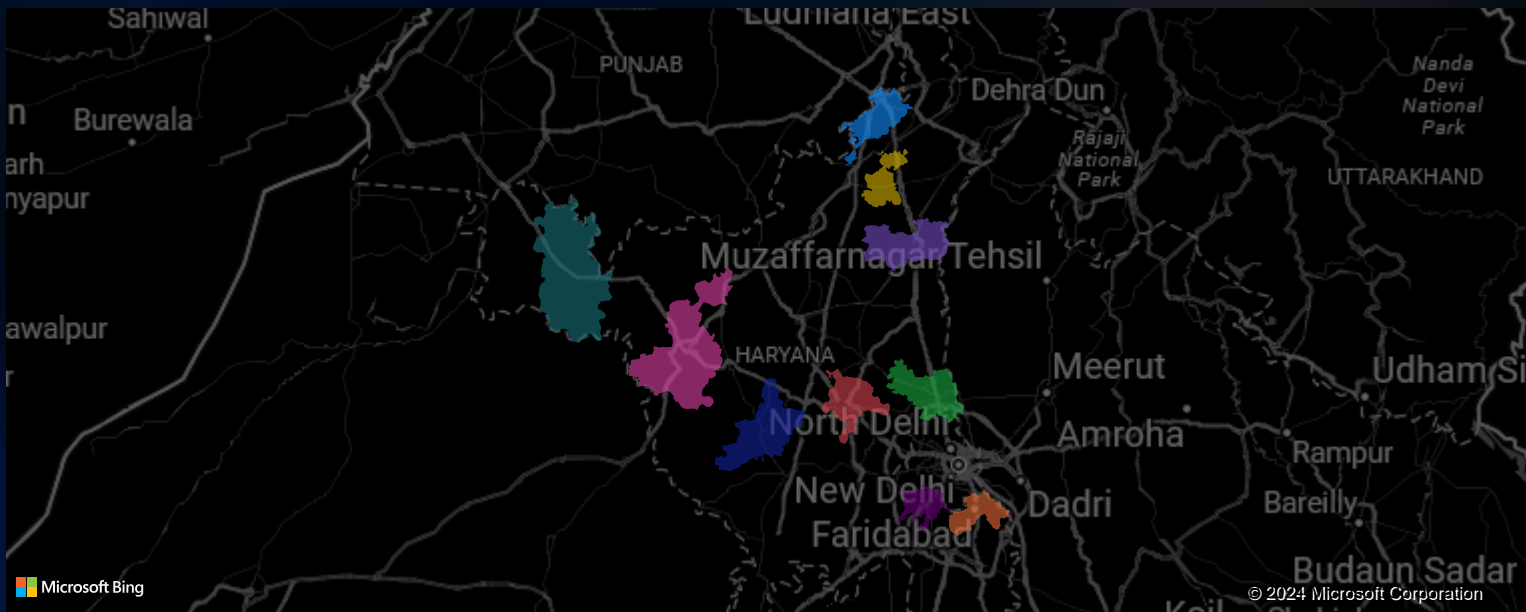
State

Haryana

Winning Party Seates



PC No 1 2 3 4 5 6 7 8 9 10



State	PC Name	PC No	Winning Candidate	Winning Party	Runner-up Canddiate	Runner-up Party	Margin Votes
Haryana	KURUKSHETRA	2	NAVEEN JINDAL	Bharatiya Janata Party	DR SUSHIL GUPTA	Aam Aadmi Party	29021
Haryana	AMBALA	1	VARUN CHAUDHRY	Indian National Congress	BANTO KATARIA	Bharatiya Janata Party	49036
Haryana	SIRSA	3	SELJA	Indian National Congress	ASHOK TANWAR	Bharatiya Janata Party	268497
Haryana	HISAR	4	JAI PARKASH (J P) S/O HARIKESH	Indian National Congress	RANJIT SINGH	Bharatiya Janata Party	63381
Haryana	SONIPAT	6	SATPAL BRAHAMCHARI	Indian National Congress	MOHAN LAL BADOLI	Bharatiya Janata Party	21816
Haryana	ROHTAK	7	DEEPENDER SINGH HOODA	Indian National Congress	DR. ARVIND KUMAR SHARMA	Bharatiya Janata Party	345298
Haryana	KARNAL	5	MANOHAR LAL	Bharatiya Janata Party	DIVYANSHU BUDHIRAJA	Indian National Congress	232577
Haryana	BHIWANI-MAHENDRAGARH	8	DHARAMBIR SINGH	Bharatiya Janata Party	RAO DAN SINGH	Indian National Congress	41510