



Total_Sales

769M



Total Quantity

19K



Transaction

4K



Average

40K



Mobile Model

All

Payment Method

All

Brand

All

Day Name

All

January

February

March

April

May

June

July

August

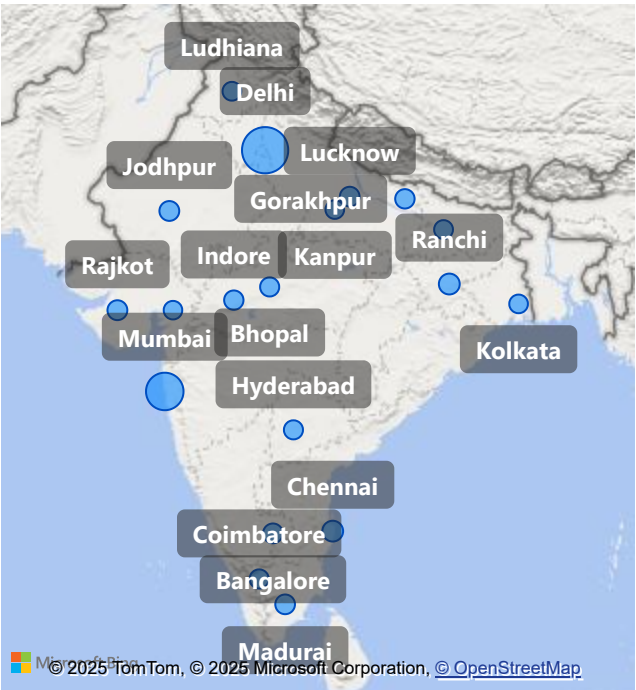
September

October

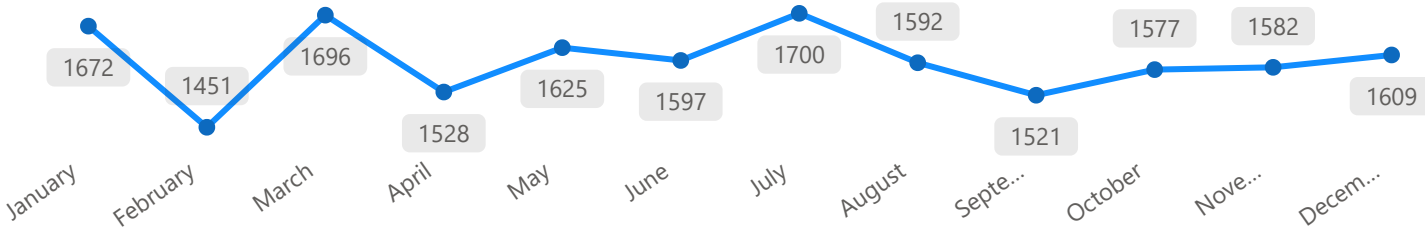
November

December

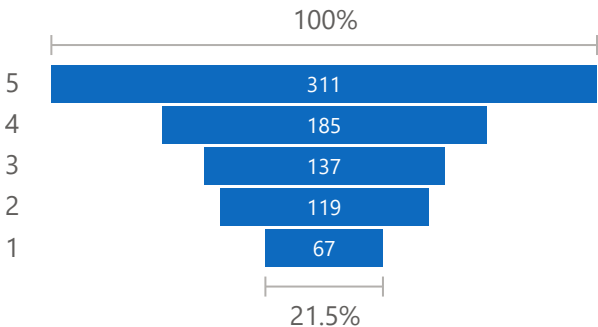
Total_Sales by City



Total Quantity by Month



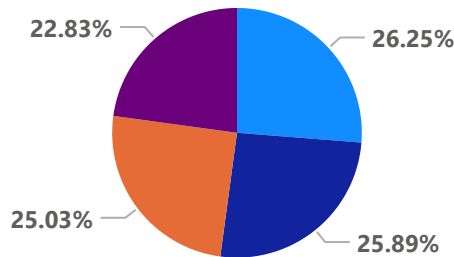
Customer Ratings



Transaction by Payment Method

Payment Method

- UPI
- Debit Card
- Cash
- Credit Card



Brand	Total_Sales	Total Quantity	Transaction
Apple	161615730	3932	783
OnePlus	153719439	3830	768
Samsung	160038055	3923	775
Vivo	150078428	3801	766
Xiaomi	143753337	3664	743

Total_Sales by Mobile Model



Total_Sales by Day Name

