

# Overview of salse report 2014 - 2017

Record Count

337

↑ 17.0%

Total Salse

103.7K

↑ 9.6%

Total Profit

24.6K

↑ 20.9%

percent of profit

23.72%

↑ 10.3%

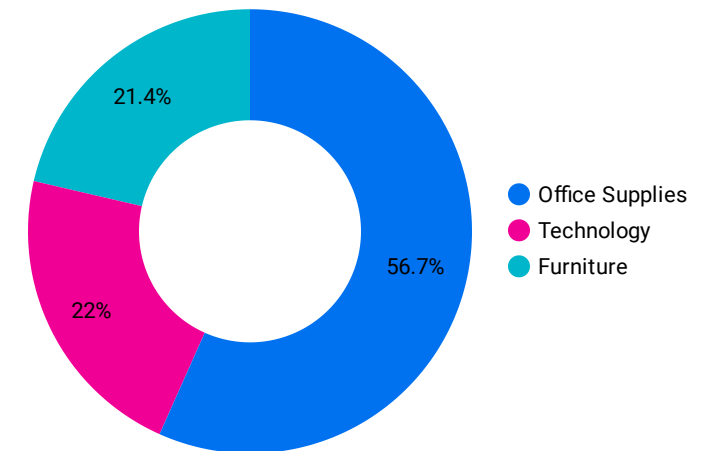
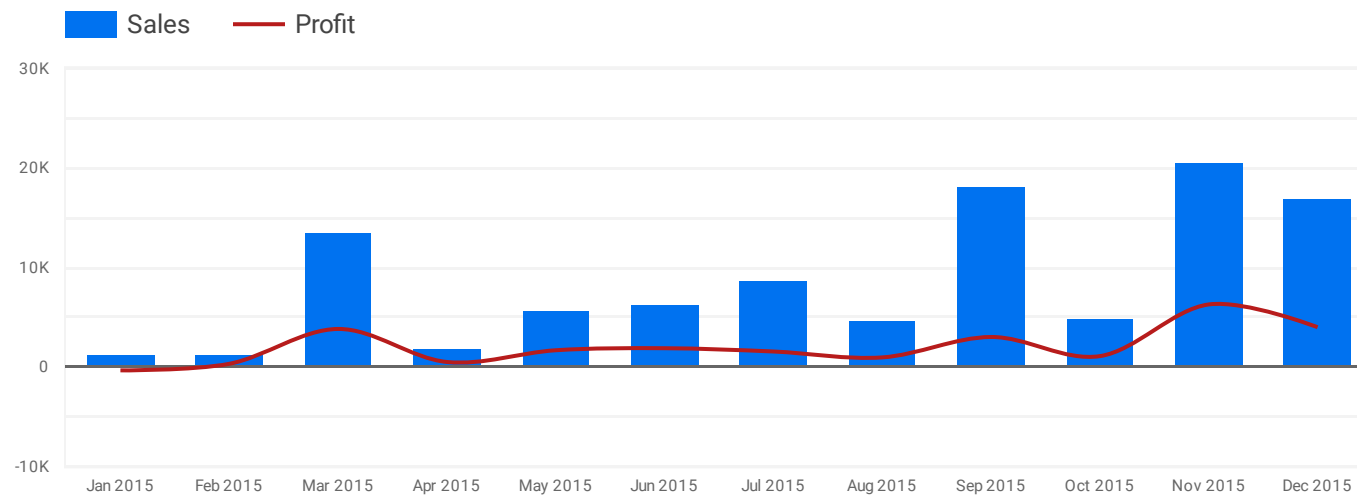
Total Quantity

1.2K

↑ 13.1%

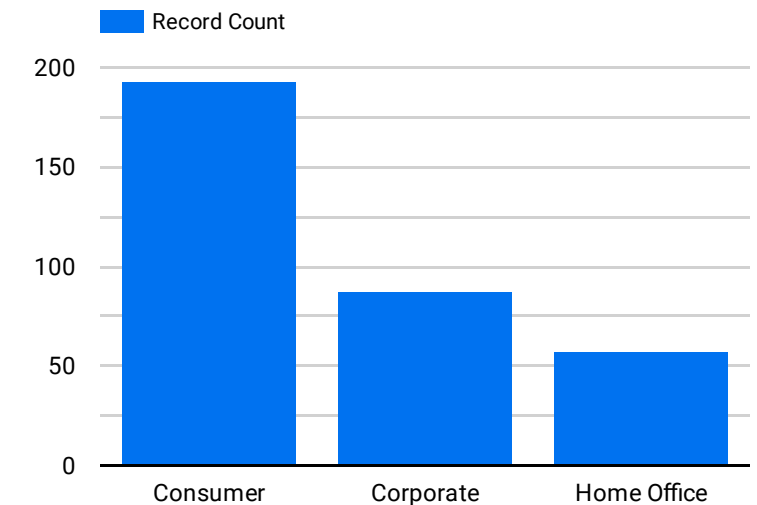
State: Washington, New York (2) ▼

Jan 1, 2015 - Dec 31, 2015 ▼



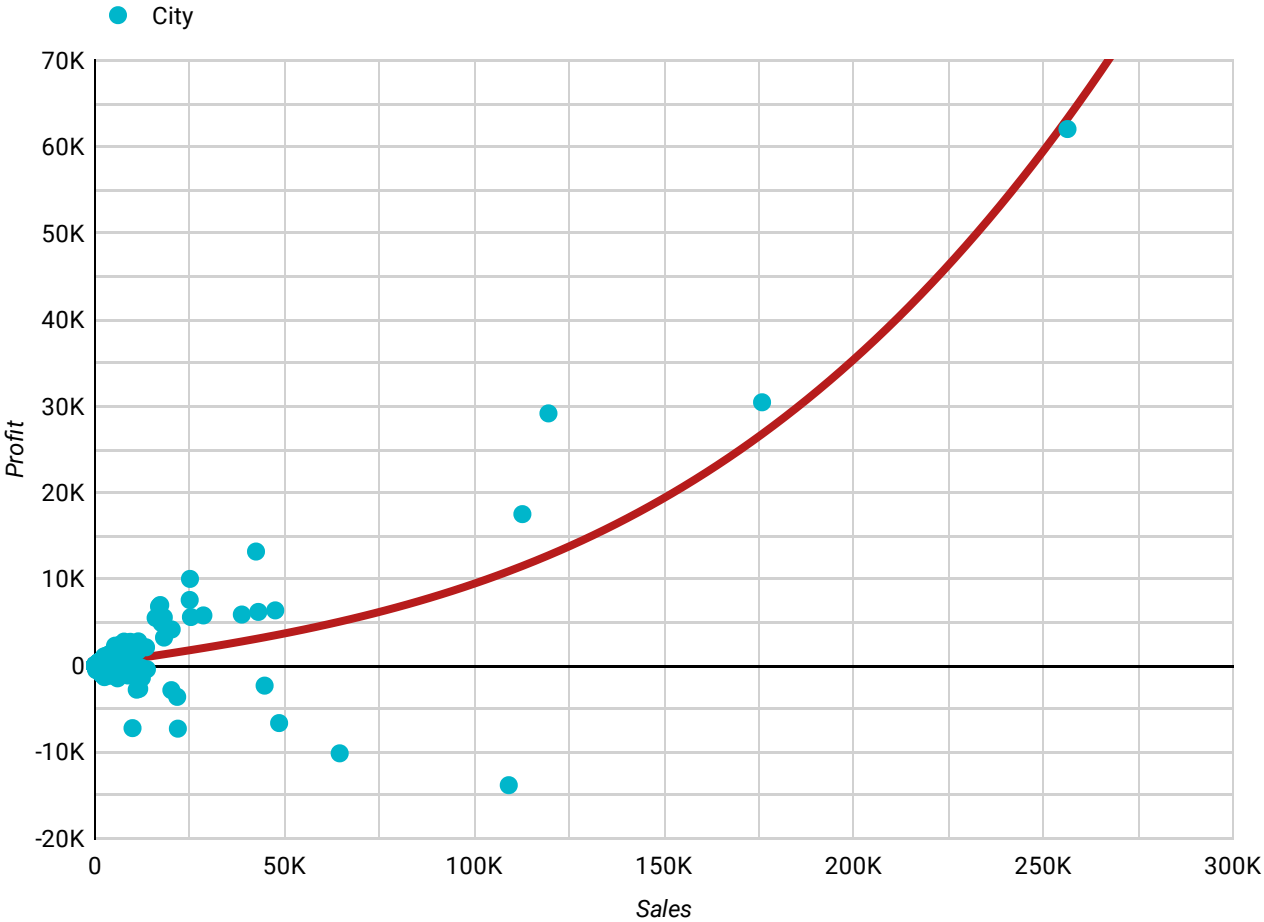
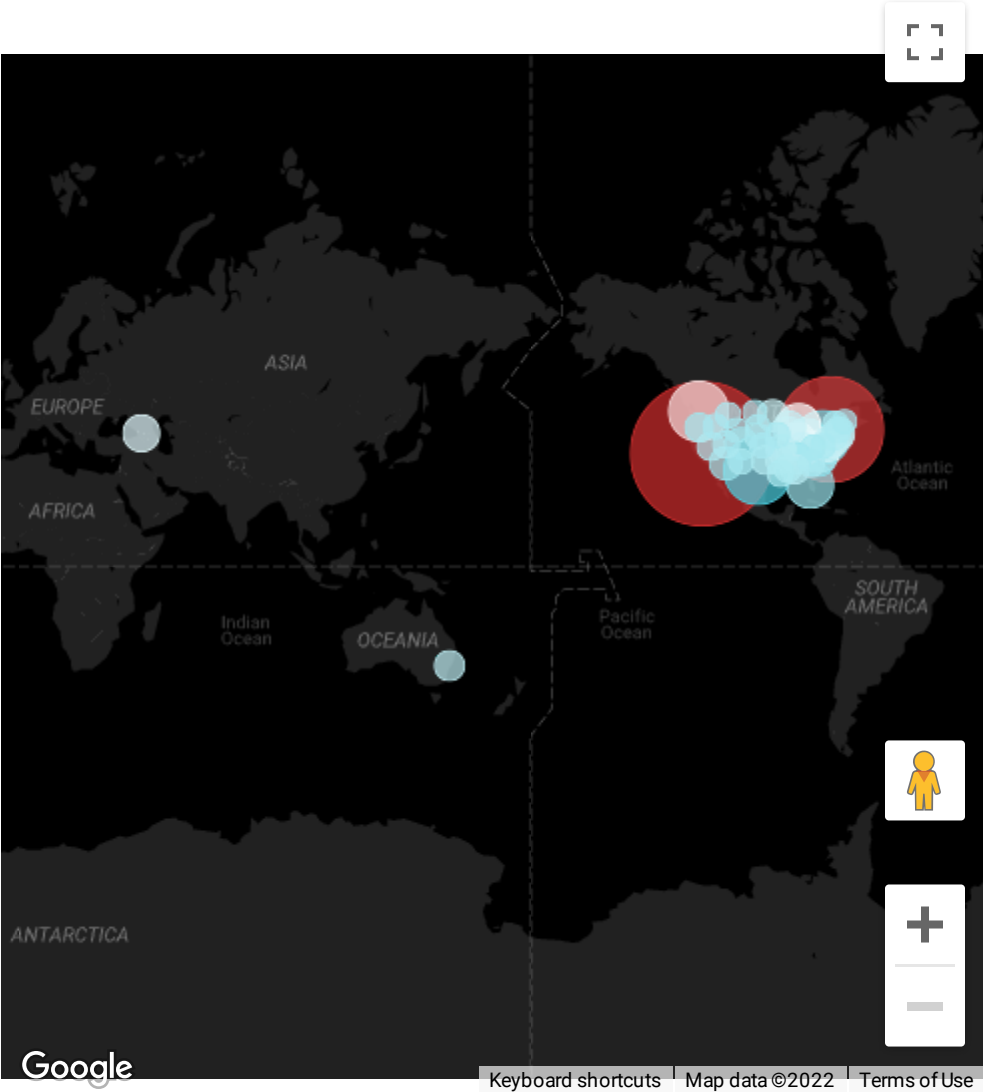
	Custom...	Postal Code	City	Sum_sales ...	AVG_Sales	Profit
1.	Peter Fuller	10035	New York City	7,678.23	767.82	543.28
2.	Keith Daw...	10024	New York City	5,850.51	1,170.1	2,509.09
3.	Fred Hop...	98115	Seattle	4,607.27	1,535.76	1,930.46
4.	Tamara ...	98105	Seattle	4,210.65	842.13	598.08
5.	Rick Hans...	10024	New York City	3,419.87	1,139.96	480.64
6.	Ellis Ballard	98103	Seattle	3,393.68	3,393.68	610.86
7.	Naresj Pa...	10024	New York City	3,385.61	338.56	800.08
8.	Natalie W...	10024	New York City	3,384.52	676.9	1,082.95
9.	Long Cri...	10000	New York City	2,184.26	1,502.18	1,177.20

1 - 100 / 172



# Sales by Region


Segment ▾



Sales

919.91 • ● 457,687.63

Profit

-25,729.36  76,381.39

