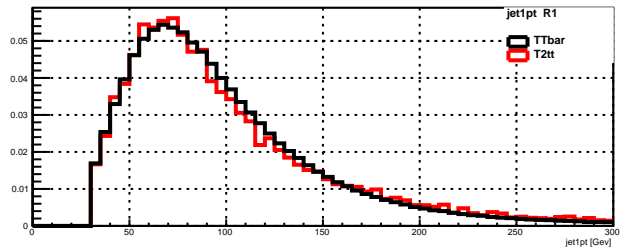
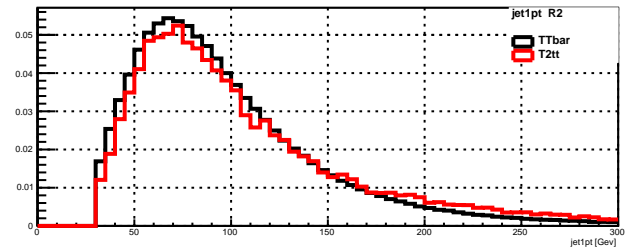


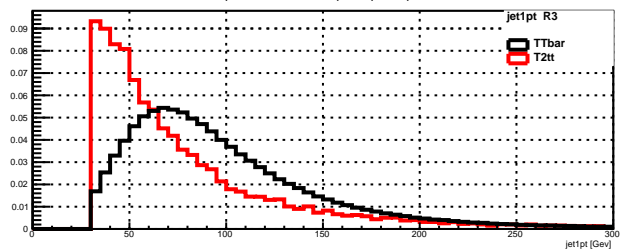
$M_{\text{stop}} \leq 240$ & $|M_{\text{stop}} - M_{\text{lsp}} - M_{\text{top}}| \leq 10$



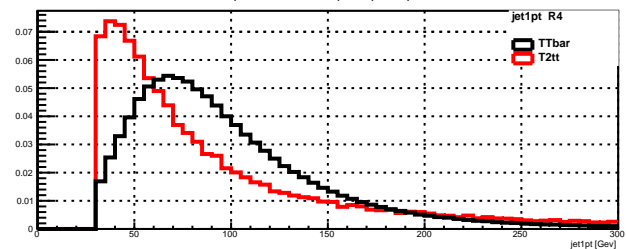
$M_{\text{stop}} > 240$ & $|M_{\text{stop}} - M_{\text{lsp}} - M_{\text{top}}| \leq 10$



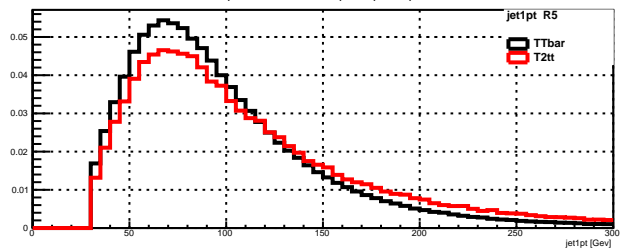
$M_{\text{stop}} \leq 240$ & $M_{\text{stop}} - M_{\text{lsp}} - M_{\text{top}} < -10$



$M_{\text{stop}} > 240$ & $M_{\text{stop}} - M_{\text{lsp}} - M_{\text{top}} < -10$



$M_{\text{stop}} \leq 350$ & $M_{\text{stop}} - M_{\text{lsp}} - M_{\text{top}} > 10$



$M_{\text{stop}} > 350$ & $M_{\text{stop}} - M_{\text{lsp}} - M_{\text{top}} > 10$

