


BAÑEZ, Chelsia Marie C.

BSIT 3-1

Ariel M. Sison D.I.T.


## Home Page



### Home Page




Admin



Student

## Professor Login / When the credentials are invalid



Invalid login credentials...

### Log In

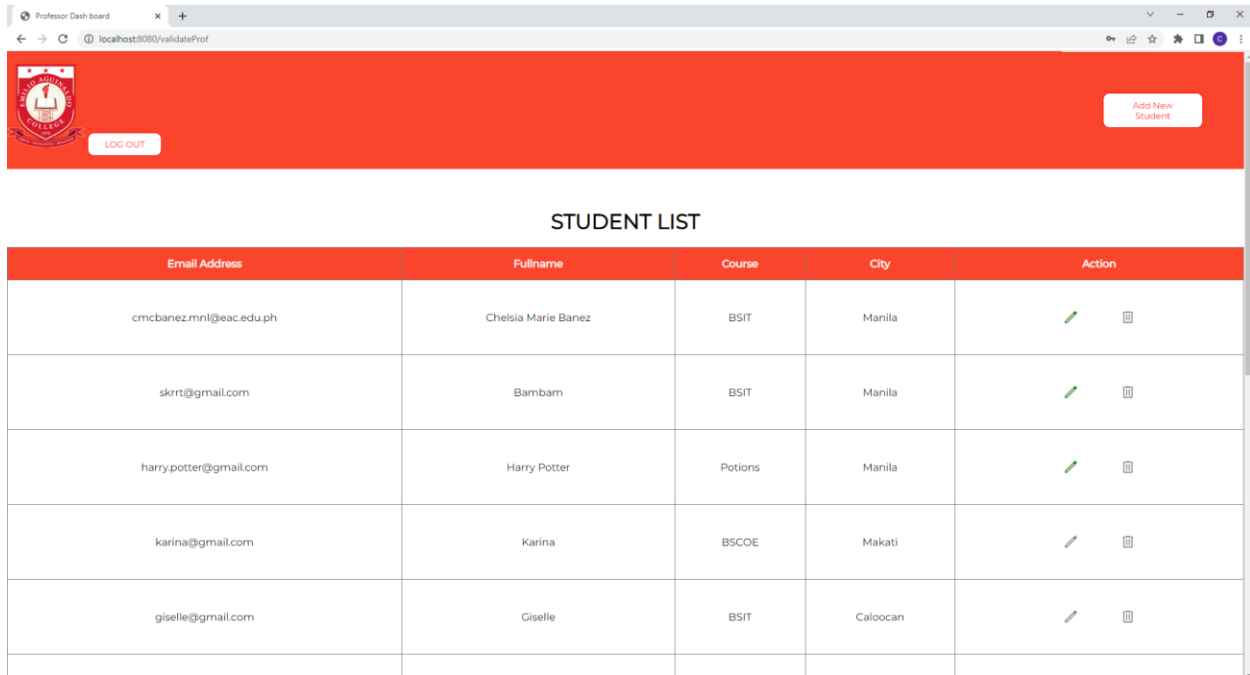
Professor Name

Password











Enter

[Back to home page](#) | [Forgot Password?](#)

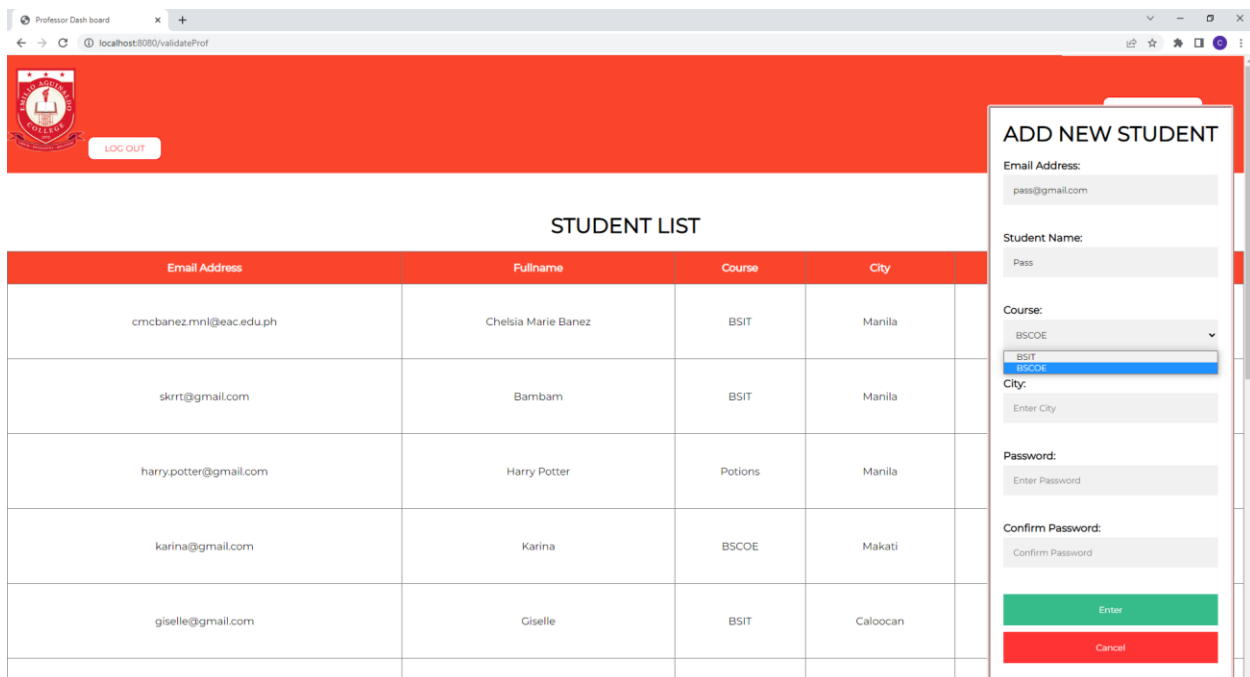
## Professor Dashboard with student list



The screenshot shows a web browser window with the URL `localhost:8080/validateProf`. The page has a red header bar with a logo on the left, a "LOG OUT" button, and an "Add New Student" button on the right. Below the header, the title "STUDENT LIST" is centered. A table with five columns (Email Address, Fullname, Course, City, Action) displays five student records. Each record has edit and delete icons in the Action column.

Email Address	Fullname	Course	City	Action
cmcbanez.mnl@eac.edu.ph	Chelsia Marie Banez	BSIT	Manila	 
skrrt@gmail.com	Bambam	BSIT	Manila	 
harry.potter@gmail.com	Harry Potter	Potions	Manila	 
karina@gmail.com	Karina	BSCOE	Makati	 
giselle@gmail.com	Giselle	BSIT	Caloocan	 

When you press **“add new student”**. A form will pop up on the right side of the screen.



The screenshot shows the same Professor Dashboard as before, but with the "Add New Student" form open on the right side. The form contains fields for Email Address, Student Name, Course (with a dropdown menu), City, Password, and Confirm Password. There are "Enter" and "Cancel" buttons at the bottom of the form.

Email Address	Fullname	Course	City
cmcbanez.mnl@eac.edu.ph	Chelsia Marie Banez	BSIT	Manila
skrrt@gmail.com	Bambam	BSIT	Manila
harry.potter@gmail.com	Harry Potter	Potions	Manila
karina@gmail.com	Karina	BSCOE	Makati
giselle@gmail.com	Giselle	BSIT	Caloocan

**ADD NEW STUDENT**  
Email Address:   
Student Name:   
Course:  (dropdown menu)  
City:   
Password:   
Confirm Password:

Turned off autocomplete on the forms, so old emails in the database doesn't show up

Professor Dash board

localhost:8080/validateProf

LOG OUT

### STUDENT LIST

Email Address	Fullname	Course	City
cmcbanez.mnl@eac.edu.ph	Chelsia Marie Banez	BSIT	Manila
skrrt@gmail.com	Bambam	BSIT	Manila
harry.potter@gmail.com	Harry Potter	Potions	Manila
karina@gmail.com	Karina	BSCOE	Makati
giselle@gmail.com	Giselle	BSIT	Caloocan

#### ADD NEW STUDENT

Email Address:  
Enter Email Address

Student Name:  
Pass

Course:  
BSCOE

City:  
Enter City

Password:  
Enter Password

Confirm Password:  
Confirm Password

















Enter

Cancel

New student automatically added to the list


Professor Dash board

localhost:8080/saveNewStudent?emailAddress=pass%40gmail.com&studentName=Pass&course=BSCOE&city=Caloocan&password=pass&confirmPW=pass

hermione.granger@gmail.com	Hermione Granger	BSIT	Manila	 
hello@gmail.com	hello	BSIT	Manila	 
stranger@gmail.com	stranger	BSIT	Manila	 
meme@gmail.com	meme	BSIT		 
newme@gmail.com	ME	BSCOE	Marikina	 
hi@gmail.com	hi	BSCOE	Makati	 
rawrrawr@gmail.com	rawr	BSCOE	Marikina	 
pass@gmail.com	Pass	BSCOE	Caloocan	 

See Quiz Results

When you click “see *quiz results*”. It will show the list of students who took the quiz




#### List of Students who finished the quiz

Student ID	Student Name	Score
1	Chelsia Marie Banez	9
8	Karina	2
10	Ningning	5
28	rawr	0

[Back](#)

#### Edit Student Page




Student ID	<input type="text" value="1"/>
Email Address	<input type="text" value="cmcbanes.mni@jeac.edu.ph"/>
Student Name	<input type="text" value="Chelsia Marie Banez"/>
Course	<input type="text" value="BSIT"/>
City	<input type="text" value="Manila"/>

[Update](#)

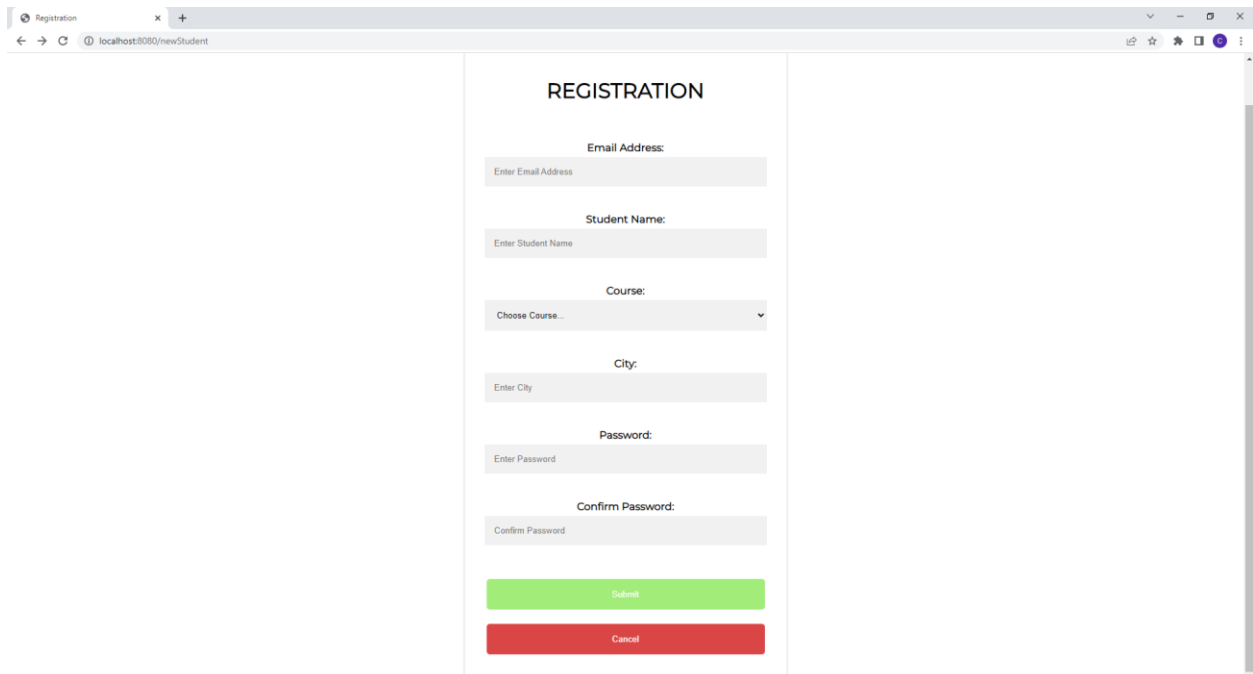
[Back](#)

## Student Login Page




The screenshot shows a web browser window with the title "Student Login" and the address bar displaying "localhost:8080/studentLogin". The page features the Emilio Aguinaldo College logo on the left, which includes a shield with a book and a torch, the text "EMILIO AGUINALDO COLLEGE", the year "1973", and the motto "VIRTUS • EXCELLENTIA • SERVITIUM". On the right, there is a "Log In" section with two input fields for "Email Address" and "Password", an "Enter" button, a red "Create an Account" button, and two links: "Back to home page" and "Forgot Password?".

When you press ***“create new account”***. A registration form will show up

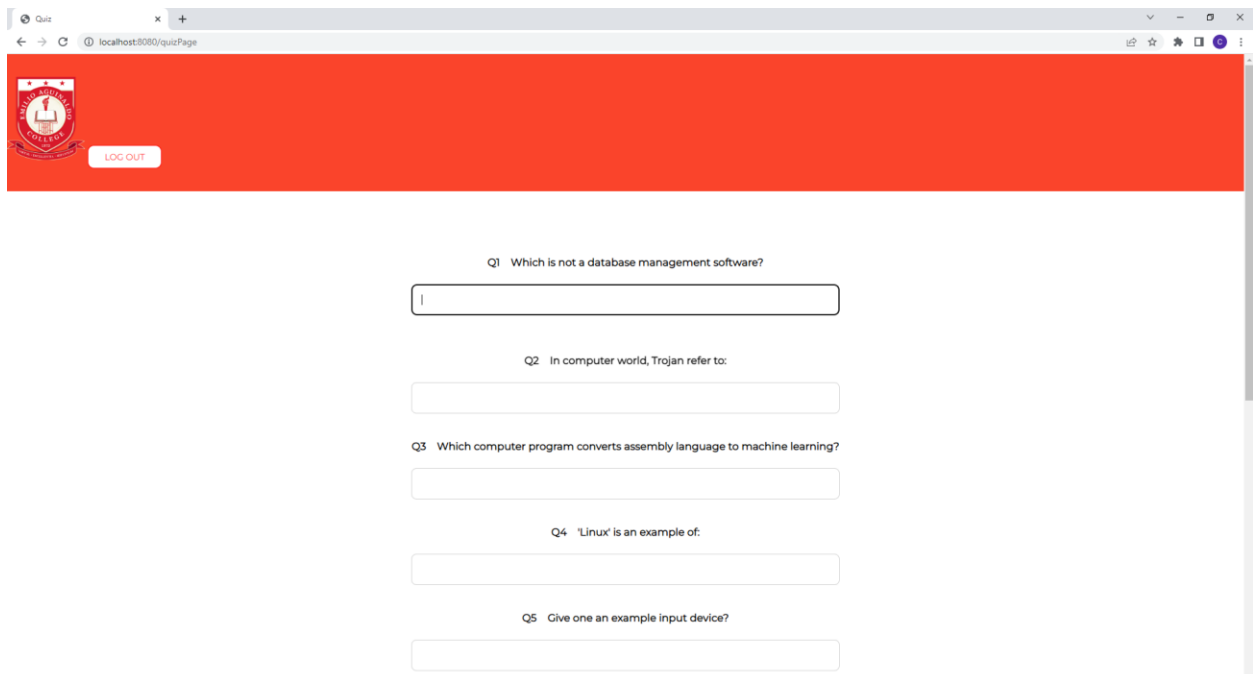


The screenshot shows a web browser window with the title "Registration" and the address bar displaying "localhost:8080/newStudent". The page displays a "REGISTRATION" form with the following fields: "Email Address:" with a placeholder "Enter Email Address", "Student Name:" with a placeholder "Enter Student Name", "Course:" with a dropdown menu showing "Choose Course...", "City:" with a placeholder "Enter City", "Password:" with a placeholder "Enter Password", and "Confirm Password:" with a placeholder "Confirm Password". At the bottom of the form are two buttons: a green "Submit" button and a red "Cancel" button.

## Student Access Page



When you press “*start quiz*”. It will lead you to the Quiz Page. Turned of the autocomplete on the input text so it doesn’t show the answers



The screenshot shows the Eclipse IDE interface. The 'Project Explorer' on the left displays the project structure for 'app-dev-emerging-finals'. The 'Editor' on the right shows the 'quizPage.jsp' file, which contains HTML code for a quiz. The code includes a form with 10 questions about Java, computer science, and general knowledge. The questions are: 1. Which is not a database management software? 2. In computer world, ' Trojan' refer to? 3. Which computer program converts assembly language to machine learning? 4. 'Linux' is an example of? 5. Give one an example input device? 6. Which web browser is developed by Google? 7. Which web browser is provided default with a Windows machine? 8. Mark Zuckerberg is the owner of? 9. The main page of a Web site is known as? 10. What is the full form of PDF? The code uses JSP tags for form elements and includes a 'submitButton' and a 'back' button.

Quiz

localhost:8080/quizPage

Operating System

Q5 Give one an example input device?

Mouse

Q6 Which web browser is developed by Google?

Chrome

Q7 Which web browser is provided default with a Windows machine?

internet explorer

Q8 Mark Zuckerberg is the owner of?

Facebook

Q9 The main page of a Web site is known as


Home Page

Q10 What is the full form of PDF?

Portable Document Format


SUBMIT QUIZ

# Score Page



Your Score is: 7

The list from the Admin side will automatically update when a student takes a quiz



## List of Students who finished the quiz

Student ID	Student Name	Score
1	Chelsia Marie Banez	9
8	Karina	2
10	Ningning	5
28	rawr	0
29	Pass	7

Back



## Code for the add new student pop up



## Codes for the course selection pop u

```
<b>Course:</b><br>  
  <select id="course" name="course">  
    <option value="" disabled selected hidden>Choose Course...</option>  
    <option id="course" name="course">BSIT</option>  
    <option id="course" name="course">BSCOE</option>  
  </select>  
<br><br>
```