

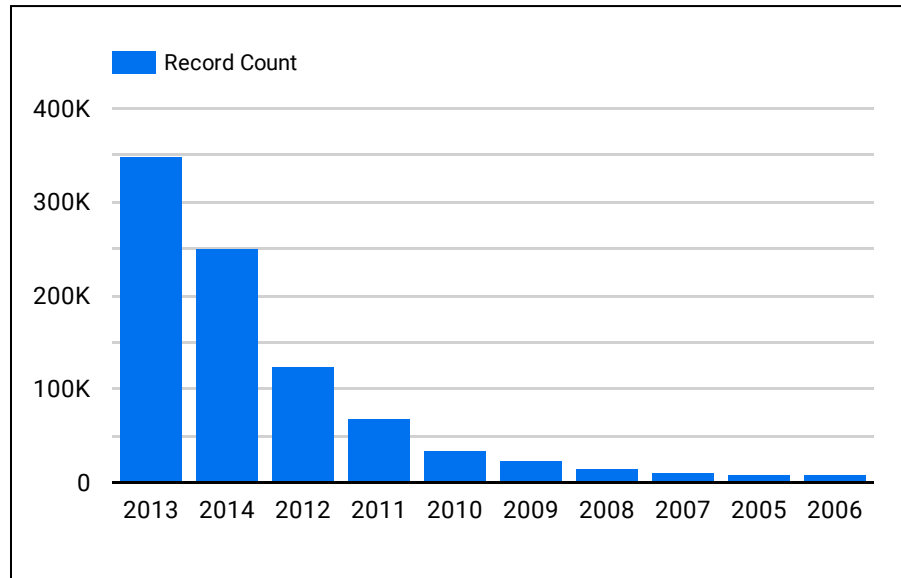
Amazon Product Review Dashboard

Number of product reviews, per Year,
order by Counts desc

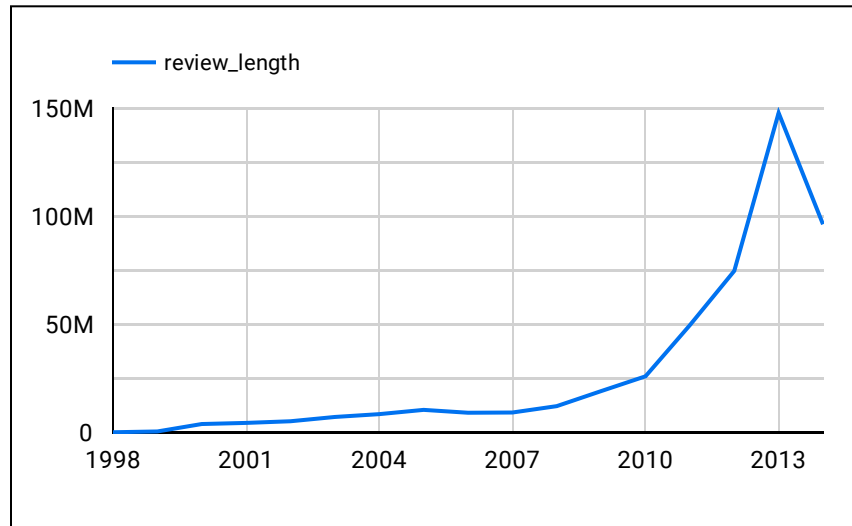
	year_review	Record Count ▾
1.	2013	348,770
2.	2014	250,334
3.	2012	124,182
4.	2011	69,494
5.	2010	34,248
6.	2009	23,915
7.	2008	14,678
8.	2007	9,781
9.	2005	9,140
10.	2006	7,906
11.	2004	7,501
12.	2003	6,301
13.	2002	4,772
14.	2000	4,761
15.	2001	4,359
16.	1999	736
17.	1998	149

1 - 17 / 17 < >

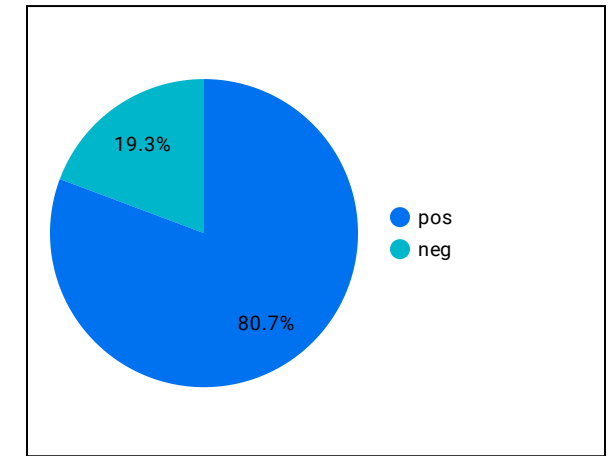
Histogram of product reviews distribution, per Year



Line graph of product reviews length distribution, by Year



Pie chart distribution of sentiments



Histogram distribution of sentiments, per Year

