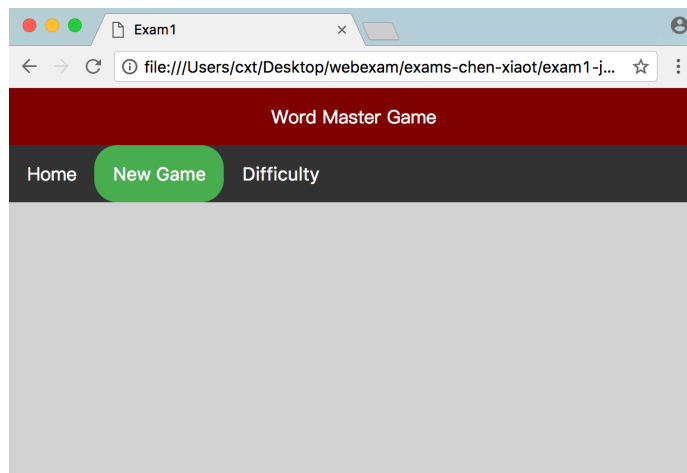
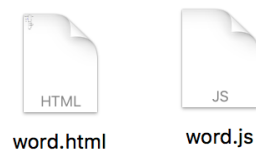


目前总共两个页面，第一页是这几个文件，长这样。第一页Js 的要求是：
A button labeled 'Play'. This button is disabled unless a valid game has been selected in the drop down (i.e. currently 'Word Master' is the only valid game) and disables if a non-valid game is selected.

翻译：就是game要选择的事word master，这个按钮才能按下去，否则不行。按下去之后要跳转到另外一个页面，见下。

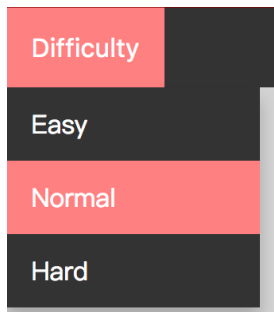


两页共用一个css， 我取好的什么classname 就别改了。

第二页js的要求是：

Difficulty - this contains a SECOND unordered list. When hovered over the Difficulty button will show a submenu of the three difficulty options (Easy, Normal, Hard). The currently selected difficulty is underlined and has a different color/background color. Clicking one of the unselected difficulties will select that difficulty and start a new game with that difficulty. Clicking the selected difficulty will NOT restart the game

第二页的nav bar 的那个difficulty是选难度的， 第一页传进来的难度为默认难度， 要underline,然后背景颜色不同。另外难度也可以在这页选， 选中的要underline 然后背景颜色不同



下拉框长这样， 这是还没加js前的样子。

这次大作业基本上就是结合上次写的猜词游戏。如果你还有空， 第二页里面还需要很多东西。

The page will have the following areas that you can position and style as you prefer, remembering the best practices:

- A place to type your guess, along with a button to submit it.
- A place to list previous guesses, along with the number of correct letters AND the number of exactly correct letter matches
 - A letter matches if it is present anywhere in the word, and does not exceed the number of such letters
 - A letter is an exact match if it is present in the secret word IN THE SAME POSITION
 - These matches are case insensitive

- Example: If the secret word was 'TREES', than 'BEERS' will have 4 correct letters (REES), and 2 exactly matching (__E_S)
- A message area to give messages to the user.
- An area to list the sorted word list for the current difficulty (defaults to Normal, regardless of choice on Default Page)
- A game status area that includes the current difficulty, the necessary word size, and the number of guesses currently made

如果你想看英文原版要求，就在这里， 比较清楚



exam-
instructions.md