





SALES DASHBOARD 2023



SALES QUANTITY

 **0.21M**

REVENUE

 **34.5M**


MONTH

- ☐ Select all
- ☐ April
- ☐ August
- ☐ December
- ☐ February
- ☐ January
- ☐ July
- ☐ June
- ☐ March
- ☐ May
- ☐ November
- ☐ October

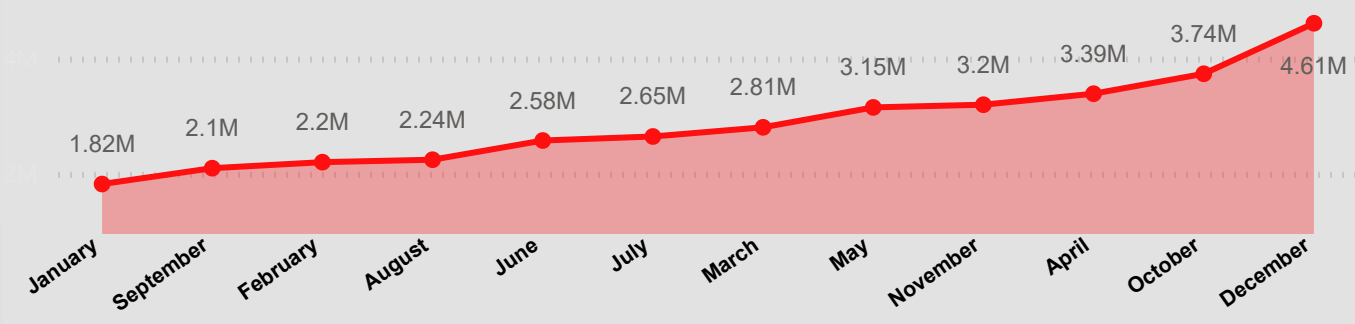
DAY

- Friday
- Monday
- Saturday
- Sunday
- Thursday
- Tuesday
- Wednesday

CITY

All 

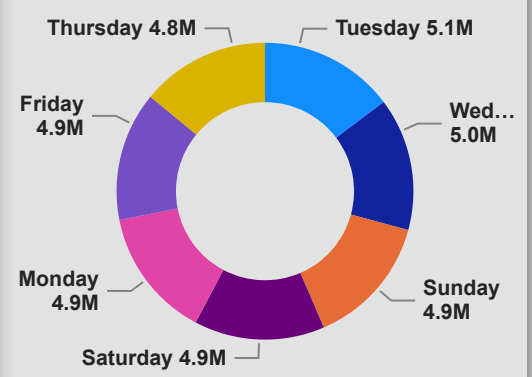
Sales by Month



Top 5 Cities By Sales



Weekly Sales



Top 10 Product By Total Sales



Top 5 Best Selling Product

