

# ROAD ACCIDENT ANALYSIS

Total CY Casualties

195.7K  
-11.9%

Total CY Casualties

144.4K  
11.7%

CY Fatal Casualties

2.9K  
-33.3%

CY Serious Casualties

27.0K  
-16.2%

CY Slight Casualties

165.8K  
-10.6%

## CASUALTIES BY VEHICLE TYPE



AGRICULTU...  
399



BIKE  
15610



BUS  
6573



CAR  
155804

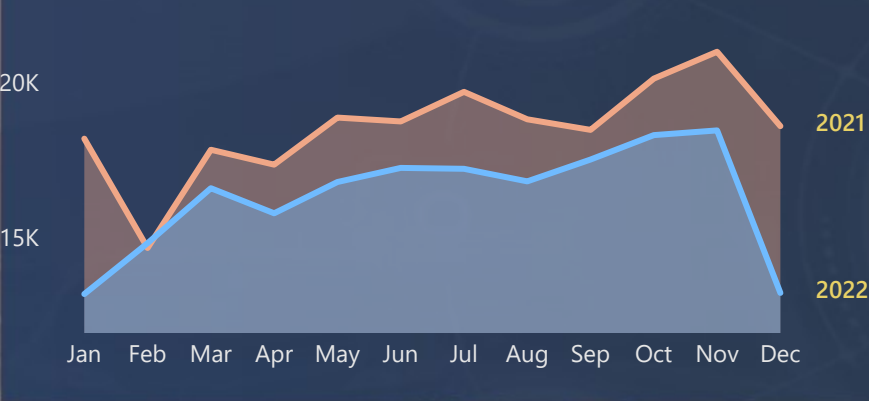


OTHER GRO...  
1446

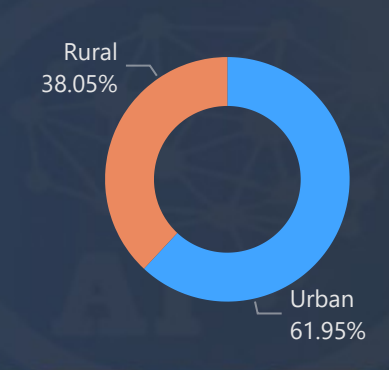


VAN  
15905

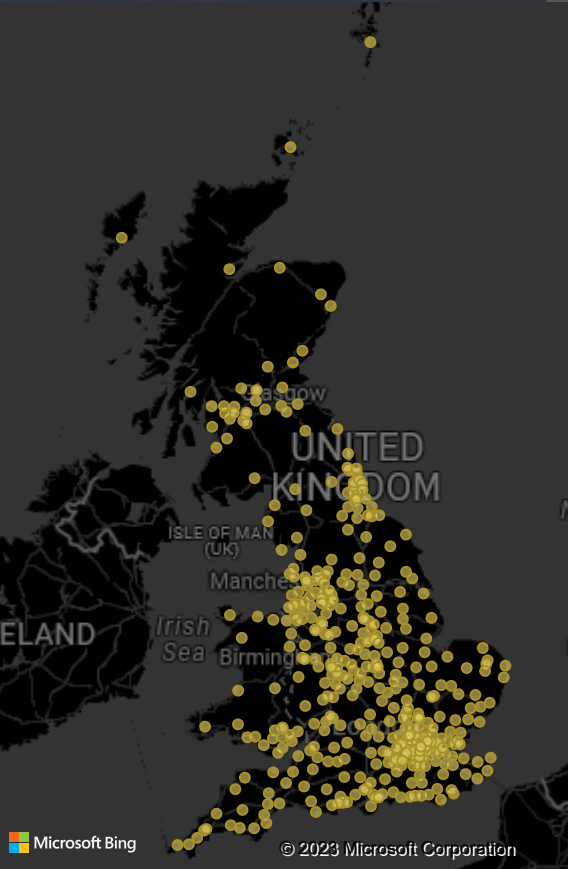
## CY Casualties vs PY Casualties Monthly Trend



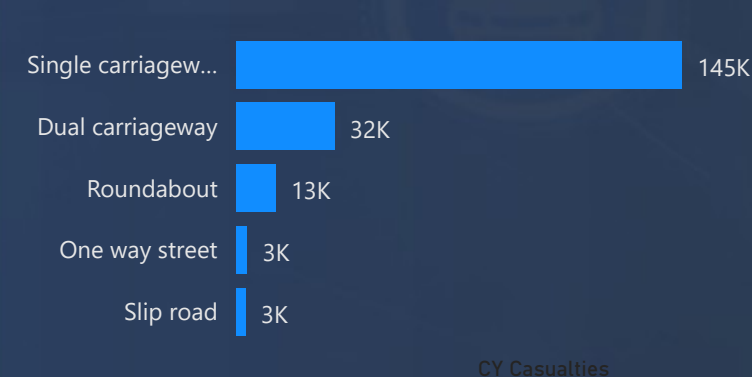
## CY Casualties by Urban/Rural Area



## Casualties By Location



## CY Casualties by Road Type



## CY Casualties by Light Conditions

