



city

All

month

All

Property-Name

All

Platform

All

Revenue



Booking



KPI



Revenue

2bn

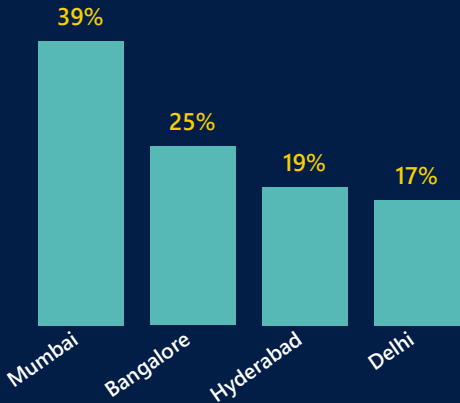
Avg Rating

3.62

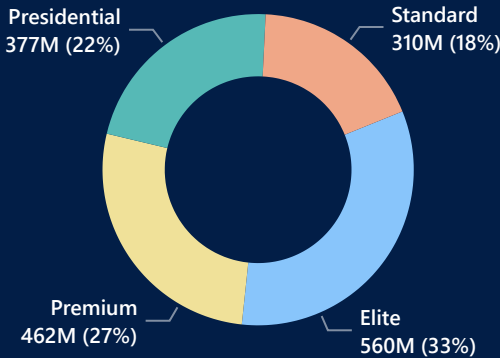
Occupancy%

57.87%


revenue contribution % by city



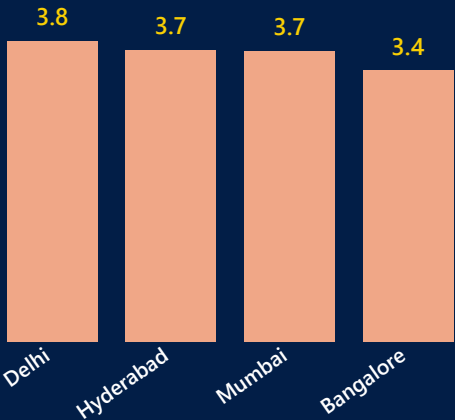
Revenue by room\_class



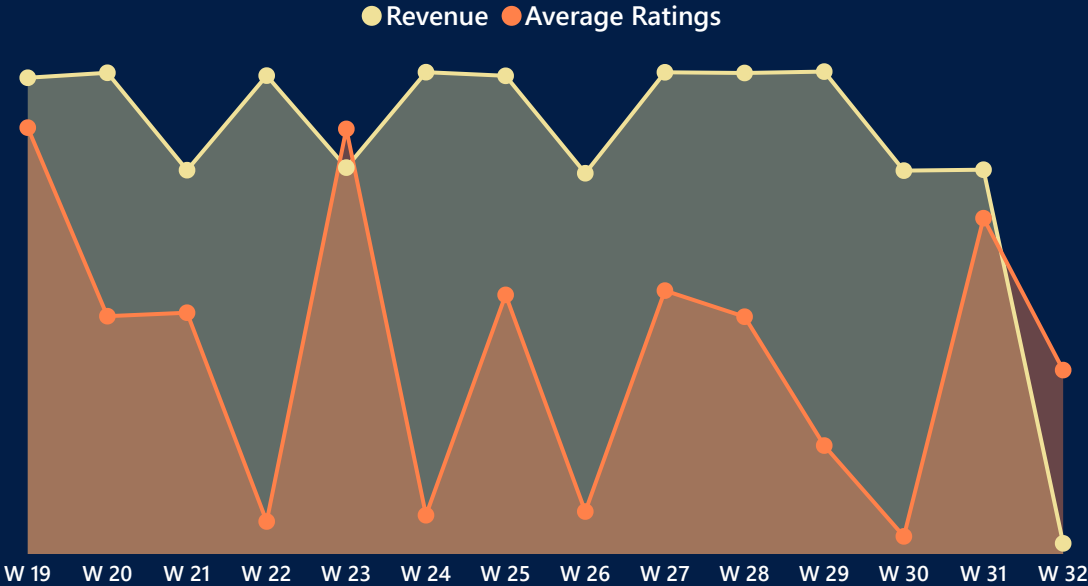
Revenue by property\_name



Average Ratings by city



Weekly Trend(Revenue & Rating)



property_name	Revenue	Bookings	Occupancy%	cancellatio...	Average Ratings
Atliq Exotica	320M	23441	57.26%	24.4%	3.62
Atliq Palace	304M	23625	60.00%	25.2%	3.75
Atliq City	286M	23323	59.51%	24.9%	3.69
Atliq Blu	261M	21795	62.02%	24.7%	3.96
Atliq Bay	260M	21389	58.41%	24.8%	3.71
Atliq Grand	212M	17035	52.60%	25.1%	3.10
Atliq	66M	3982	44.62%	24.8%	2.29



## AtliQ Hospitality Analysis

city  
All

month  
All

Property-Name  
All

Platform  
All



### Revenue



### Booking



### KPI



Revenue

2bn

Total Booking

135K

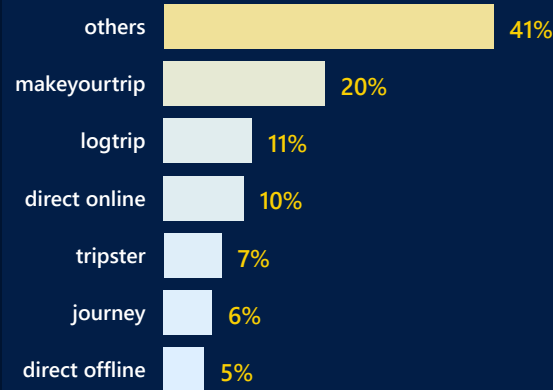
Total Capacity

233K

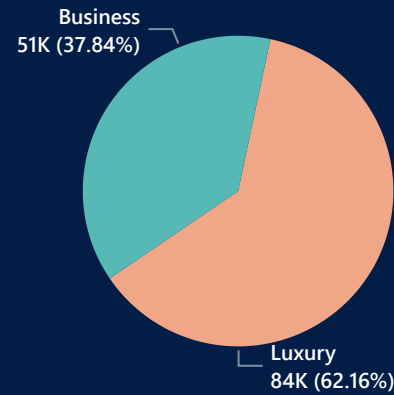
Successfull Booking

135K


### Booking Contribution% by platform



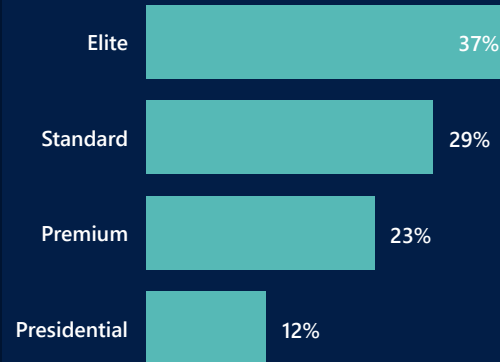
### Total successfull Bookings by category



### Occupancy% by city

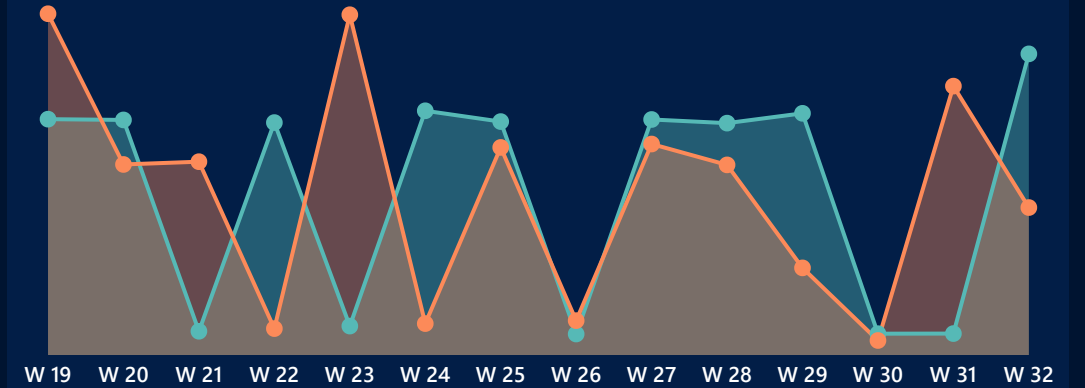


### Booking contribution % by room\_class



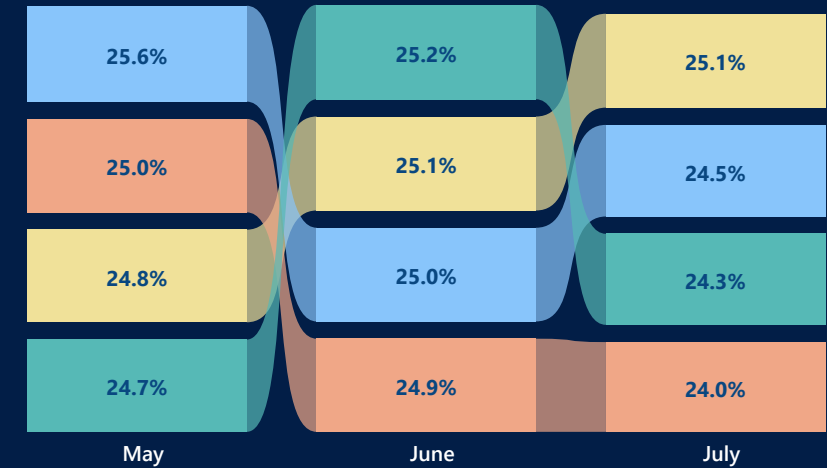
### Weekly Trend(Occupancy% & Rating)

● Occupancy% ● Average Ratings



### Cancellation% by Month and city

● Bangalore ● Delhi ● Hyderabad ● Mumbai





AtliQ Hospitality Analysis

city

All

month

All

Property-Name

All

Platform

All

Revenue



Booking



KPI



ADR

12.70K

RevPer

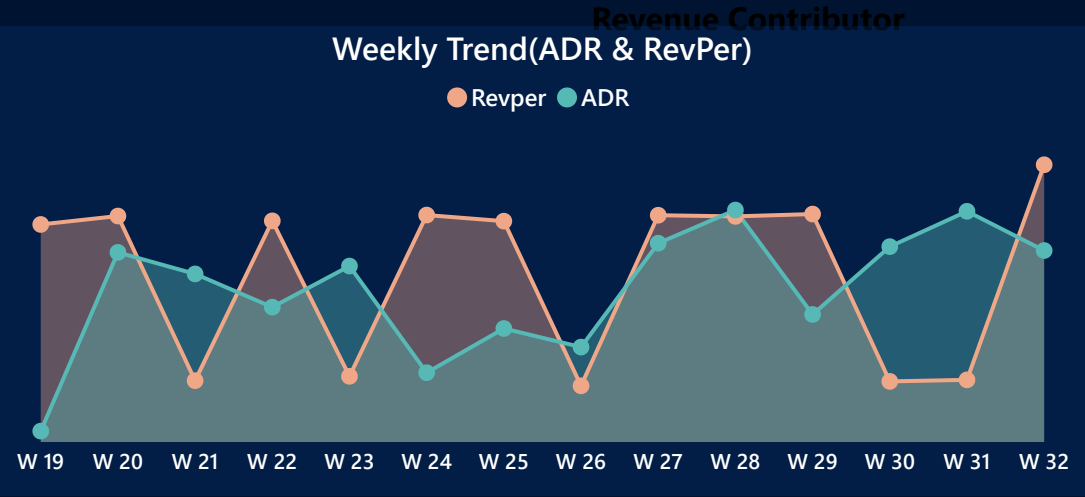


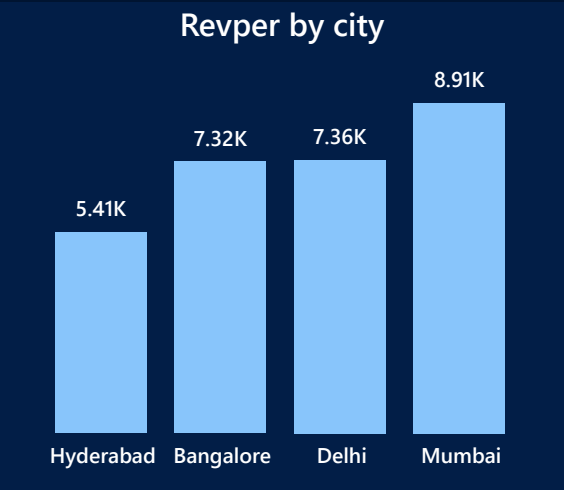
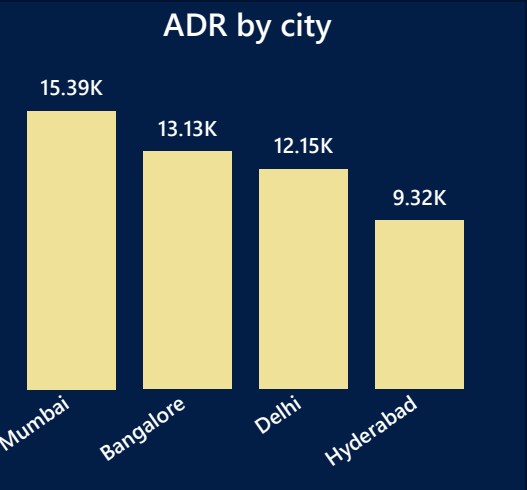
7.35K

Cancellation %

24.8%

Total Cancellation

33K



day_type	ADR	Revper	Occupancy%	cancellati...	Revenue	Booking %
Weekday	12.68K	7,101.15	55.99%	25.0%	1185M	55.99%
Weekend	12.73K	7,971.63	62.64%	24.5%	524M	62.64%

property_name	ADR	Revper	Occupa...	cancellation %	Booking %
Atliq Exotica	13,664.62	7,823.95	57.26%	24.4%	57.26%
Atliq Palace	12,871.19	7,722.52	60.00%	25.2%	60.00%
Atliq Blu	11,968.59	7,422.48	62.02%	24.7%	62.02%
Atliq Seasons	16,606.10	7,409.85	44.62%	24.8%	44.62%
Atliq City	12,254.51	7,292.61	59.51%	24.9%	59.51%
Atliq Bay	12,158.17	7,102.12	58.41%	24.8%	58.41%
Atliq Grands	12,417.54	6,532.01	52.60%	25.1%	52.60%