

Dashboard

Performance Analytics Kimia Farma Business Year 2020-2023

Nett Profit
91,2 M

Nett Sales
321,2 M

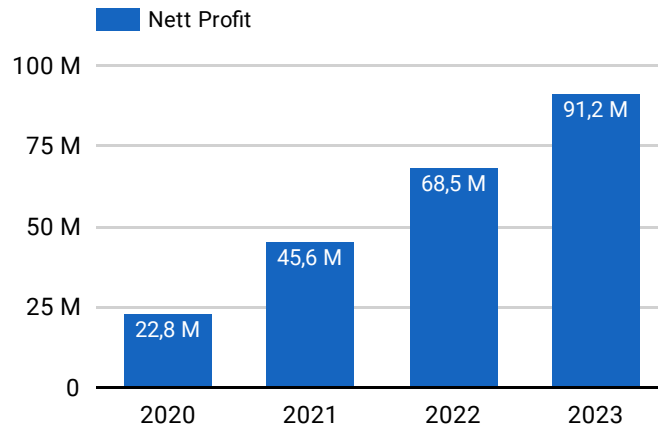
Rating Branch
4,45

Pilih rentang tanggal

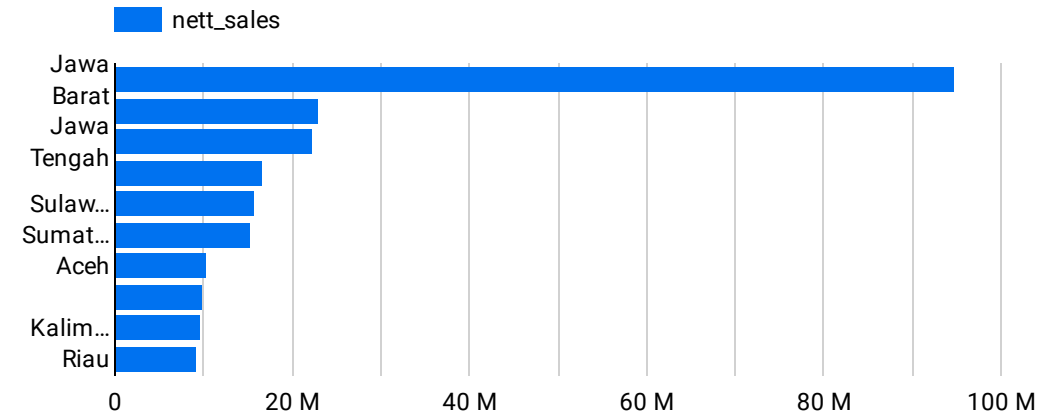
Province

City

Income from Year to Year:



Top 10 Nett Sales of Regional Branches

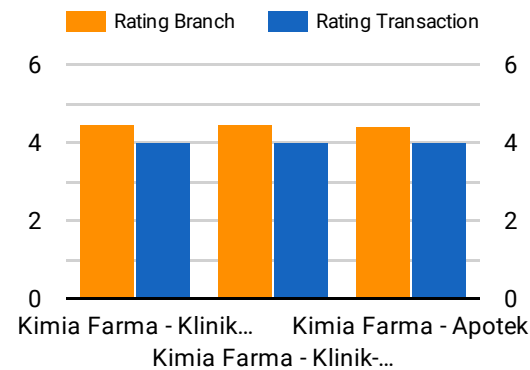


Top 10 Transaction of Regional Branches

	Province	Branch	Total Tr...
1.	Jawa Barat	Kimia Farma - Apotek	71.508
2.	Jawa Barat	Kimia Farma - Klinik-Apot...	69.874
3.	Jawa Barat	Kimia Farma - Klinik & Ap...	57.341
4.	Jawa Tengah	Kimia Farma - Klinik-Apot...	17.567
5.	Sumatera Utara	Kimia Farma - Klinik-Apot...	17.561
6.	Sumatera Utara	Kimia Farma - Apotek	16.903
7.	Jawa Timur	Kimia Farma - Klinik & Ap...	15.684
8.	Jawa Tengah	Kimia Farma - Klinik & Ap...	15.640
9.	Sumatera Utara	Kimia Farma - Klinik & Ap...	13.714
10.	Sulawesi Utara	Kimia Farma - Klinik-Apot...	13.706

1 - 93 / 93

Rating Branch and Transaction



Indonesia's Geo Map for Total Profit (Each Province)



nett_profit 572.948.490 26.940.703.195,15