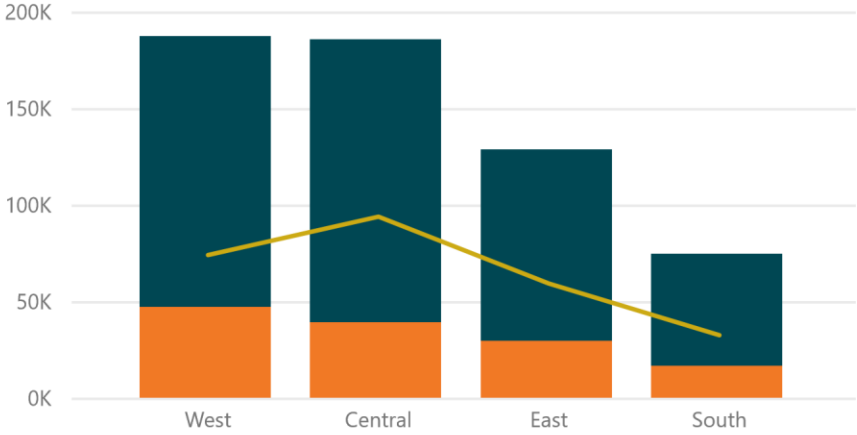


TOTAL SALES AND PROFIT IN COFFEE AND DE CAF

Sum of Marketing, Sum of Margin and TotalProfit by Location.Market

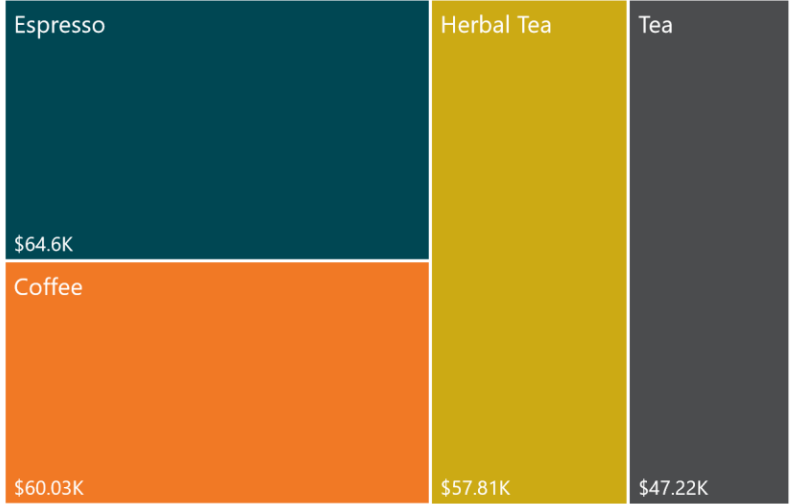
Sum of Marketing Sum of Margin TotalProfit



Sum of Inventory by Product.Type

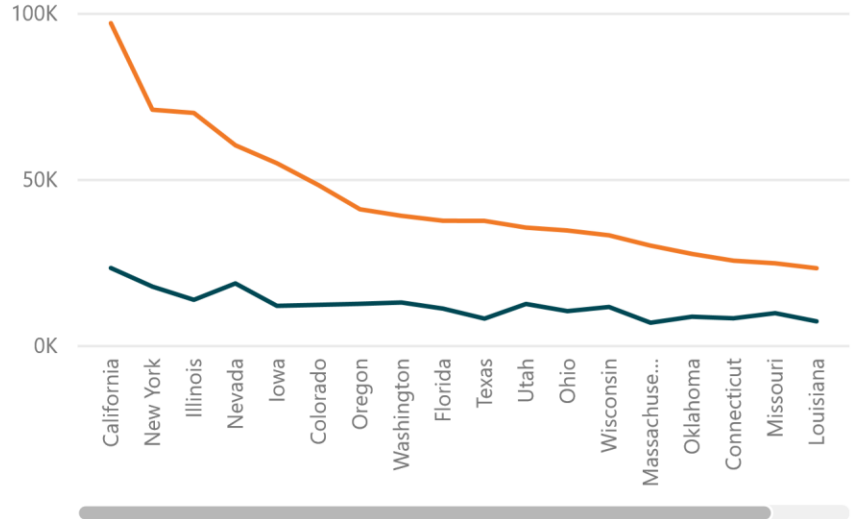
Regular Decaf

Sum of TotalExpenses and Total Sales by Product.ProductType



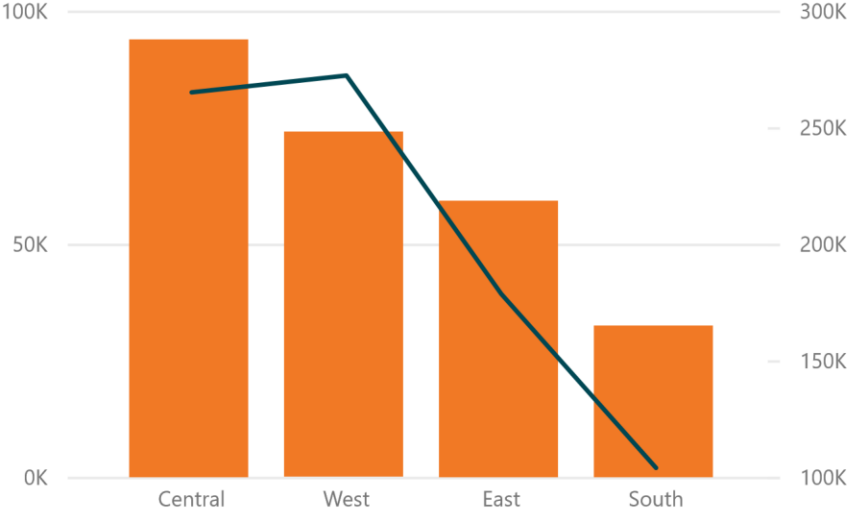
Total Sales and Sum of TotalExpenses by Location.State

Total Sales Sum of TotalExpenses




TotalProfit and Total Sales by Location.Market

TotalProfit Total Sales



Location.Market

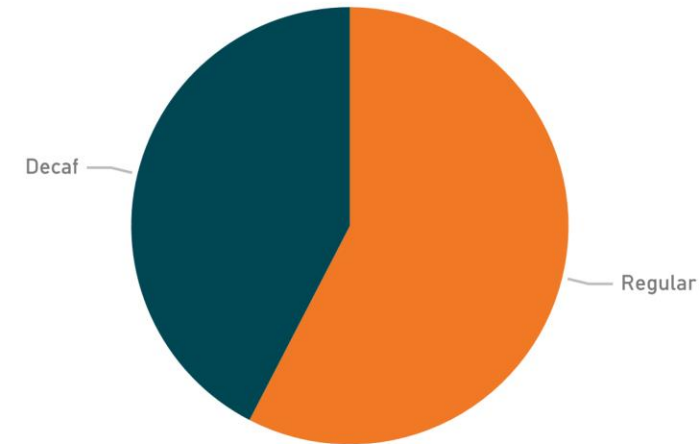


Product.Product	TotalProfit
Regular Espresso	10065
Mint	6154
Lemon	29869
Green Tea	-231
Earl Grey	24164
Decaf Irish Cream	13989
Decaf Espresso	29502
Darjeeling	29053
Columbian	55804
Chamomile	27231
Caffe Mocha	17678
Caffe Latte	11375
Amaretto	4890
Total	259543

Total Sales and Sum of Profit by Product.Product



Total Sales by Product.Type



Sum of Sales and Sum of Profit by Location.State



Total Profit by Location.MarketSize

