

Overview of the state of educational facilities in Nigeria

Year

- ☐ 2009
☐ 2010
☐ 2011
☐ 2012

Total number of schools

98.56K

Average number of students/sch

317.45

Total number of classrooms

804.30K

Total number of students

31.29M

Total number of teachers

1.11M

Overview

facility

Students

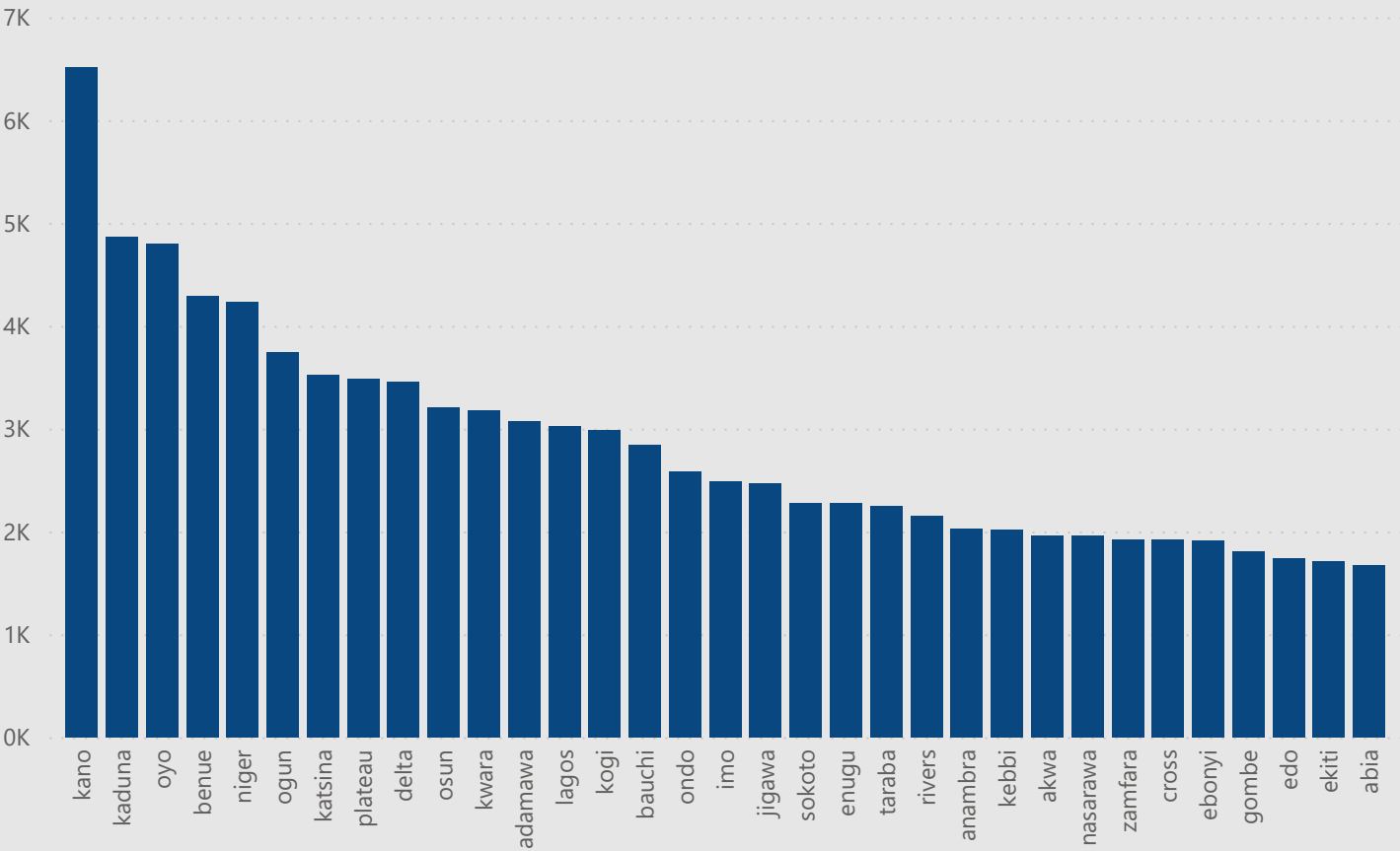
Teachers

state	Total_nu_students	Total_num_of_tchrs
kano	2526948.00	61708.00
oyo	1687849.00	58666.00
kaduna	1589543.00	50708.00
katsina	1587824.00	30565.00
akwa	1295808.00	28041.00
lagos	1168313.00	48793.00
plateau	1092679.00	34270.00
imo	1043978.00	28257.00
delta	1040866.00	56279.00
niger	1009591.00	43585.00
benue	988651.00	36009.00
ogun	981495.00	49542.00
adamawa	929193.00	37473.00
anambra	858371.00	26889.00
bauchi	850398.00	20616.00
ondo	843213.00	34970.00
jigawa	831603.00	18120.00
osun	795984.00	33604.00
sokoto	754058.00	17337.00
ebonyi	749688.00	21493.00
kogi	731164.00	29093.00
taraba	666930.00	23241.00
cross	623050.00	28174.00
kwara	615038.00	38047.00
enugu	594637.00	28409.00
Total	31286737.00	1111389.00

Total_nu_students and Total_num_of_tchrs by management



Total number of schools by state



Facility Overview

Year

2009

2010

2011

2012

Total number of schools

98.56K

Total sch with phcn

24.63K

Tota sch with chalkboard each

46.08K

Total sch with improved water

37.39K

Tota schools with improved sanitation

45.29K

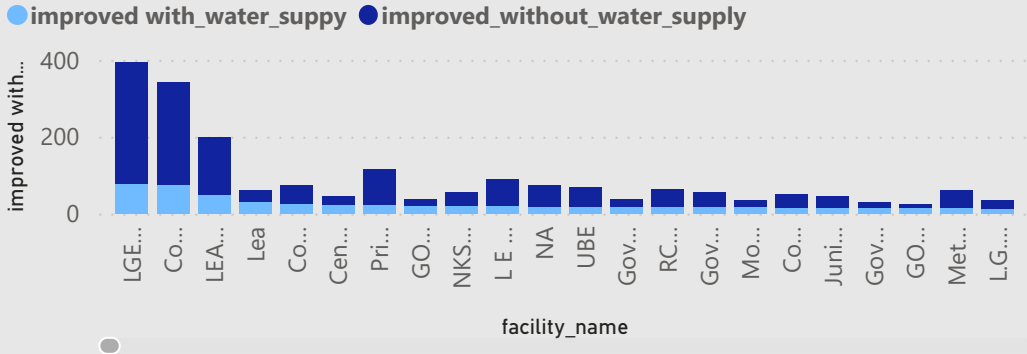
Overview

facility

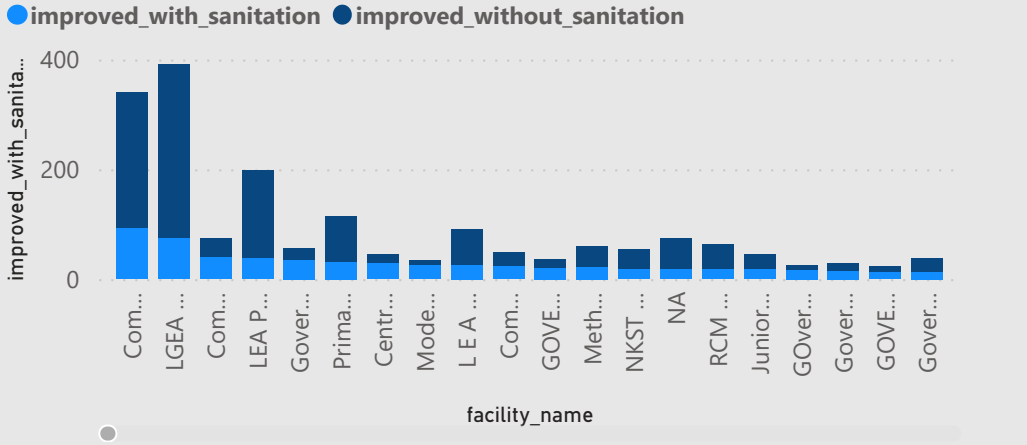
Students

Teachers

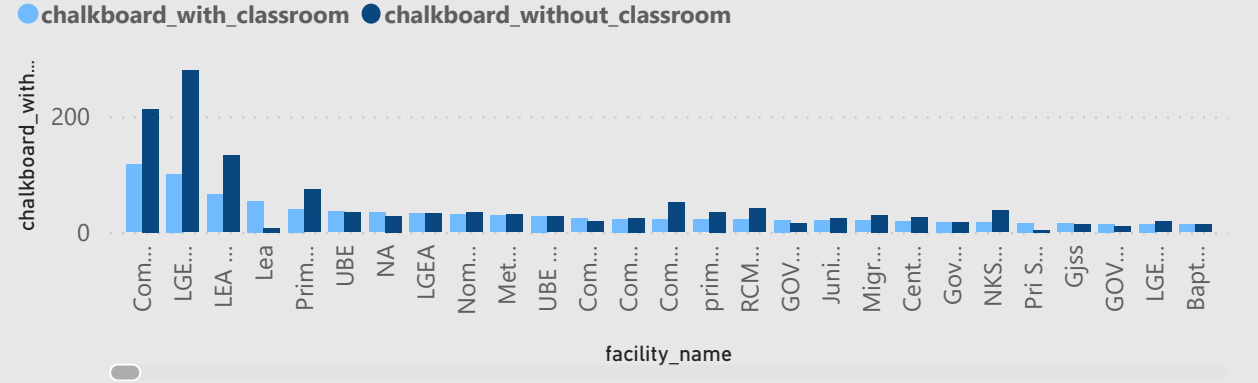
improved_with_water_suppy and improved_without_water_suppy by facility_name



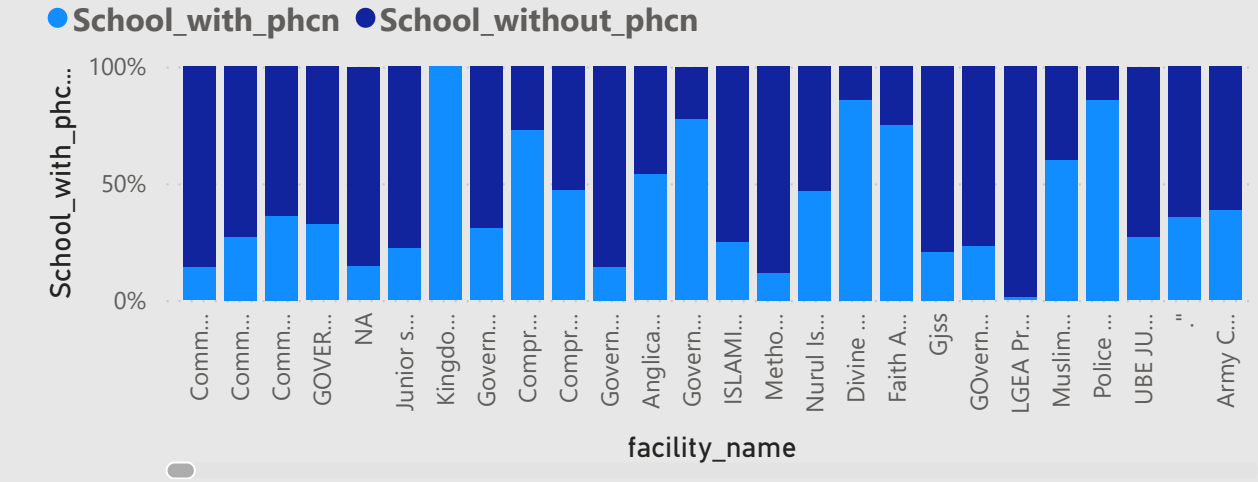
improved_with_sanitation and improved_without_sanitation by facility_name



chalkboard_with_classroom and chalkboard_without_classroom by facility_name



School_with_phcn and School_without_phcn by facility_name



Students Overview



17.69M

Total_num_students_male

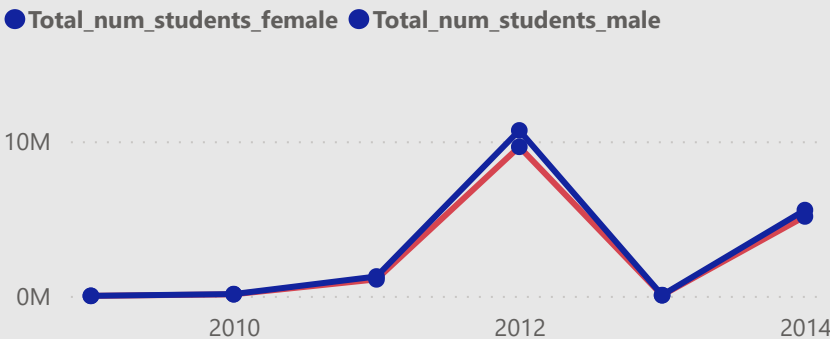


16.00M

Total_num_students_female

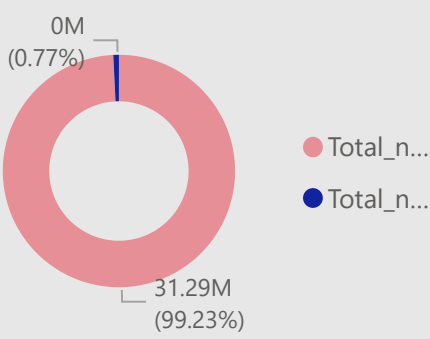
Overview

Total_num_students_female and Total_num_students_male by Year

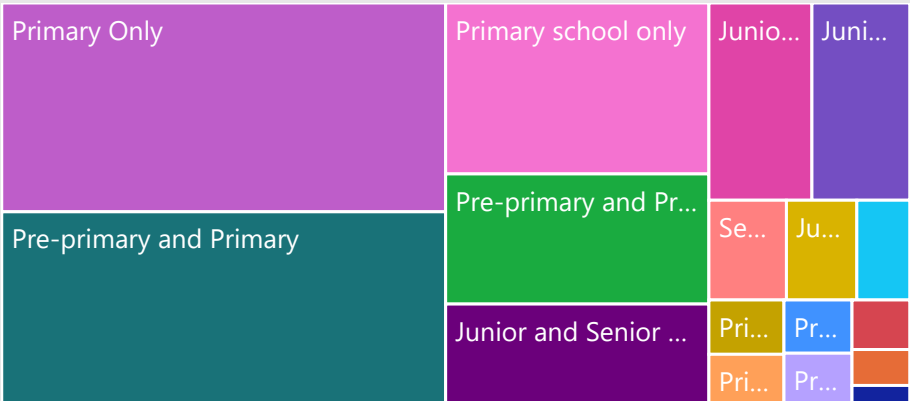


facility

Total_nu_students and Total_num_toilets

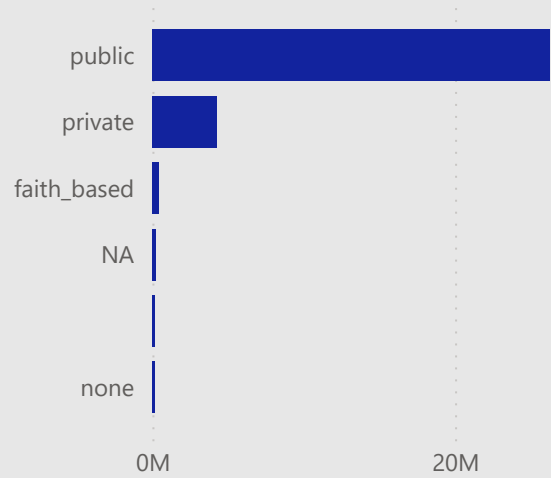


Total_nu_students by facility_type_display



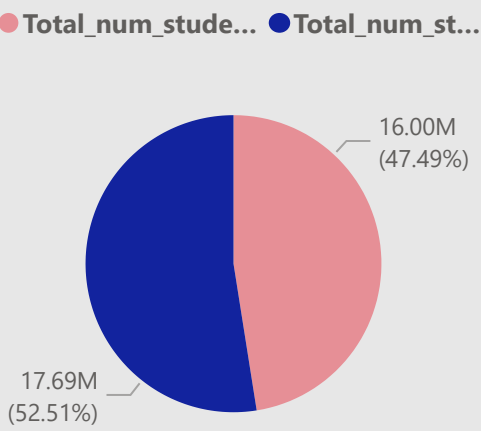
Students

Total_nu_students by management

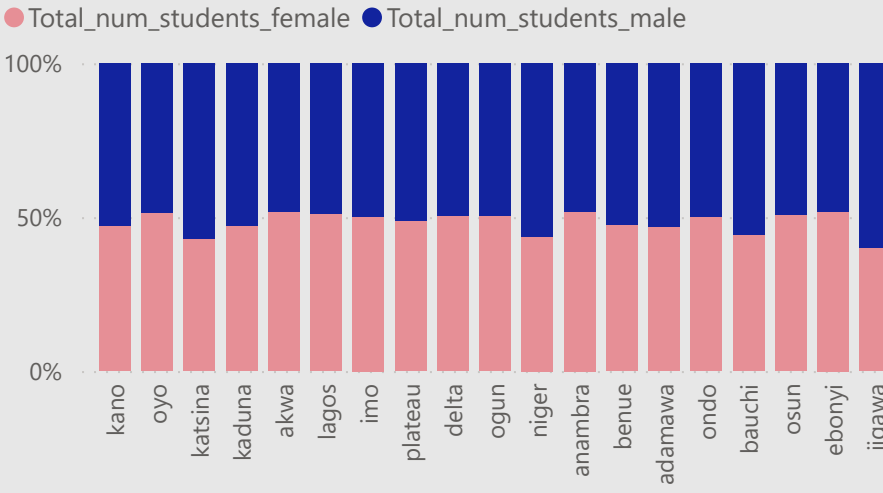


Teachers

Total_num_students_female and Total_num_students_male



Total_num_students_female and Total_num_students_male by state



Teachers Overview

Total teachers with nce Total teachers fulltime Total number of female teachers Total number of male teachers Total number of teachers

667K

1M

567K

543K

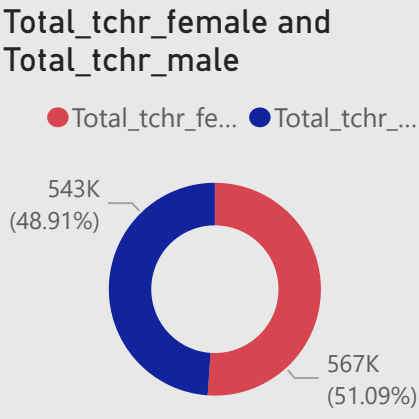
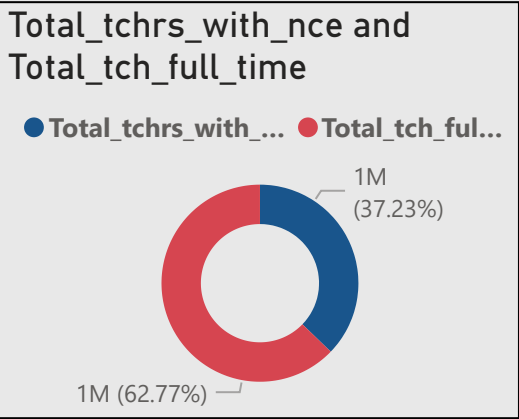
1.11M

Overview

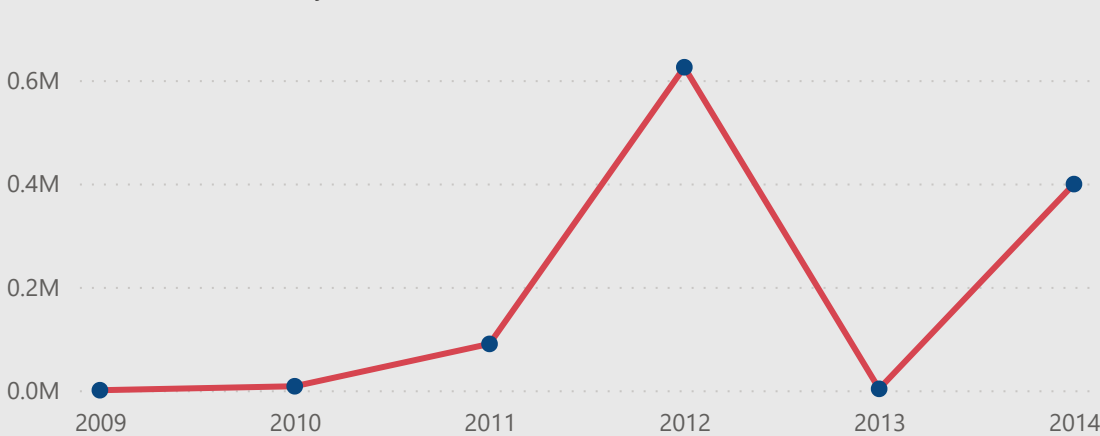
facility

Students

Teachers



Total_tch_full_time by Year



Total_tch_full_time and Total_tchrs_with_nce by state

