
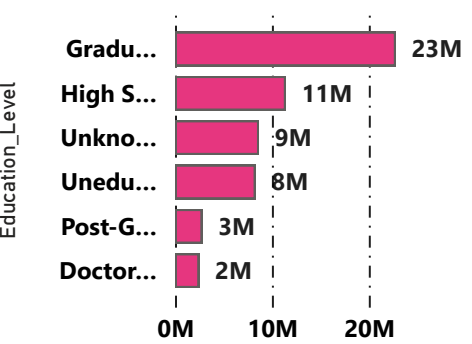


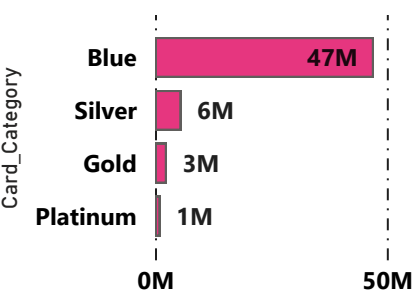
CREDIT CARD TRANSATION REPORT



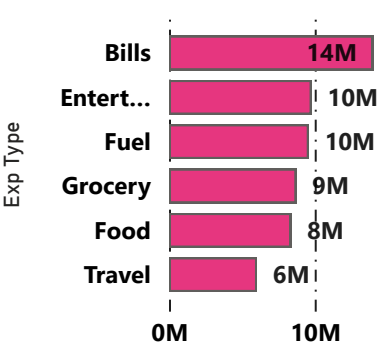
REVENUE BY Education



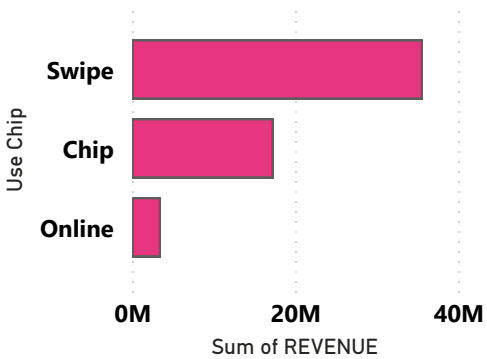
REVENUE BY CARD_CATAGORY



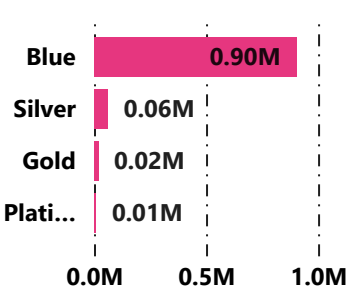
REVENUE BY EXP



REVENUE BY CHIP

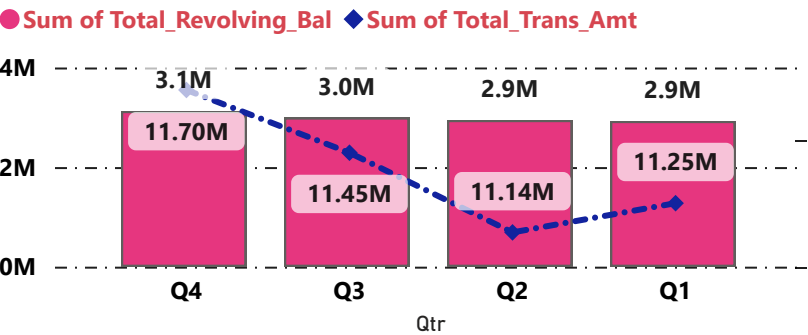


REVENUE BY CARDS CAT



Card_Category	Sum of REVENUE	Sum of Interest_Earned	Sum of Annual_Fees
Blue	47188612	66,14,172.62	2733690
Silver	5659109	8,21,922.98	189590
Gold	2533682	3,84,755.16	57565
Platinum	1135608	1,61,629.05	20665
Total	56517011	79,82,479.81	3001510

REVENUE by Qrt


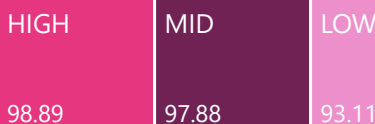


INTREST
7.98M

TRANSATIO
N AMOUNT
46M

REVENUE
57M

TRANSATIO
N COUNT
667K



CREDIT CARD CUSTOMER REPORT

INTREST
7.98M

REVENUE
57M

INCOME
588M

REVIEW
3.19

M

31M

F

26M

HIGH

98.89

MID

97.88

LOW

93.11

Week_Start_Date

All

Q4

Q3

Q2

Q1

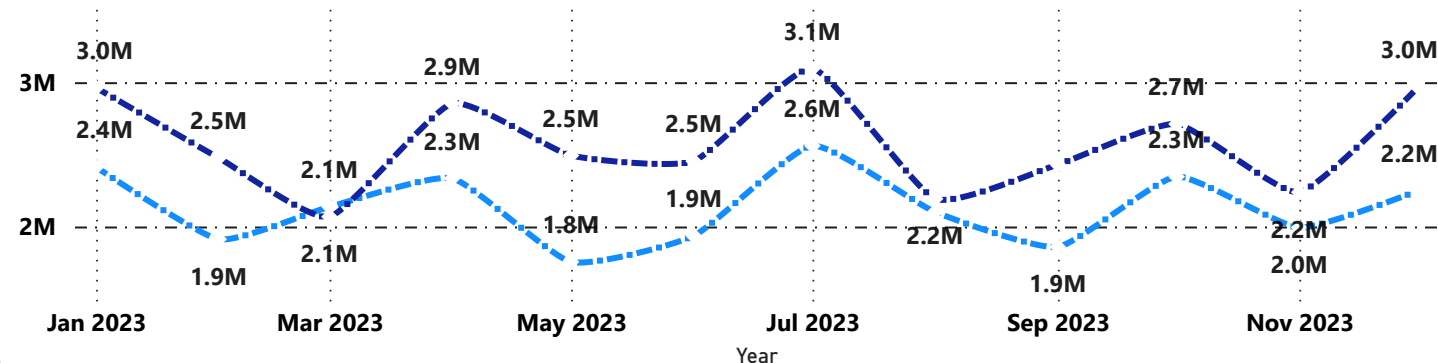
Platinum

Blue

Silver

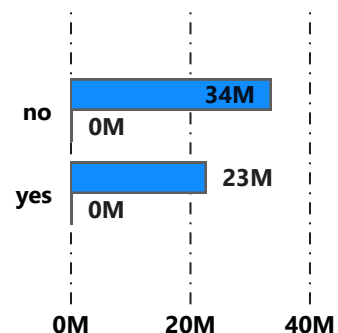
Gold

REVENUE PER WEEK BY GENDER

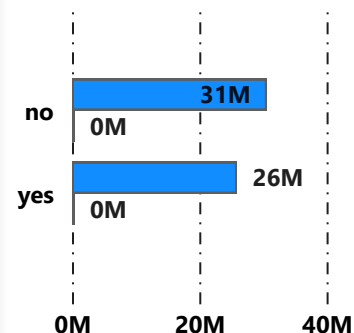


Customer_Job	Sum of REVENUE	Sum of Income
Businessman	17697472	1903504
White-collar	10283124	1056184
Selfemployed	8542826	776599
Total	56517011	5875997

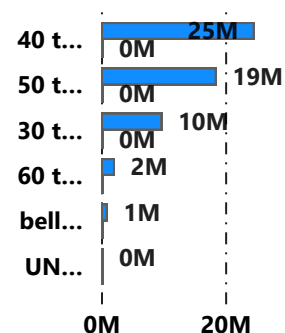
REVENUE BY CAR OWNER




REVENUE BY HOUSE OWNER



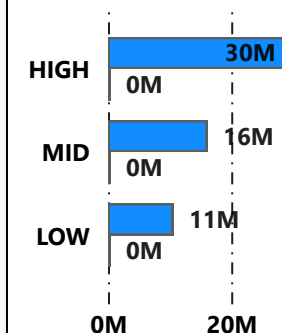
REVENUE BY AGE GROUP



REVENUE BY EDUCATION



REVENUE BASE ON INCOME



REVENUE BY STATE

