

HR ANALYTICS DASHBOARD

Education
Multiple values

Employee Count

882.0

Attrition count

150.0

Active employee

732.0

Attrition rate

17.01%

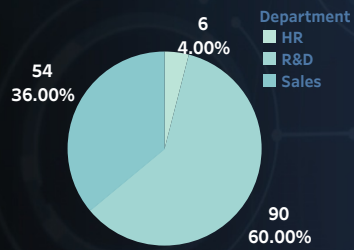
Avg. Age

36.7

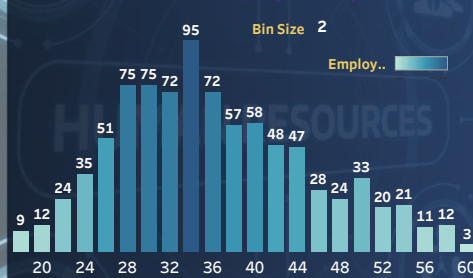
Attrition By
Gender

Female 67
Male 87

DEPT Wise Attrition




NO Of EMP By Age Groups



Job Satisfaction Raiting

Job Role	Job Satisfaction				Gran..
	1	2	3	4	
Healthcare Repr..	18	10	26	26	80
Human Resources	8	11	8	9	36
Laboratory Tech..	35	30	55	54	174
Manager	11	10	15	19	55
Manufacturing D..	9	19	25	20	73
Research Director	7	9	18	13	47
Research Scienti..	32	27	52	67	178
Sales Executive	40	35	49	70	194
Sales Represent..	10	11	13	11	45
Grand Total	170	162	261	289	882

Education Filed Wise Attrition



Attrition BY Gender On Different Group

