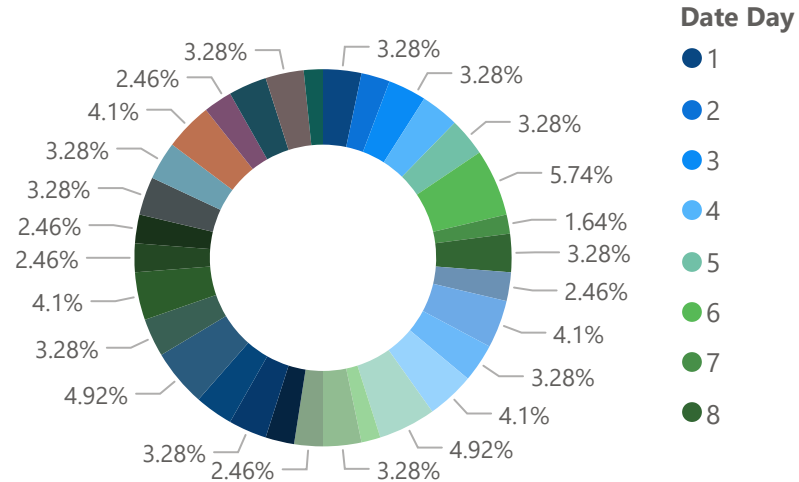


# AQI WORLD

## COUNTRY NAME

- ☐ Albania
- ☒ Algeria
- ☐ Andorra
- ☐ Angola
- ☐ Argentina
- ☐ Armenia
- ☐ Australia
- ☐ Austria
- ☐ Azerbaijan
- ☐ Bahrain
- ☐ Bangladesh
- ☐ Belarus
- ☐ Belgium
- ☐ Belize
- ☐ Bermuda
- ☐ Bolivia
- ☐ Bosnia and Herzeg...
- ☐ Brazil
- ☐ Brunei

## Count of Date by Day



## Count of Status by Country and AQI Value

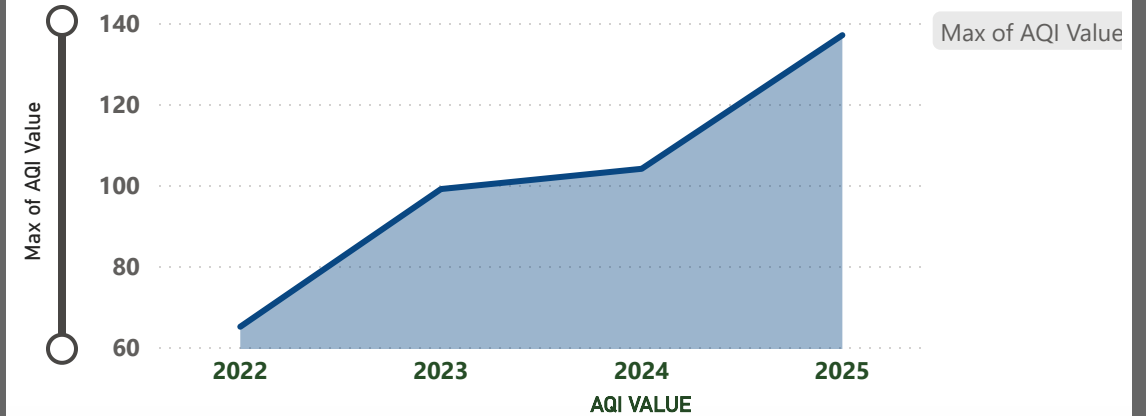


Average of NO (ug/m3)

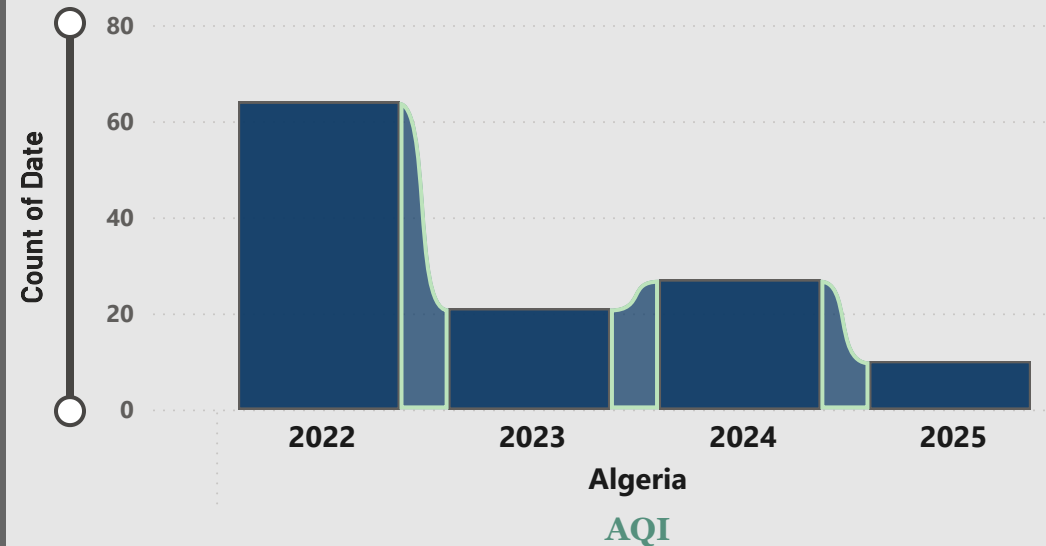
14.66

compare  
benzene  
(ug/m3)  
versus  
ws

## Max of AQI Value by Year



## Count of Date by Country and Year



# AIR QUALITY INDEXING IN INDIA

CITY

Ahmedabad

Aizawl

Amaravati

Amritsar

Bengaluru

Bhopal

Brajrajnagar

Chandigarh

Chennai

Coimbatore

Delhi

Ernakulam

Gurugram

Guwahati

Hyderabad

Jaipur

Jorapokhar

Kolkata

Lucknow

Mumbai

Patna

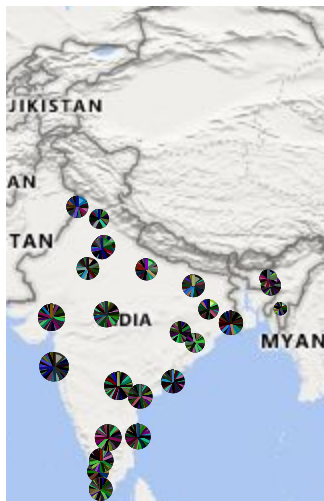
Shillong

Count of City

25

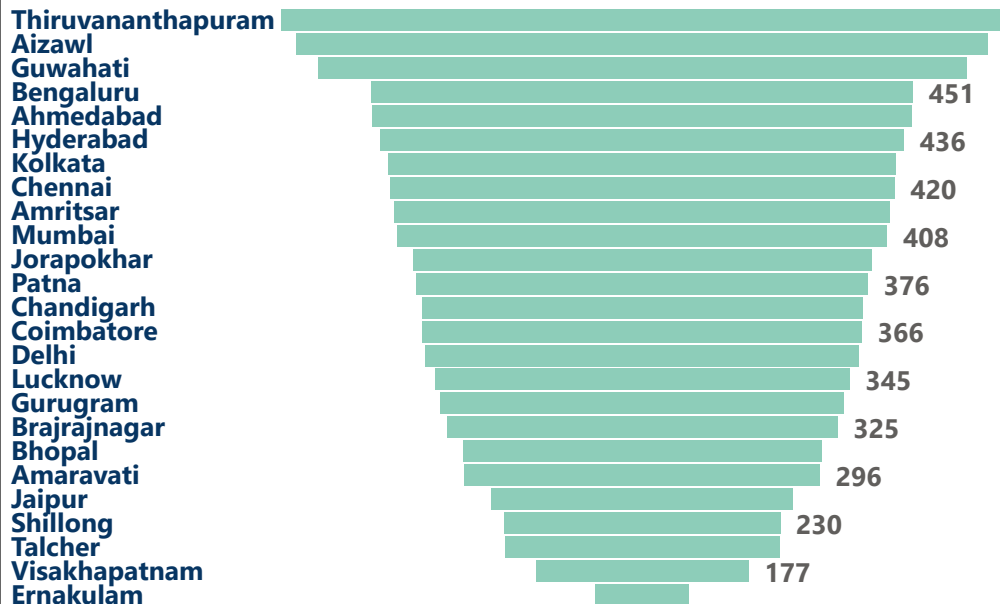
First DATE, Average of  
NH3, Average of  
O2\_LEBEL and Max o...

C... 180.24 181.91

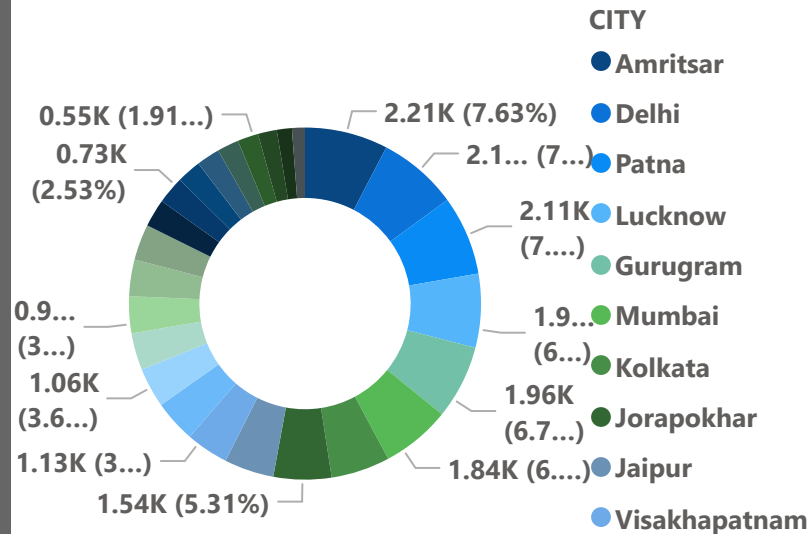


© 2025 NavInfo, © 2025  
TomTom, © 2025 Microsoft  
Corporation, © OpenStreetMap

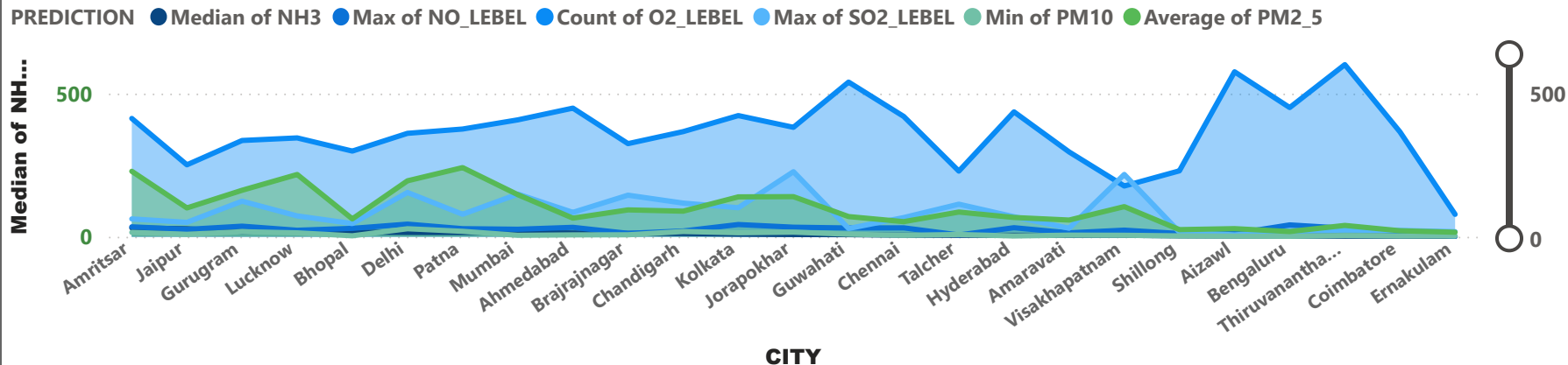
Count of CITY and Sum of CO2\_LEBEL by CITY



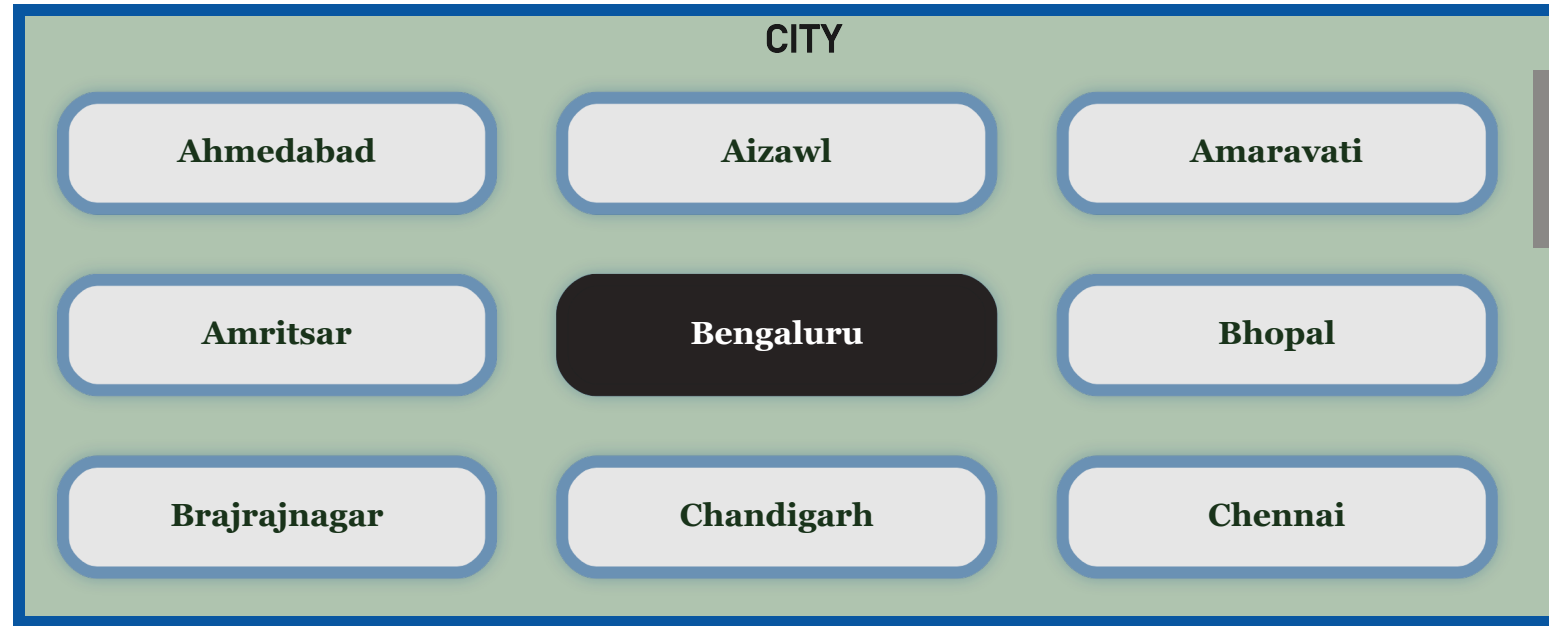
Average of CO2\_LEBEL by CITY



Median of NH3, Max of NO\_LEBEL, Count of O2\_LEBEL, Max of SO2\_LEBEL, Min of PM10 and Average of PM2\_5 by CITY



## India City Wise Temperature Check



### chake the co2 lebel

CITY	DATE	Average of CO2_LEBEL
Bengaluru	01-04-2022	2,483.37
Bengaluru	01-04-2023	1,455.31
Bengaluru	01-06-2021	333.79
Bengaluru	01-06-2022	634.19
Bengaluru	01-07-2021	614.17
Bengaluru	01-07-2022	307.08
Bengaluru	01-08-2021	226.97
Bengaluru	01-08-2022	687.60
Bengaluru	01-09-2021	423.91
Bengaluru	01-10-2021	894.55
Bengaluru	01-10-2022	333.77
<b>Total</b>		<b>576.50</b>

### Maximum co2 lebel chake

CITY	DATE	Max of CO2_LEBEL
Bengaluru	01-04-2022	2,483.37
Bengaluru	01-04-2023	1,455.31
Bengaluru	01-06-2021	333.79
Bengaluru	01-06-2022	634.19
Bengaluru	01-07-2021	614.17
Bengaluru	01-07-2022	307.08
Bengaluru	01-08-2021	226.97
Bengaluru	01-08-2022	687.60
<b>Total</b>		<b>2,483.37</b>

### No2 lebel chake

CITY	DATE	Average of NO2_LEBEL
Bengaluru	01-04-2022	91.85
Bengaluru	01-04-2023	71.29
Bengaluru	01-06-2021	10.03
Bengaluru	01-06-2022	26.73
Bengaluru	01-07-2021	28.10
Bengaluru	01-07-2022	9.34
Bengaluru	01-08-2021	5.74
Bengaluru	01-08-2022	20.91
Bengaluru	01-09-2021	19.19
Bengaluru	01-10-2021	27.08
Bengaluru	01-10-2022	11.14
<b>Total</b>		<b>21.28</b>