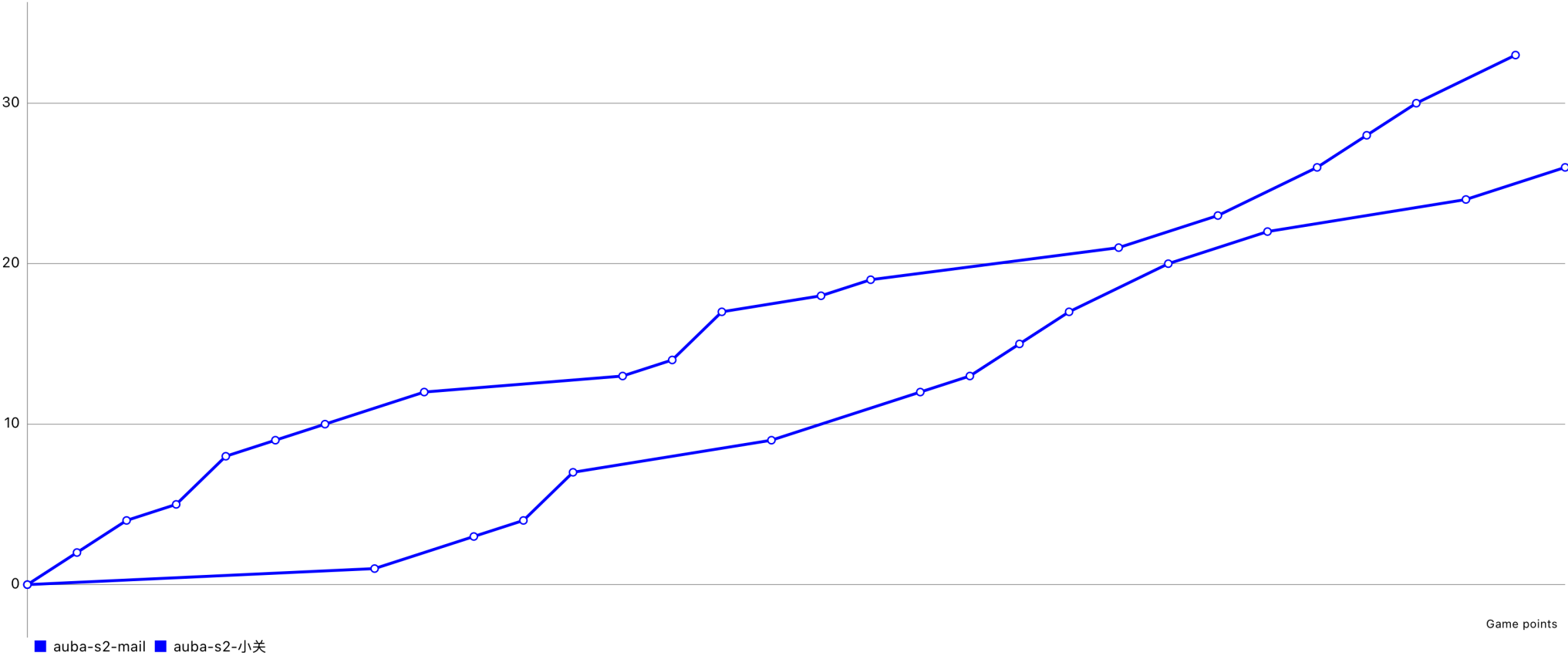


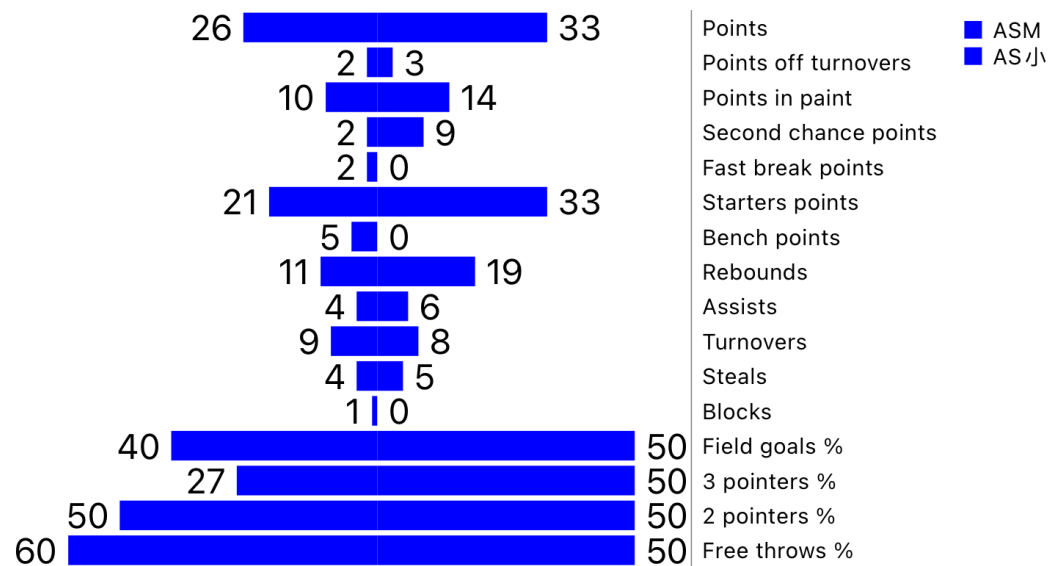
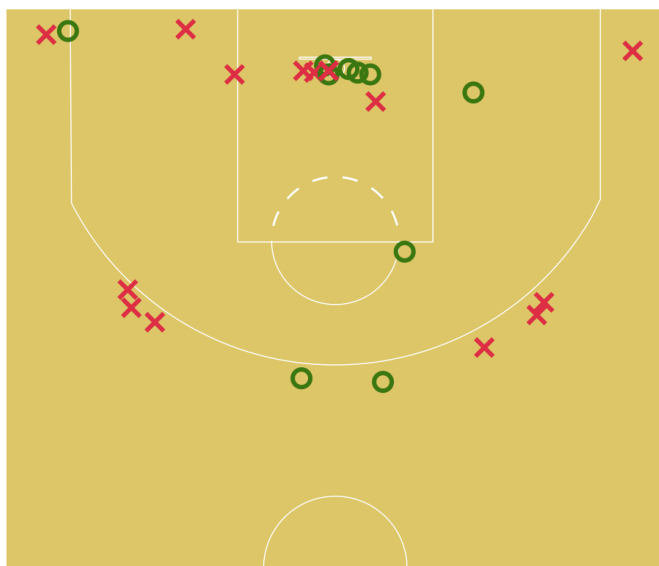
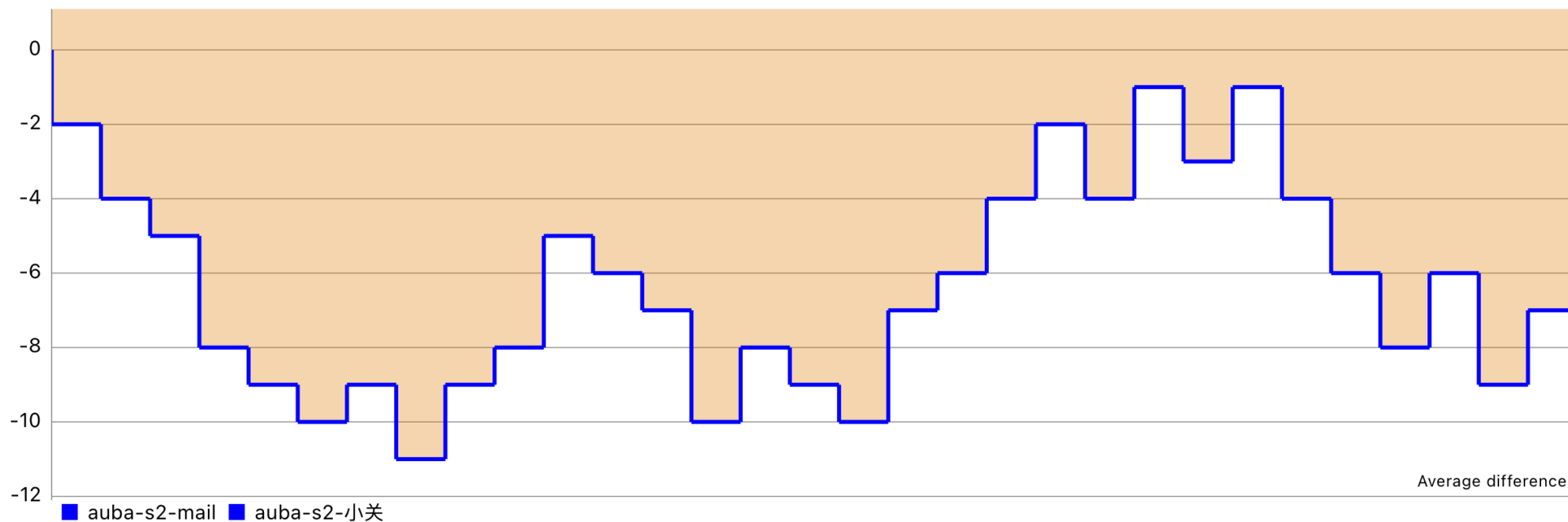
aubas2-mail (26) vs (33) auba-s2-小关

Game report (Oct 28, 2025)



Basketball  
Stats Assistant





Points	Q1	Q2	Total
aubas2-mail	13	13	26
aubas2-小关	19	14	33

Possessions	Q1	Q2	Total
aubas2-mail	14	18	32
aubas2-小关	15	17	32

aubas2-mail	Team leaders	aubas2-小关
张帆 ( 10 )	Points	耿鑫 ( 14 )
张帆 ( 3 )	Assists	段维 ( 4 )
刘茗轩 ( 5 )	Rebounds	段维 ( 5 )
张帆 ( 12 )	Efficiency	段维 ( 12 )

Largest lead	Worst lead
0 (0-0)	-11 (1-12)

auba-s2-mail																													
N°	Player	MIN	PTS	FGM	FGA	FG%	3PM	3PA	3P%	2PM	2PA	2P%	FTM	FTA	FT%	OREB	DREB	REB	AST	TOV	STL	BLK	SR	PF	PFD	PIR	EFF	+/-	
2	* 张舒嶢	25:25	2	1	1	100.0%	0	0	0.0%	1	1	100.0%	0	0	0.0%	1	1	2	0	0	1	0	0	2	0	3	5	-2	
5	* 刘茗轩	30:00	6	2	9	22.2%	1	7	14.3%	1	2	50.0%	1	2	50.0%	0	5	5	0	1	0	0	0	1	1	2	2	-7	
18	* 张帆	24:06	10	4	6	66.7%	1	1	100.0%	3	5	60.0%	1	1	100.0%	0	1	1	3	3	2	1	0	2	2	12	12	-6	
23	* 刘贺恒	26:51	2	1	4	25.0%	0	2	0.0%	1	2	50.0%	0	0	0.0%	0	0	0	1	1	1	0	0	1	0	-1	0	-6	
30	* 蒋俊极	06:07	1	0	0	0.0%	0	0	0.0%	0	0	0.0%	1	2	50.0%	0	0	0	0	1	0	0	0	0	1	0	-1	-11	
66	洪杨潇	21:49	2	1	4	25.0%	0	0	0.0%	1	4	25.0%	0	0	0.0%	0	1	1	0	0	0	0	0	2	0	-2	0	-11	
77	梁锐	15:42	3	1	1	100.0%	1	1	100.0%	0	0	0.0%	0	0	0.0%	1	0	1	0	3	0	0	0	1	0	0	1	8	
	Total		26	10	25	40.0%	3	11	27.3%	7	14	50.0%	3	5	60.0%	2	9	11	4	9	4	1	0	9	4	15	20	-	

auba-s2-小关																												
N°	Player	MIN	PTS	FGM	FGA	FG%	3PM	3PA	3P%	2PM	2PA	2P%	FTM	FTA	FT%	OREB	DREB	REB	AST	TOV	STL	BLK	SR	PF	PFD	PIR	EFF	+/-
4	* 耿鑫	30:00	14	5	7	71.4%	1	2	50.0%	4	5	80.0%	3	9	33.3%	2	0	2	0	1	1	0	0	0	5	13	8	7
5	* 陆明	30:00	2	1	3	33.3%	0	0	0.0%	1	3	33.3%	0	1	0.0%	0	1	1	0	0	0	0	0	2	1	-1	0	7
6	* 汪博成	30:00	4	0	6	0.0%	0	2	0.0%	0	4	0.0%	4	4	100.0%	1	1	2	1	2	2	0	1	3	3	0	1	7
7	* 段维	30:00	6	2	3	66.7%	2	3	66.7%	0	0	0.0%	0	0	0.0%	0	5	5	4	3	1	0	0	0	0	12	12	7
8	* 关焱天	30:00	7	3	3	100.0%	1	1	100.0%	2	2	100.0%	0	0	0.0%	0	2	2	1	2	1	0	0	1	0	8	9	7
	Total		33	11	22	50.0%	4	8	50.0%	7	14	50.0%	7	14	50.0%	6	13	19	6	8	5	0	1	6	9	39	37	-

auba-s2-mail														
N°	Player	L	DL	D	PB	AO	JS	HS	FJS	FAJS	TJS	SBJS	PUJS	CAS
2	张舒嶢	0-0	0-0	0-0	0-0	0-0	1-1	0-0	0-0	0-0	0-0	0-0	0-0	0-0
5	刘茗轩	1-1	0-0	0-0	0-0	0-0	1-8	0-0	0-0	0-0	0-0	0-0	0-0	0-0
18	张帆	2-4	0-0	0-0	0-0	0-0	2-2	0-0	0-0	0-0	0-0	0-0	0-0	0-0
23	刘贺恒	1-2	0-0	0-0	0-0	0-0	0-2	0-0	0-0	0-0	0-0	0-0	0-0	0-0
30	蒋俊极	0-0	0-0	0-0	0-0	0-0	0-0	0-0	0-0	0-0	0-0	0-0	0-0	0-0
66	洪杨潇	1-2	0-0	0-0	0-0	0-0	0-2	0-0	0-0	0-0	0-0	0-0	0-0	0-0
77	梁锐	0-0	0-0	0-0	0-0	0-0	1-1	0-0	0-0	0-0	0-0	0-0	0-0	0-0

auba-s2-小关														
N°	Player	L	DL	D	PB	AO	JS	HS	FJS	FAJS	TJS	SBJS	PUJS	CAS
4	耿鑫	0-0	0-0	0-0	0-0	0-0	5-7	0-0	0-0	0-0	0-0	0-0	0-0	0-0
5	陆明	0-0	0-0	0-0	0-0	0-0	1-3	0-0	0-0	0-0	0-0	0-0	0-0	0-0
6	汪博成	0-2	0-0	0-0	0-0	0-0	0-4	0-0	0-0	0-0	0-0	0-0	0-0	0-0
7	段维	0-0	0-0	0-0	0-0	0-0	2-3	0-0	0-0	0-0	0-0	0-0	0-0	0-0
8	关焱天	0-0	0-0	0-0	0-0	0-0	3-3	0-0	0-0	0-0	0-0	0-0	0-0	0-0

auba-s2-mail								
N°	Player	PF	PFD	DF	OF	TF	UF	DQF
2	张舒嶢	2	0	2	0	0	0	0
5	刘茗轩	1	1	1	0	0	0	0
18	张帆	2	2	2	0	0	0	0
23	刘贺恒	1	0	1	0	0	0	0
30	蒋俊极	0	1	0	0	0	0	0
66	洪杨潇	2	0	2	0	0	0	0
77	梁锐	1	0	1	0	0	0	0

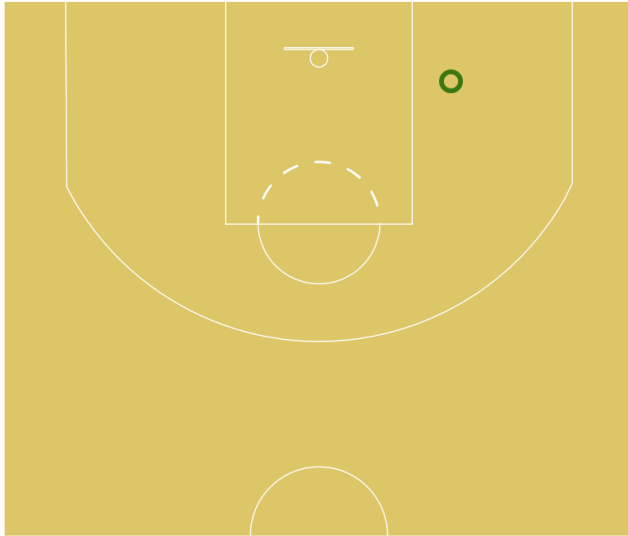
auba-s2-小关								
N°	Player	PF	PFD	DF	OF	TF	UF	DQF
4	耿鑫	0	5	0	0	0	0	0
5	陆明	2	1	2	0	0	0	0
6	汪博成	3	3	1	1	1	0	0
7	段维	0	0	0	0	0	0	0
8	关焱天	1	0	0	1	0	0	0

auba-s2-mail												
Nº	Player	TOV	3s	5s	8s	24s	OFB	TV	DD	BC	BP	BH
2	张舒嶢	0	0	0	0	0	0	0	0	0	0	0
5	刘茗轩	1	0	0	0	0	0	0	0	0	0	1
18	张帆	3	0	0	0	0	0	0	0	0	3	0
23	刘贺恒	1	0	0	0	0	0	1	0	0	0	0
30	蒋俊极	1	0	0	0	0	0	0	0	0	0	1
66	洪杨潇	0	0	0	0	0	0	0	0	0	0	0
77	梁锐	3	0	0	0	0	0	0	0	0	1	2

auba-s2-小关												
Nº	Player	TOV	3s	5s	8s	24s	OFB	TV	DD	BC	BP	BH
4	耿鑫	1	0	0	0	0	0	0	0	0	0	1
5	陆明	0	0	0	0	0	0	0	0	0	0	0
6	汪博成	2	0	0	0	0	0	0	0	0	0	1
7	段维	3	0	0	0	0	0	0	0	0	0	3
8	关焱天	2	0	0	0	0	0	0	0	0	0	1

张舒嶢

2 points | 0 fast break points | 0 points in paint | 2 second chance points



	FG	T3	T2	FT
Made	1	0	1	0
Attempted	1	0	1	0
%	100.0%	0.0%	100.0%	0.0%

Minutes 25:25

+/- -2

Efficiency 5

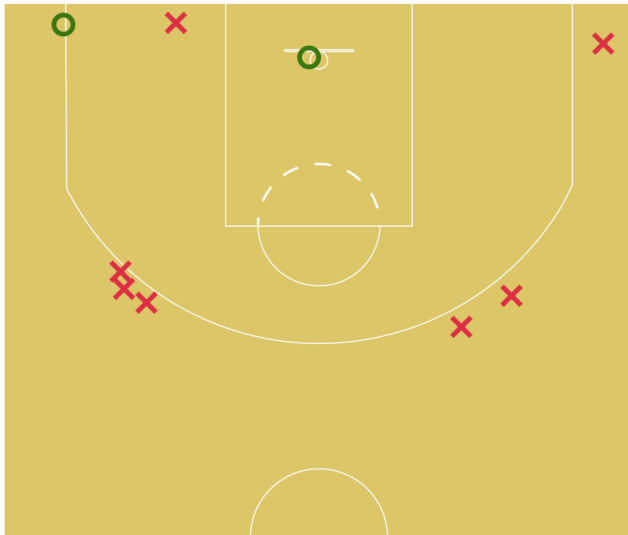
Def. rebounds	1
Off. rebounds	1
Rebounds	2

Assists	0
Turnovers	0
Steals	1

Blocks	0
Personal fouls	2
Fouls drawn	0

刘茗轩

6 points | 2 fast break points | 2 points in paint | 0 second chance points



	FG	T3	T2	FT
Made	2	1	1	1
Attempted	9	7	2	2
%	22.2%	14.3%	50.0%	50.0%

Minutes 30:00

+/- -7

Efficiency 2

Def. rebounds	5
Off. rebounds	0
Rebounds	5

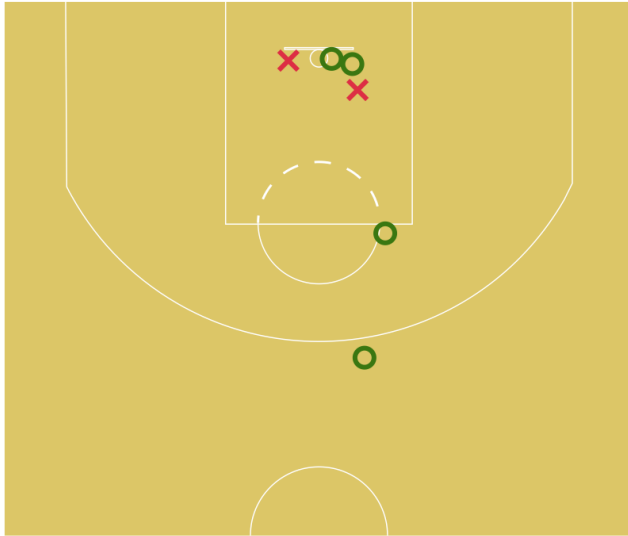
Assists	0
Turnovers	1
Steals	0

Blocks	0
Personal fouls	1
Fouls drawn	1



张帆

10 points | 0 fast break points | 4 points in paint | 0 second chance points



	FG	T3	T2	FT
Made	4	1	3	1
Attempted	6	1	5	1
%	66.7%	100.0%	60.0%	100.0%

Minutes 24:06

+/- -6

Efficiency 12

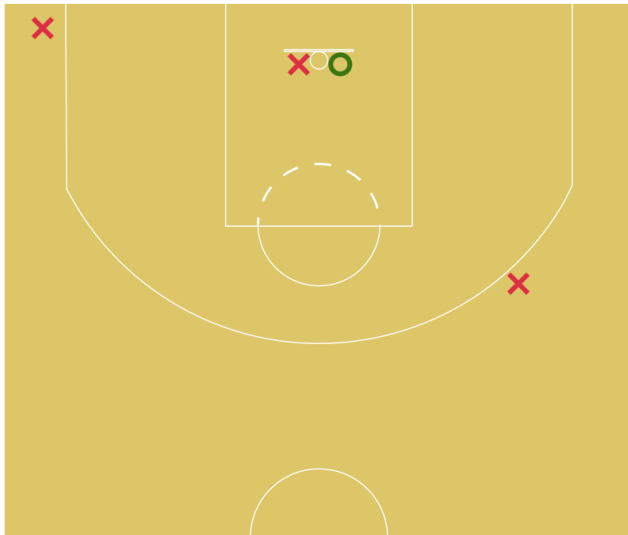
Def. rebounds	1
Off. rebounds	0
Rebounds	1

Assists	3
Turnovers	3
Steals	2

Blocks	1
Personal fouls	2
Fouls drawn	2

刘贺恒

2 points | 0 fast break points | 2 points in paint | 0 second chance points



	FG	T3	T2	FT
Made	1	0	1	0
Attempted	4	2	2	0
%	25.0%	0.0%	50.0%	0.0%

Minutes 26:51

+/- -6

Efficiency 0


Def. rebounds	0
Off. rebounds	0
Rebounds	0

Assists	1
Turnovers	1
Steals	1

Blocks	0
Personal fouls	1
Fouls drawn	0

蒋俊极

1 points | 0 fast break points | 0 points in paint | 0 second chance points



	FG	T3	T2	FT
Made	0	0	0	1
Attempted	0	0	0	2
%	0.0%	0.0%	0.0%	50.0%

Minutes 06:07

+/- -11

Efficiency -1

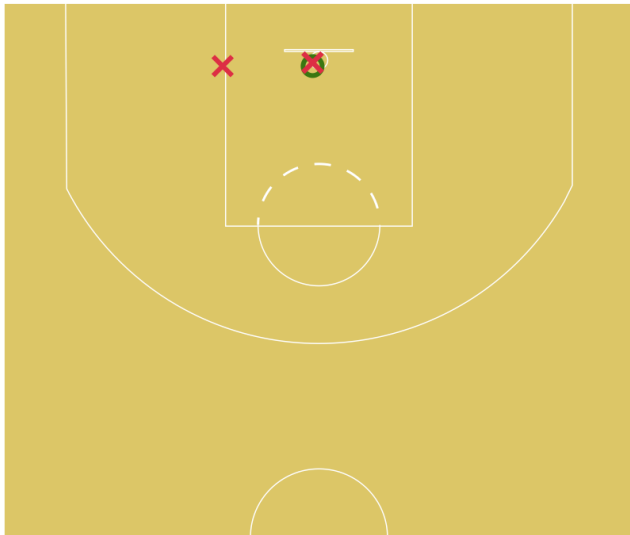
Def. rebounds	0
Off. rebounds	0
Rebounds	0

Assists	0
Turnovers	1
Steals	0

Blocks	0
Personal fouls	0
Fouls drawn	1

洪杨潇

2 points | 0 fast break points | 2 points in paint | 0 second chance points



	FG	T3	T2	FT
Made	1	0	1	0
Attempted	4	0	4	0
%	25.0%	0.0%	25.0%	0.0%

Minutes 21:49

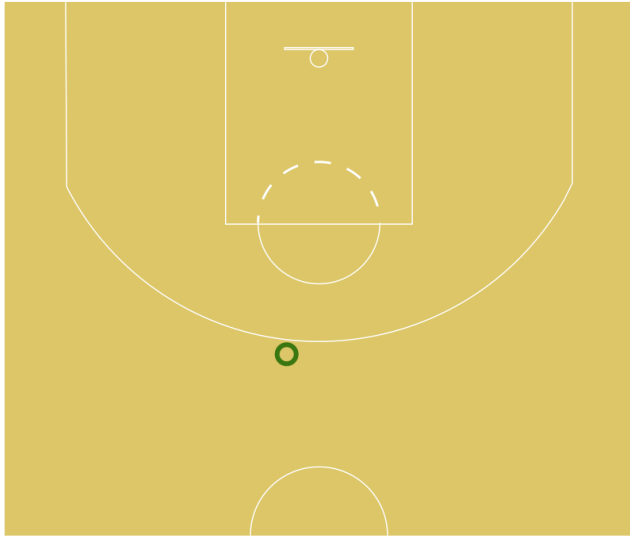
+/- -11

Efficiency 0

Def. rebounds	1
Off. rebounds	0
Rebounds	1

Assists	0
Turnovers	0
Steals	0

Blocks	0
Personal fouls	2
Fouls drawn	0



	FG	T3	T2	FT
Made	1	1	0	0
Attempted	1	1	0	0
%	100.0%	100.0%	0.0%	0.0%

Minutes	15:42
---------	-------

+/-	8
-----	---

Efficiency	1
------------	---

Def. rebounds	0
Off. rebounds	1
Rebounds	1

Assists	0
Turnovers	3
Steals	0

Blocks	0
Personal fouls	1
Fouls drawn	0

Legend	
PF-PA	Points in favour - Points against
FGM	Field Goals Made
FGA	Field Goals Attempted
FG%	Field Goal Percentage -> $(FGM / FGA) * 100$
3PM	3 Point Field Goals Made
3PA	3 Point Field Goals Attempted
3P%	3 Point Field Goals Percentage -> $(3PM / 3PA) * 100$
2PM	2 Point Field Goals Made
2PA	2 Point Field Goals Attempted
2P%	2 Point Field Goals Percentage -> $(2PM / 2PA) * 100$
FTM	Free Throws Made
FTA	Free Throws Attempted
FT%	Free Throws Percentage -> $(FTM / FTA) * 100$
OREB	Offensive Rebounds
DREB	Defensive Rebounds
REB	Rebounds
AST	Assists
TOV	Turnovers
STL	Steals
BLK	Blocks
SR	Shots rejected
PF	Personal Fouls
PFD	Personal Fouls Drawn
PIR	Performance Index Rating -> $((PTS + REB + AST + STL + BLK + PFD) - ((FGA - FGM) + (FTA - FTM) + TO + PF))$
EFF	Efficiency -> $((PTS + REB + AST + STL + BLK) - ((FGA - FGM) + (FTA - FTM) + TO))$
+/-	Plus Minus
L	Layup
DL	Driving layup
D	Dunk
PB	Putback / Tip in
AO	Alley oop
JS	Shot
HS	Hook shot
FJS	Floating jump shot
FAJS	Fadeaway jump shot
TJS	Turnaround jump shot
SBJS	Step back jump shot
PUJS	Pull up jump shot

CAS	Catch and shoot
DF	Defensive foul
OF	Offensive foul
TF	Technical foul
UF	Unsportsmanlike foul
DQF	Disqualifying foul
3s	3 seconds
5s	5 seconds
8s	8 seconds
24s	Shot clock (24s)
OFB	Out of bounds
TV	Travelling
DD	Double dribble
BC	Backcourt
BP	Bad pass
BH	Ball Handling