

Election Year

15

Number of Lok Sabha Elections

1962

1967

1971

1977

1980

1984

1989

1991

1996

State

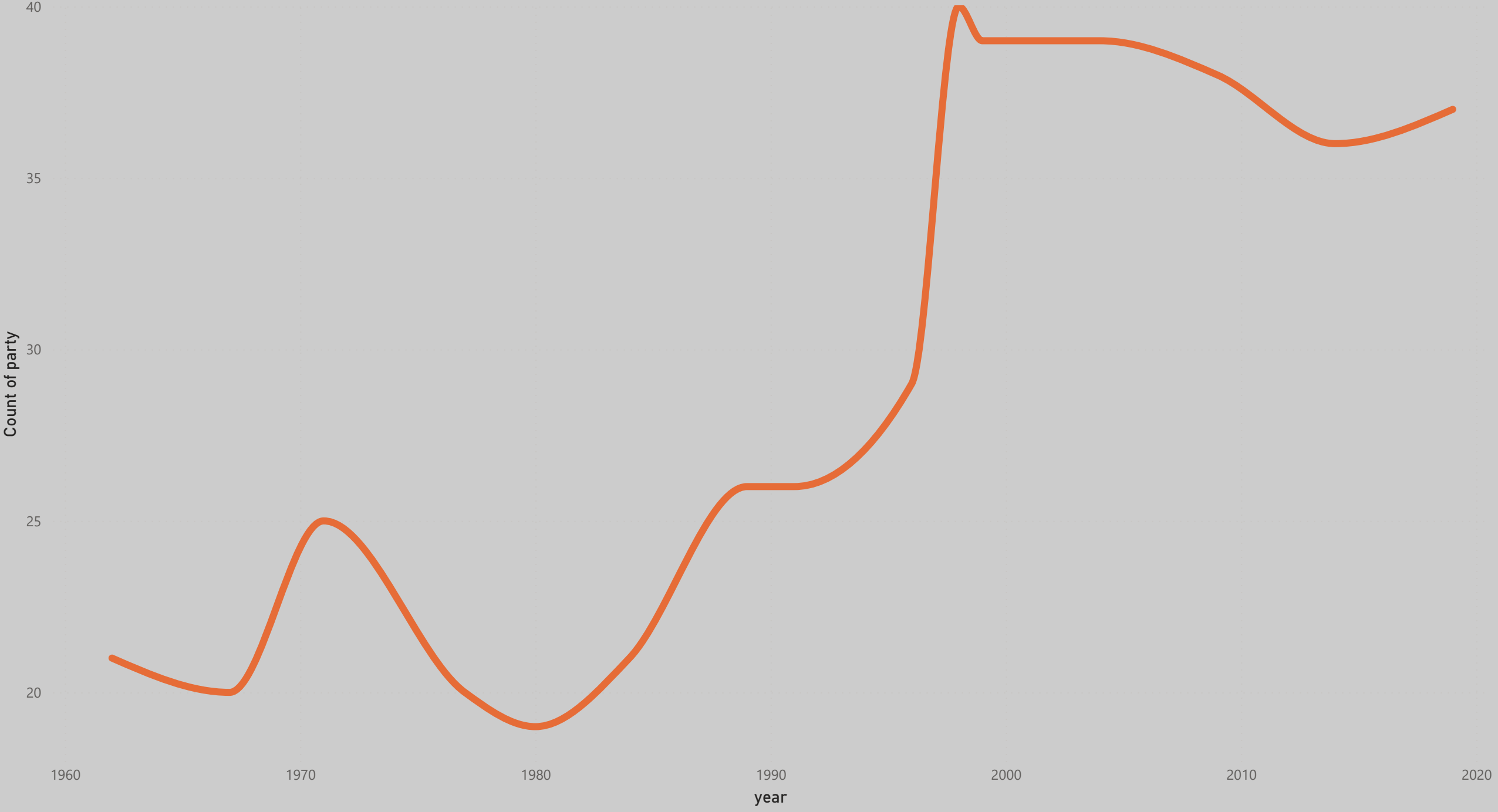
- ☐ Andaman & Nicobar Islands
- ☐ Andhra Pradesh
- ☐ Andhra Pradesh [2014 Onwards]
- ☐ Arunachal Pradesh
- ☐ Assam
- ☐ Bihar [1947 - 1999]
- ☐ Bihar [2000 Onwards]
- ☐ Chandigarh
- ☐ Chhattisgarh
- ☐ Dadra & Nagar Haveli
- ☐ Daman & Diu
- ☐ Delhi
- ☐ Delhi [1977 Onwards]
- ☐ Goa
- ☐ Goa, Daman And Diu
- ☐ Gujarat
- ☐ Haryana

Constituency

- ☐ A And N Islands
- ☐ Adilabad
- ☐ Adoni
- ☐ Adoor
- ☐ Agra
- ☐ Ahmadnagar
- ☐ Ahmedabad
- ☐ Ahmedabad East
- ☐ Ahmedabad West
- ☐ Ahmednagar
- ☐ Ajmer
- ☐ Akbarpur
- ☐ Akola
- ☐ Alappuzha
- ☐ Alathur
- ☐ Aligarh
- ☐ Alipore

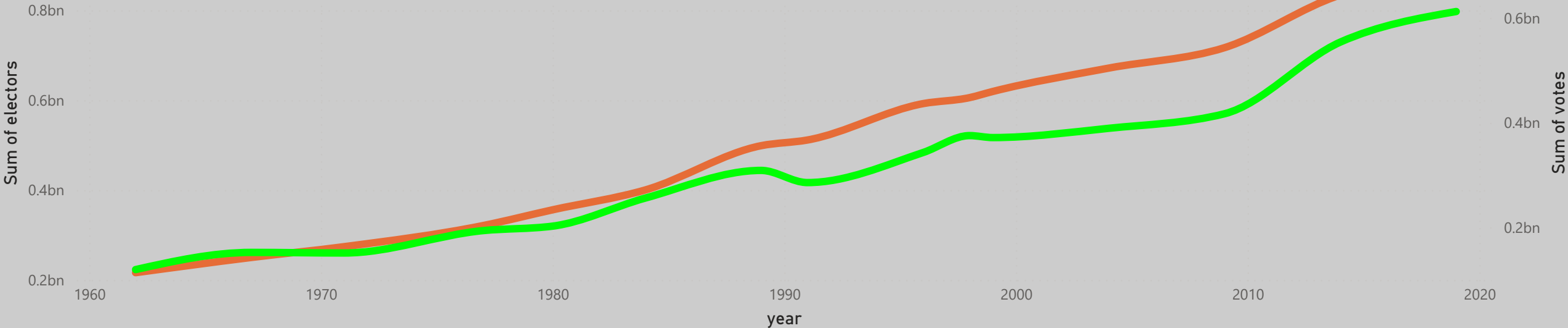
year	Winning Candidate	Political Party	Pc_name	Margin of Victory
1962	A. K. Gopalan	Communist Party Of India	Kasergod	83363
1962	A. M. Thomas	Indian National Congress	Ernakulam	23399
1962	A. Nesamony	Indian National Congress	Nagercoil	75621
1962	A. Shankara Alva	Indian National Congress	Mangalore	33756
1962	A. V. Raghavan	Independent	Badagara	72907
1962	Abdull Wahid	Indian National Congress	Vellore	23966
1962	Achuthan	Indian National Congress	Mavilekara	7288
1962	Ahmad Mahdi	Indian National Congress	Rampur	43695
1962	Ahmed Mohiuddin	Indian National Congress	Secunderabad	24570
1962	Ajit Pratap Singh	Jan Sangh	Pratapgarh	23704
1962	Akkamma Devi	Indian National Congress	Nilgiris	88121
1962	Amar Nath Vidya Alankar	Indian National Congress	Hoshiarpur	10301
1962	Amarsingh	Indian National Congress	Janjgir	31271
1962	Anand Chandra	Indian National Congress	Sidhi	8029
1962	Anant Prasad Sharma	Indian National Congress	Buxar	5516
1962	Annasaheb Pandurang Shinde	Indian National Congress	Kopargaon	66530
1962	Ansar Harvani	Indian National Congress	Bisauli	17163
1962	Arun Chandra Guha	Indian National Congress	Barasat	46803
1962	Asoka Kumar Sen	Indian National Congress	Calcutta North West	22279

Count of National Parties by year

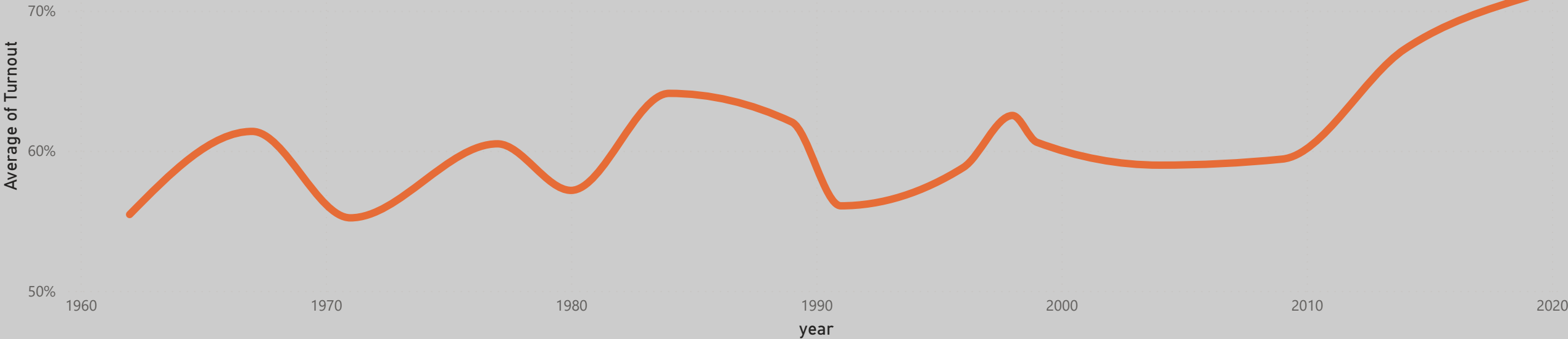


Sum of electors and Sum of votes by year

Sum of electors Sum of votes



Average of Turnout by year



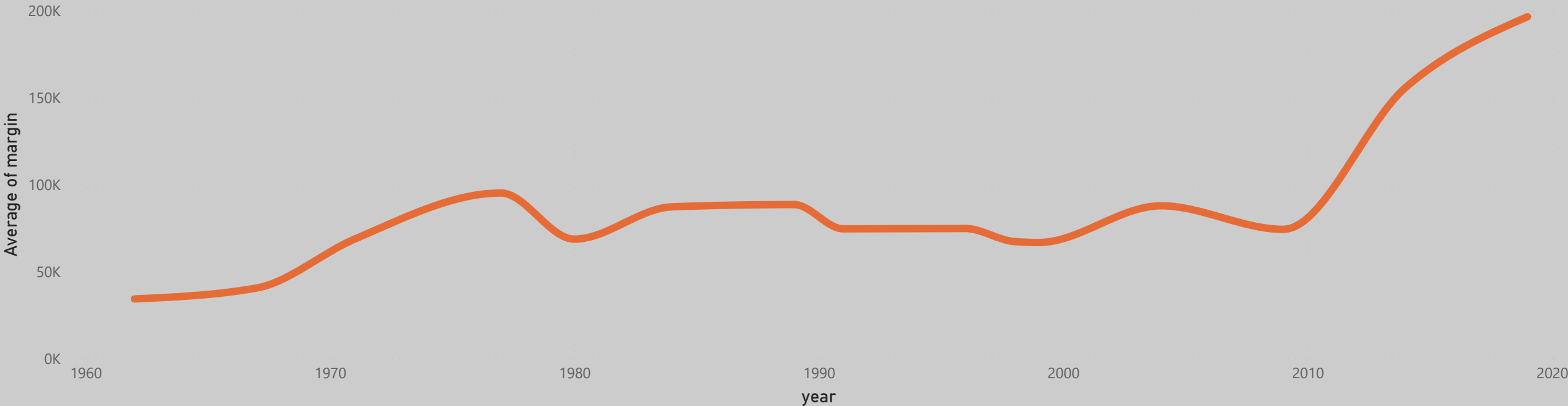
Largest Victory Margin

690K

Smallest Victory Margin


9

Average of margin by year

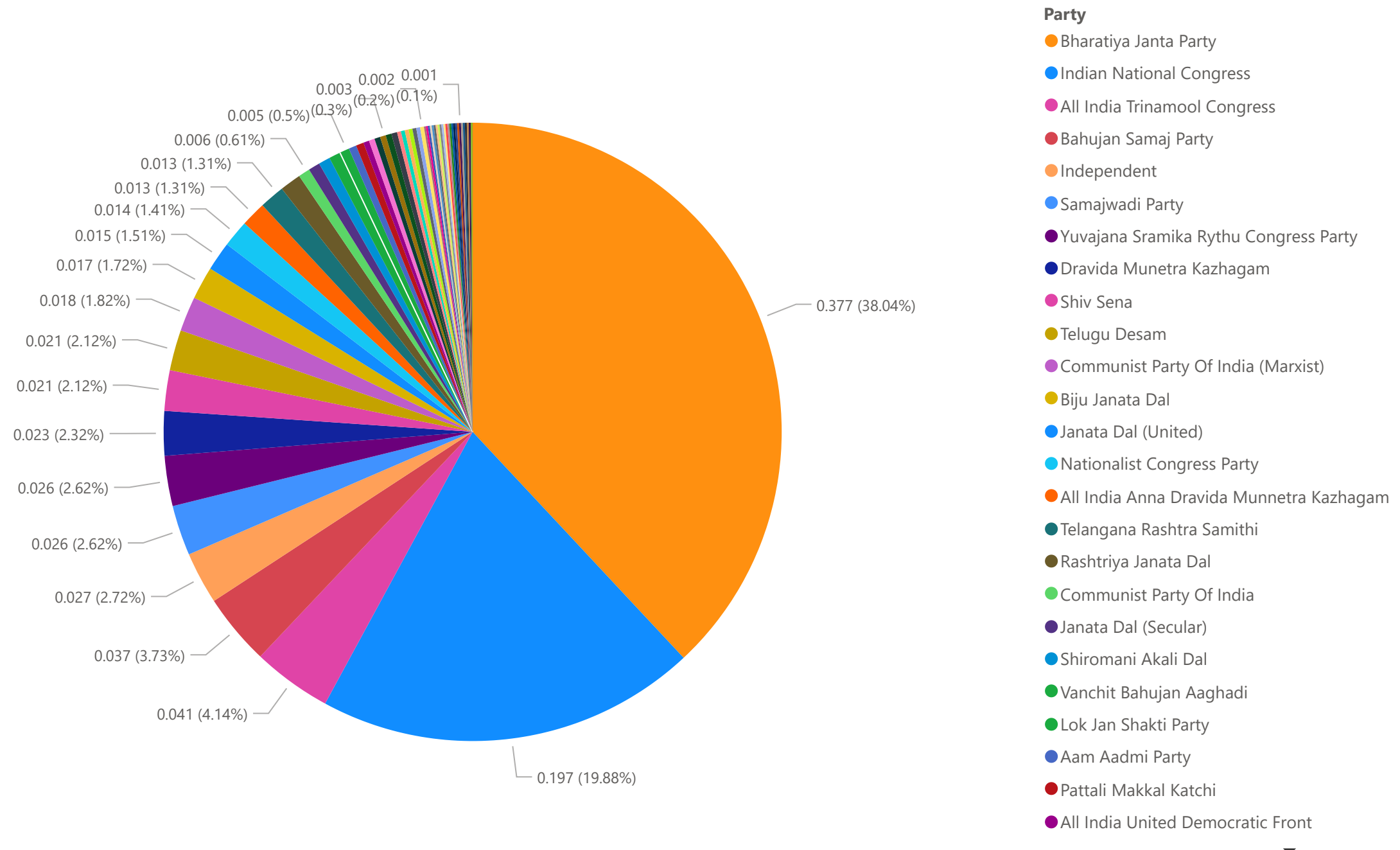


year	candidate_name	Pc_name	state	margin	votes
2019	C. R. Patil	Navsari	Gujarat	689668	1308018
2019	Sanjay Bhatia	Karnal	Haryana	656142	1300722
2019	Krishan Pal	Faridabad	Haryana	638239	1327295
2019	Subhash Chandra Baheria	Bhilwara	Rajasthan	612000	1310513
2004	Anil Basu	Arambagh	West Bengal	592502	961186
2019	Ranjanben Bhatt	Vadodara	Gujarat	589177	1222348

year	candidate_name	Pc_name	state	margin
1989	Konathala Ramakrishna	Anakapalli	Andhra Pradesh	9
1998	Som Marandi	Rajmahal	Bihar [1947 - 1999]	9
1996	Gaekwad Satyajitsinh Dilipsinh	Baroda	Gujarat	9
1971	M. S. Sivasamy	Tiruchendur	Tamil Nadu	9
2014	Thupstan Chhewang	Ladakh	Jammu & Kashmir	9
1998	Dr. H. Lallungmuana	Mizoram	Mizoram	9



Sum of Valid Votes % by Party



Seats Won (Total:543)

