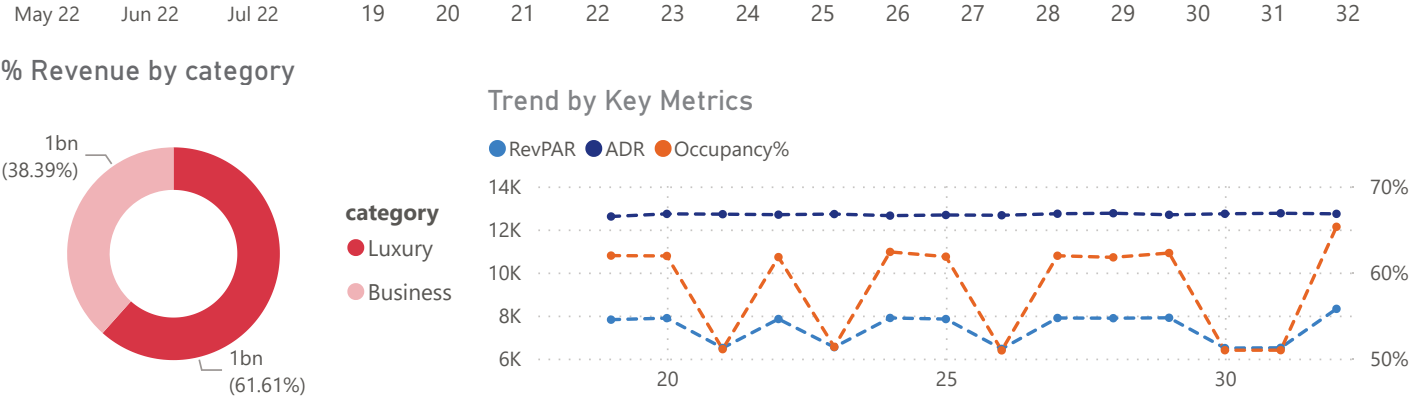
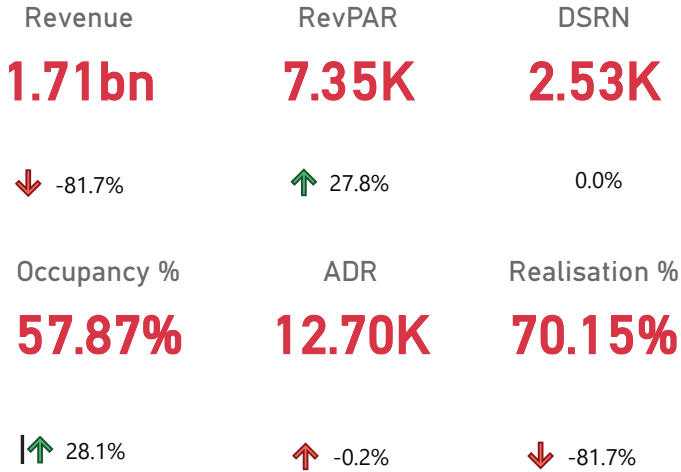


Filter by city

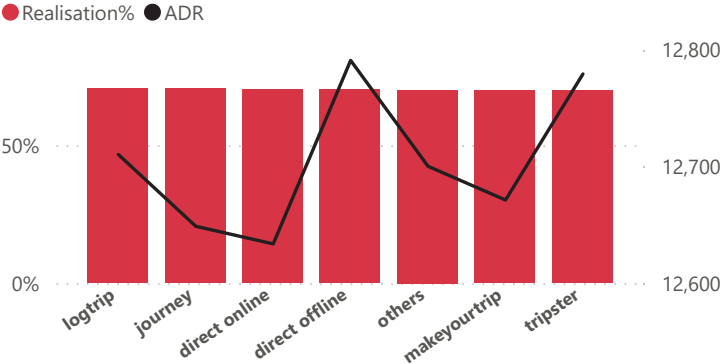
All

Filter by Room Type

All



Realisation% and ADR by booking Platform



Property by Key Metrics

property_id	property_name	city	Revenue	RevPAR	Occupancy%	ADR	DSRN	DBRN	DURN	Realisation%	Cancellations%	Average Rating
16558	Atliq Grands	Delhi	36M	7,538	65.91%	11,437	52	34	24	70.03%	25.06%	4.25
16559	Atliq Exotica	Mumbai	118M	10,640	65.92%	16,142	121	80	56	70.37%	24.61%	4.32
16560	Atliq City	Delhi	55M	6,285	53.70%	11,705	95	51	36	71.13%	24.12%	3.01
16561	Atliq Blu	Delhi	58M	8,626	65.78%	13,113	73	48	34	69.87%	25.51%	4.28
16562	Atliq Bay	Delhi	56M	6,260	53.46%	11,709	98	52	36	69.29%	25.27%	3.07
16563	Atliq Palace	Delhi	89M	8,281	66.40%	12,472	117	78	54	69.99%	25.26%	4.27
17558	Atliq Grands	Mumbai	75M	7,964	53.67%	14,839	102	55	38	69.92%	25.66%	3.05
17559	Atliq Exotica	Mumbai	94M	10,116	66.10%	15,304	101	67	47	70.81%	24.01%	4.32
17560	Atliq City	Mumbai	88M	7,776	53.14%	14,634	123	65	45	69.55%	25.06%	3.04
17561	Atliq Blu	Mumbai	74M	9,452	66.28%	14,262	85	56	39	69.98%	24.52%	4.30
17562	Atliq Bay	Mumbai	52M	6,799	44.84%	15,162	83	37	26	69.63%	25.44%	2.36
17563	Atliq Palace	Mumbai	102M	10,609	66.23%	16,019	104	69	49	70.66%	24.38%	4.29
17564	Atliq Seasons	Mumbai	66M	7,410	44.62%	16,606	97	43	31	70.59%	24.79%	2.29
18558	Atliq Grands	Hyderabad	46M	5,524	53.45%	10,334	91	49	34	69.81%	24.98%	3.07
18559	Atliq Exotica	Hyderabad	48M	4,063	44.63%	9,103	128	57	40	70.61%	24.35%	2.33
18560	Atliq City	Hyderabad	61M	6,084	66.19%	9,191	109	72	51	70.99%	24.03%	4.26
18561	Atliq Blu	Hyderabad	56M	5,693	65.60%	8,678	107	70	49	70.46%	24.17%	4.25
18562	Atliq Bay	Hyderabad	69M	6,221	65.87%	9,444	121	80	56	70.18%	24.70%	4.30
18563	Atliq Palace	Hyderabad	45M	5,025	52.98%	9,484	97	51	36	69.63%	25.95%	3.07
19558	Atliq Grands	Bangalore	54M	5,536	44.10%	12,467	107	48	32	70.03%	24.55%	2.36
Total			1709M	7,347	57.87%	12,696	2,528	1,463	1,026	70.15%	24.83%	3.62