

Credit Card Transaction

Q4

Q3

Q2

Q1

Week_Start_Date

All

Revenue

56.5M

Trans_Amount

45.5M

Total_Interest

8.0M

Trans_Count

667.2K

Activation_rate

57.5%

Delinquent_rate

6.1%

F

M

Gold

Silver

Blue

Platinum

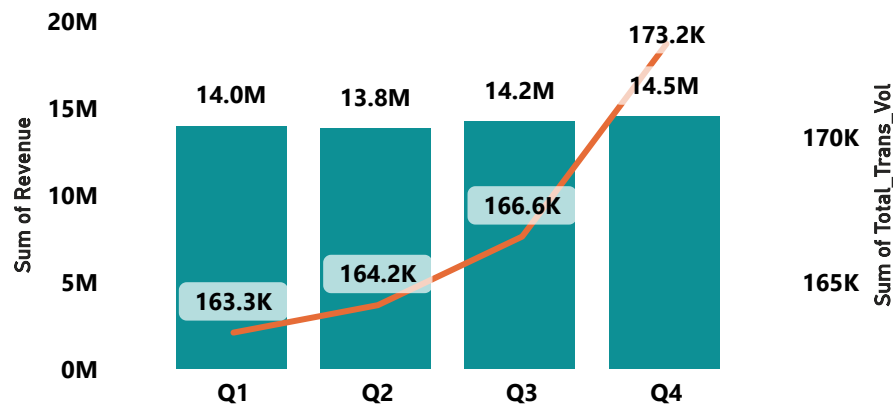
Low

Medium

High

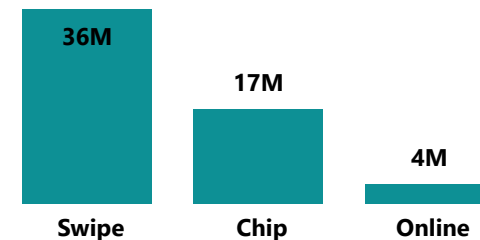
QRT Revenue and Total_Trans_Vol

Sum of Revenue Sum of Total_Trans_Vol

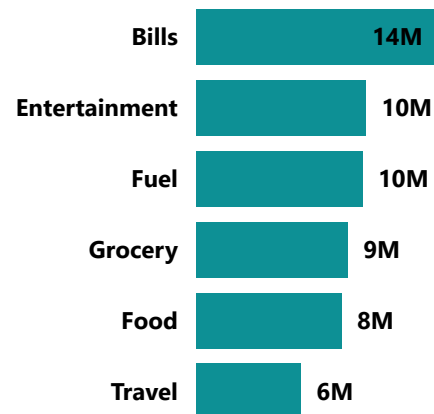


Card_Category	Revenue	Total_Trans_Amt	Interest_Earned
Blue	47188612	37840749	6614173
Silver	5659109	4647596	821923
Gold	2533682	2091362	384755
Platinum	1135608	953314	161629
Total	56517011	45533021	7982480

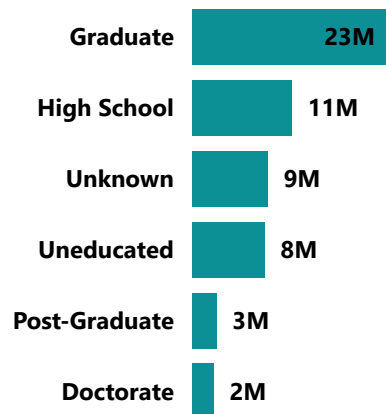
Revenue by Use chip



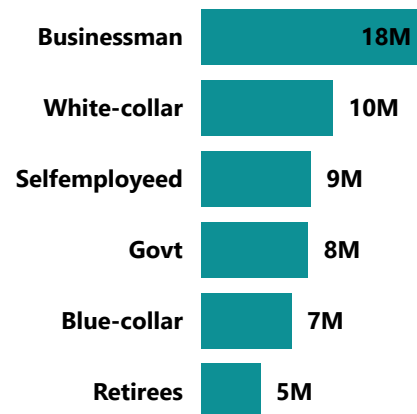
Revenue by Expenditure



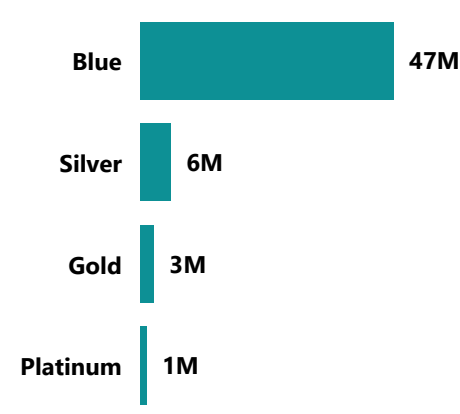
Revenue by Education



Revenue by Job



Revenue by Card type



Top 5 State by Revenue

