

# Human Resources Report

Year

All

Employee

Department

Average Salary

AVG Balance Days

AVG Sick Days

Business Unit

199

15

95.84K

6.41

12.48

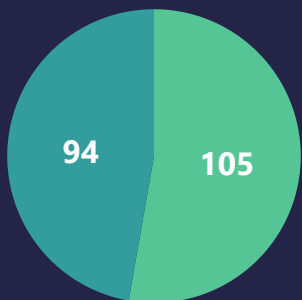
Houston

Los  
Angeles

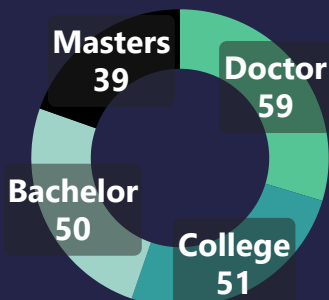
New York  
City

Seattle

Gender



Education Level

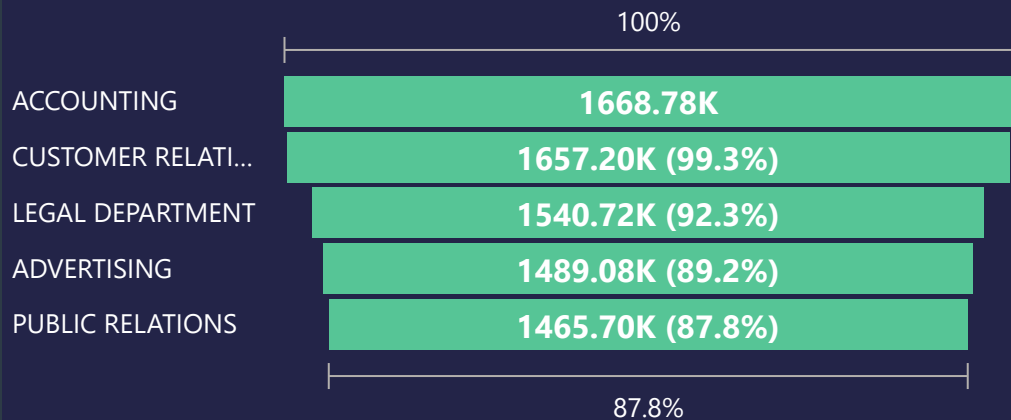


Performance Rating

Job Type ● Full Time ● Part Time



Department Wise Salary



Gender

Average of Balance  
Days

Average of Sick  
Days

Sum of Salary

Average of Salary

Female				
Blue Collar	12.84	6.03	3071694	95990.44
Other	12.58	6.30	3211808	97327.52
White	11.07	6.52	2840867	97960.93
Male				
Blue Collar	11.52	6.26	2841381	91657.45
Other	12.67	6.54	3655853	93739.82
White	13.89	6.77	3450590	98588.29