

FLEET MANAGEMENT DASHBOARD

Objective: This Dashboard provides detail analysis by drivers, vehicle types, fuel consumption and cost, freight and maintenance, cost, state and city wise revenue and total orders and its weights. By which fleet management improve and optimize their business processes resulting in increased profitability, revenue and enhanced customer satisfaction.

Key KPI's: Total drive, Total distance travelled, Total amount of fuel consumed, Total volume of fuel consumed, Total fix cost, Total orders deliver, Total Maintenance, Total Revenue, Customers with one or more orders.

Dataset: Dataset includes total 6 tables 4 Dimensional tables 2 Fact tables.

Dimensional tables: Customer ,States, Drivers Vehicles.

Fact tables: KM Traveled, Freight.

Dashboard have two pages: 1. Driver Insights 2. Revenue Insights

Driver Insights



Revenue Insights





189

Total drive



722K

Total Km Traveled



\$550K

Total fuel consumed



166K

Total litre consumed



\$1.63M

Total fix cost




\$171K

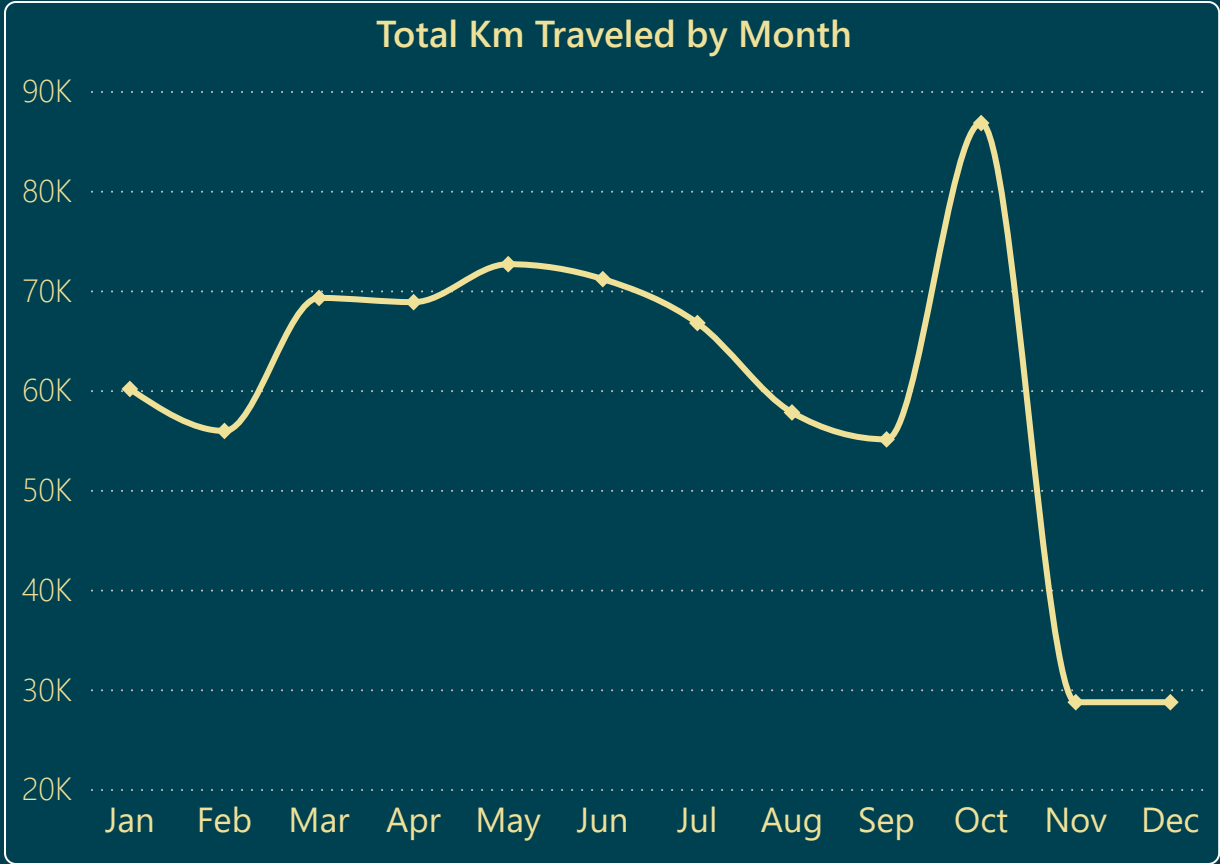
Total maintenance

Select Driver Measures

Total Km Traveled

Truck and Trailer Type





FLEET MANAGEMENT DASHBOARD						Driver Insights
						
Driver	Total Km Traveled	Total litre consumed	Total fuel consumed	Total maintenance	Total fix cost	
Amman Vega	66977	20809	\$69,274	\$14,466	\$142,716	
Arslan Cooley	41685	8067	\$27,294	\$9,478	\$111,320	
Efan Archer	36998	6228	\$19,740	\$11,133	\$74,508	
Gino Boone	7637	2040	\$6,627	\$3,841	\$19,991	
Idris Alston	38884	9509	\$32,075	\$3,421	\$64,022	
Karol Woods	7073	1763	\$5,749	\$4,931	\$18,516	
Kenny Todd	17604	3559	\$12,203	\$3,141	\$68,840	
Kenzie Macdonald	27457	8003	\$25,388	\$9,709	\$71,905	
Kiah O'Connor	25375	4983	\$16,381	\$3,949	\$48,290	
Maheen Nicholls	68607	16694	\$57,044	\$9,340	\$119,825	
Marcel Wormald	30389	5499	\$18,220	\$4,538	\$46,302	
Montell Winters	31924	6652	\$21,601	\$10,969	\$70,860	
No Driver	58834	15089	\$46,830	\$33,310	\$229,952	
Nora Kerr	21970	3849	\$13,227	\$5,005	\$70,190	
Ridwan Greaves	68734	19928	\$64,908	\$16,626	\$142,383	
Riyad Harris	14331	2429	\$8,409	\$1,985	\$28,105	
Stevie Schofield	55511	9723	\$34,194	\$10,452	\$123,907	
Tierney Reynolds	19657	4303	\$14,681	\$2,498	\$33,741	
Ubaid Key	15399	3893	\$13,224	\$4,832	\$34,489	
Yasin Buck	66568	13019	\$43,353	\$7,678	\$113,518	



447M

Total Weights(Cubic)



\$11.69bn

Total goods value

FLEET MANAGEMENT DASHBOARD

Revenue Insight

Truck and Trailer Type



92060

Total Deliver orders



\$484.53M

Total Revenue



1783

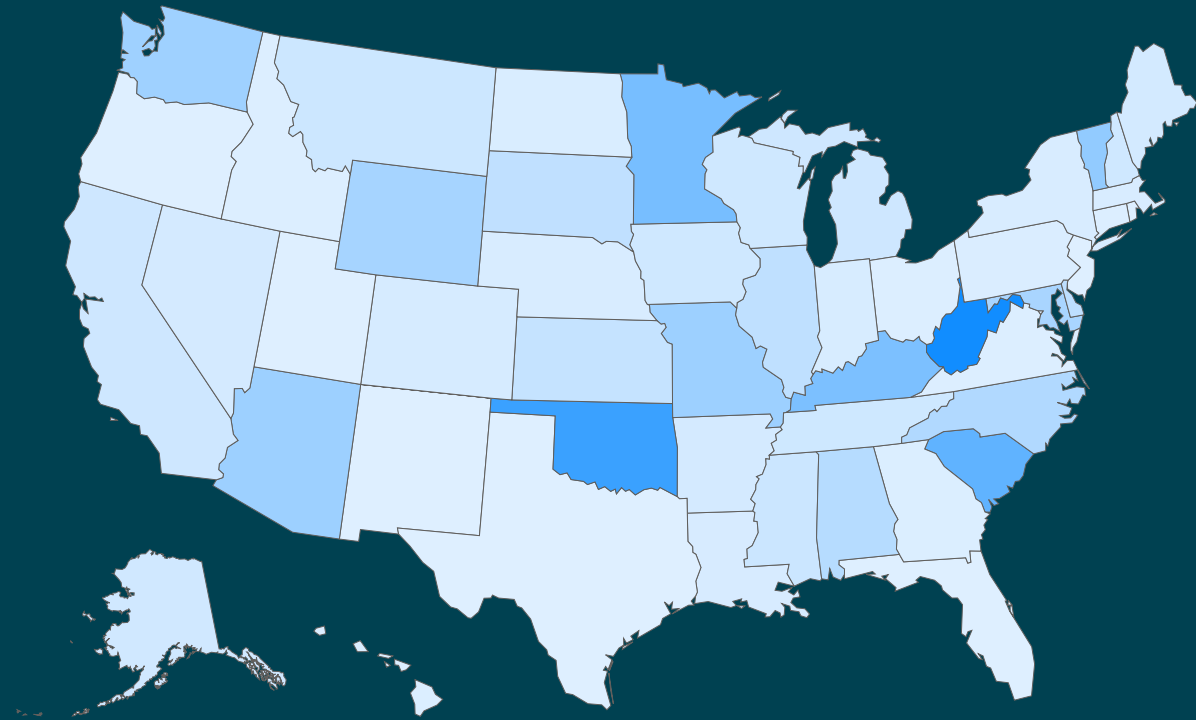
Customer with One
Order



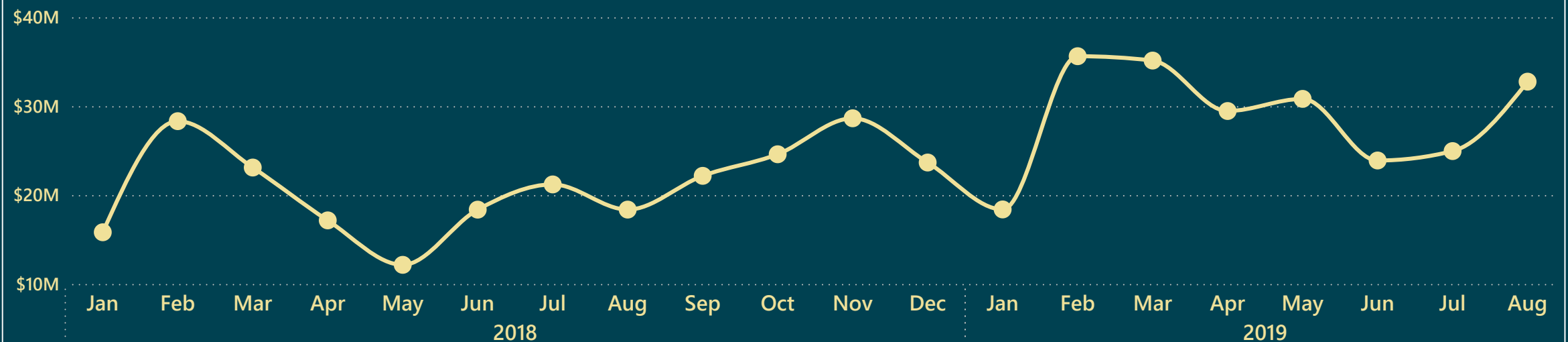
664K

Total Weights(Tons)

Total Revenue by City



Total Revenue by Year and Month



98%

90277

Customers With Multiple
Orders