

Blinkit

India's Last Minute App

Outlet Location Type

All

Outlet Size

All

Item Type

All

1.20M

Total Sales



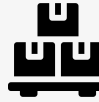
\$141

Avg Sales



8523

No of Items



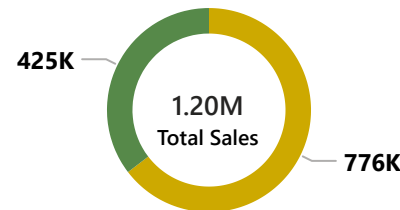
3.9

Avg Ratings

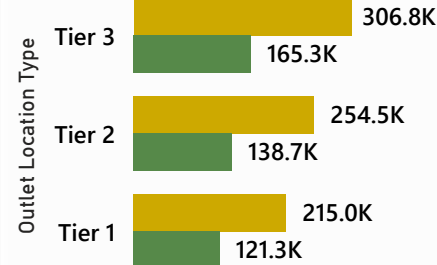


Fat Content

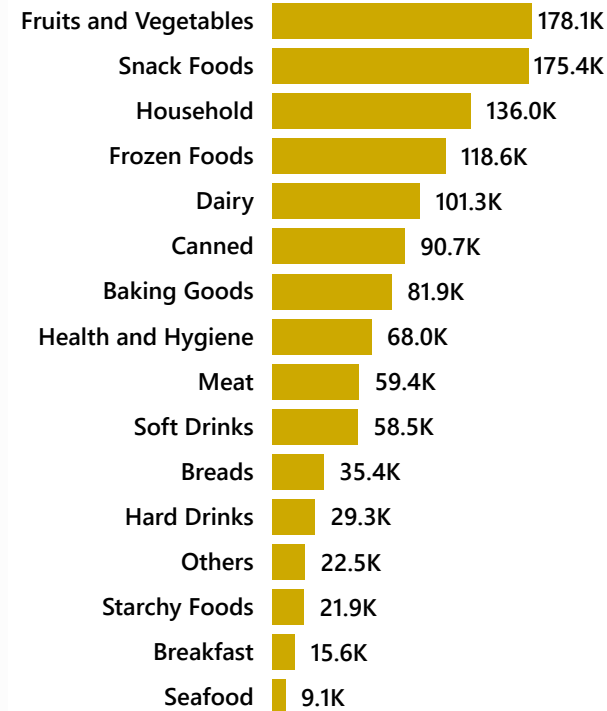
Low Fat Regular



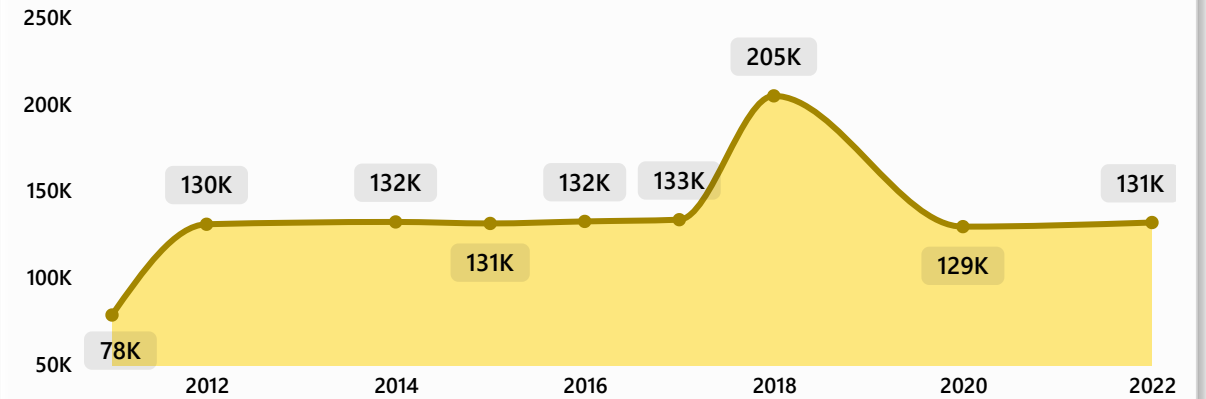
Fat Content By Outlet



Item Type

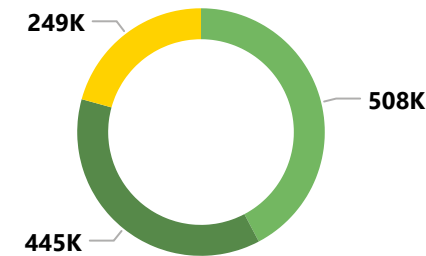


Outlet Establishment

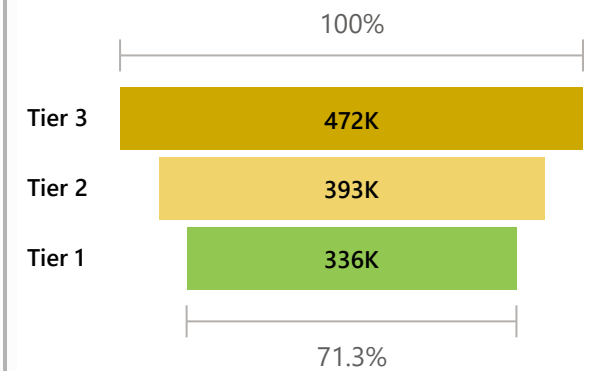


Fat Content

Medium Small High



Outlet Location Type



Outlet Type

Outlet Type	Total Sales	No of Items	Avg Sales	Avg Ratings	Item Visibility
Supermarket Type2	131.48K	928	\$141.68	3.93	56.62
Supermarket Type1	787.55K	5577	\$141.21	3.92	338.65
Grocery Store	151.94K	1083	\$140.29	3.93	113.57
Supermarket Type3	130.71K	935	\$139.80	3.91	54.80