



Uber Trip | Overview Analysis

Overview

Time Analysis

Details



Date
01-06-2024 30-06-2024

City
All

Total Bookings
103.7K

Total Booking Value
\$1.6M

Avg Booking Value
\$15.0

Total Trip Distance
349K miles

Avg Trip Distance
3 miles

Avg Trip Time
16min

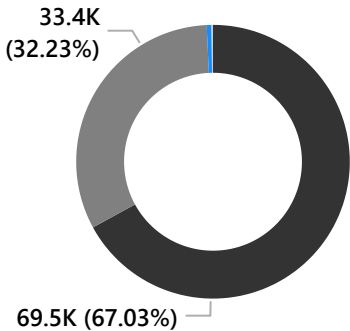
Total Bookings

Total Booking Value

Total Trip Distance

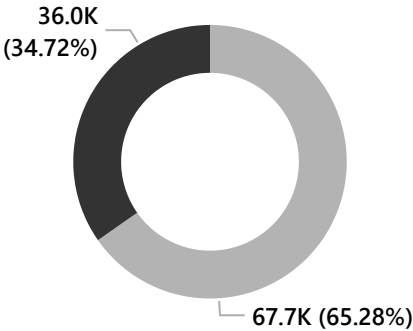
Total Bookings by Payment type

Uber Pay Cash Amazon Pay Google Pay

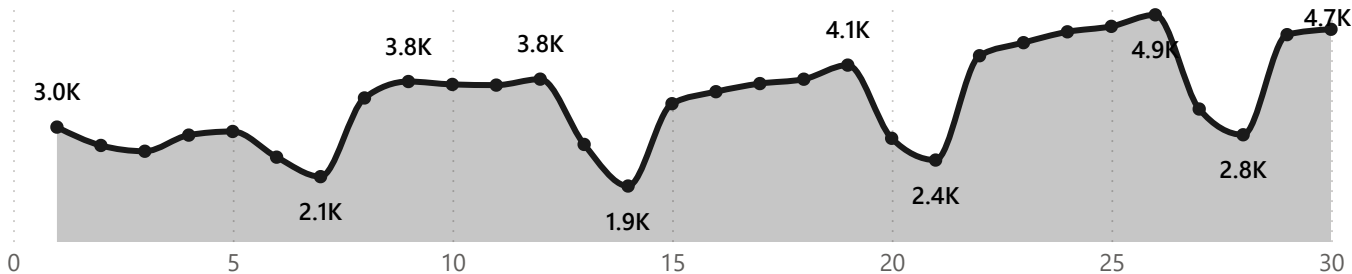


Total Bookings by Trip Type (Day/Night)

Day Trip Night Trip



Total Bookings by Day



Location Analysis

Most Frequent Pickup Point

Penn Station/Madison Sq West


Most Frequent Dropoff Point

Upper East Side North

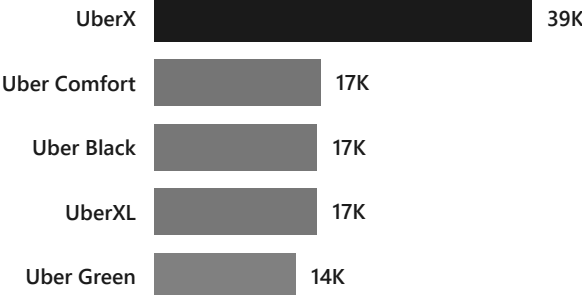
Farthest Trip

Pickup: Lower East Side → Drop-offCrown Heights North (144.1miles)

Location by Total Bookings



Most Preferred Vehicle for Location Pickup



Vehicle Type Analysis

	Vehicle	Total Bookings	Total Booking Value	Avg Booking Value	Total Trip Distance
	▼				
	UberXL	16,698	\$2,49,424	\$15	55,721
	UberX	38,744	\$5,83,880	\$15	1,31,496
	Uber Green	14,498	\$2,16,181	\$15	48,778
	Uber Comfort	17,078	\$2,53,995	\$15	56,790
	Uber Black	16,710	\$2,50,192	\$15	56,149



Uber Trip | Time Analysis

Date

01-06-2024

30-06-2024

City

All

Total Bookings

103.7K



Total Booking Value

\$1.6M



Avg Booking Value

\$15.0



Total Trip Distance

349K miles



Avg Trip Distance

3 miles



Avg Trip Time

16min

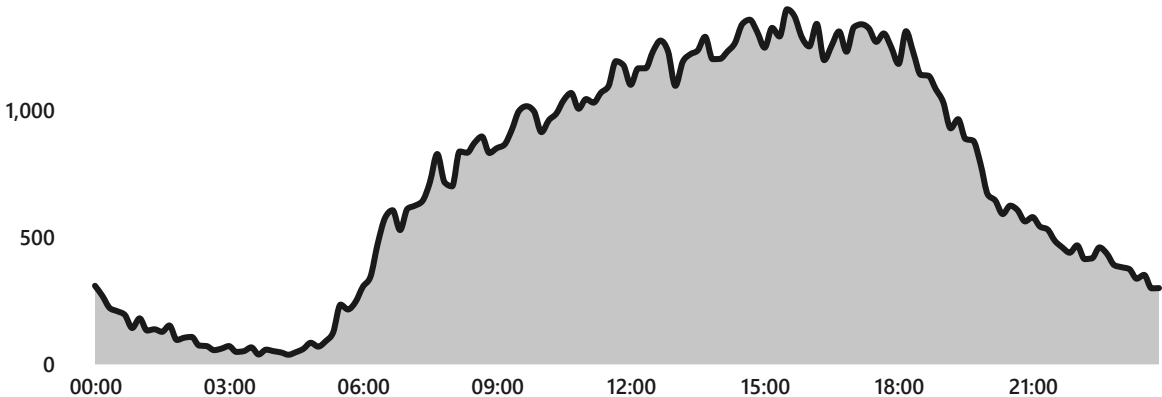


Total Bookings

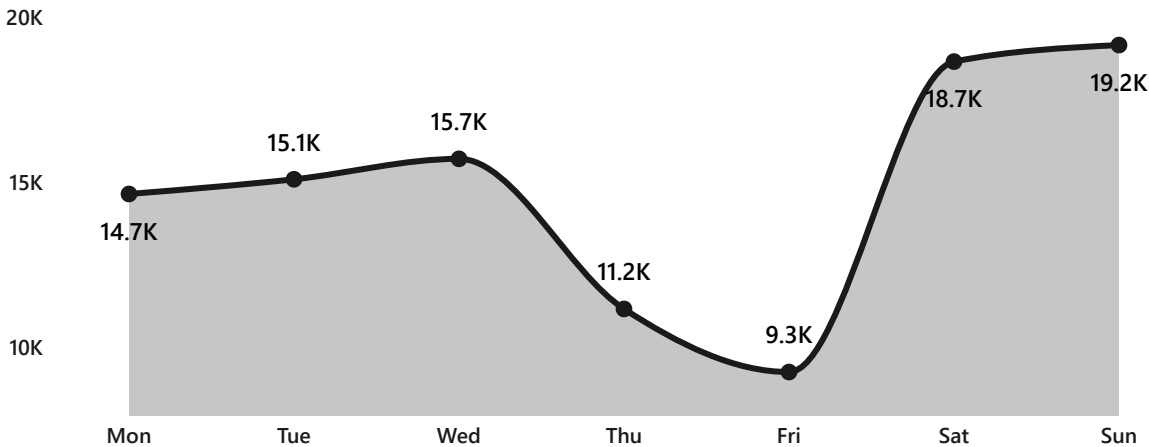
Total Booking Value

Total Trip Distance

Total Bookings Pickup Time



Total Bookings by Day Name



Hour Mon Tue Wed Thu Fri Sat Sun

0
1
2
3
4
5
6
7
8
9
10
11
12
13
14
15
16
17
18
19
20
21
22
23





Overview

Time Analysis

Details



Uber Trip | Time Analysis



City

▼

All

▼

Trip ID	Pickup Date	Pickup Hour (HH MM SS)	Vehicle	Payment_type	No of Passengers	Trip Distance	Booking Value	Pickup Location	Total Bookings
1	01 June 2024	00:42:50	UberX	Uber Pay	1	5.60	\$21.5	East Village	1.0
2	01 June 2024	00:06:29	Uber Black	Cash	1	1.72	\$8.0	Lincoln Square East	1.0
3	01 June 2024	00:08:05	Uber Black	Cash	1	3.41	\$13.0	Sutton Place/Turtle Bay North	1.0
4	01 June 2024	00:28:20	UberX	Cash	1	1.81	\$9.0	Prospect-Lefferts Gardens	1.0
5	01 June 2024	00:38:05	Uber Black	Cash	1	1.89	\$8.0	Garment District	1.0
6	01 June 2024	00:06:00	UberX	Cash	6	3.29	\$14.0	Central Harlem	1.0
7	01 June 2024	00:40:41	UberX	Cash	2	2.05	\$8.5	Lincoln Square East	1.0
8	01 June 2024	00:32:01	Uber Comfort	Cash	2	3.54	\$12.5	Clinton East	1.0
9	01 June 2024	00:20:27	Uber Green	Cash	1	1.10	\$5.5	Clinton East	1.0
10	01 June 2024	00:54:40	UberX	Uber Pay	2	1.90	\$11.6	Lenox Hill East	1.0
11	01 June 2024	00:18:51	UberXL	Uber Pay	1	6.66	\$28.5	Clinton East	1.0
12	01 June 2024	00:17:18	Uber Comfort	Uber Pay	2	13.12	\$36.5	Kips Bay	1.0
13	01 June 2024	00:00:31	Uber Green	Cash	1	12.59	\$37.0	JFK Airport	1.0
14	01 June 2024	00:21:51	UberXL	Cash	1	1.10	\$5.5	Clinton East	1.0
15	01 June 2024	00:29:31	UberX	Cash	1	9.00	\$27.0	Morningside Heights	1.0
16	01 June 2024	00:46:55	Uber Black	Uber Pay	1	2.12	\$10.4	Kips Bay	1.0
17	01 June 2024	00:46:26	UberXL	Uber Pay	1	3.00	\$13.0	Midtown North	1.0
18	01 June 2024	00:14:47	Uber Comfort	Uber Pay	1	3.10	\$14.6	Greenwich Village South	1.0
19	01 June 2024	00:42:52	UberXL	Uber Pay	1	5.63	\$21.3	East Williamsburg	1.0
20	01 June 2024	00:20:49	Uber Green	Uber Pay	1	1.53	\$8.6	Clinton East	1.0
21	01 June 2024	00:44:00	Uber Comfort	Cash	1	1.70	\$8.5	Fort Greene	1.0
22	01 June 2024	00:04:52	UberXL	Uber Pay	1	5.80	\$25.5	Penn Station/Madison Sq West	1.0
23	01 June 2024	00:50:26	Uber Comfort	Uber Pay	1	2.50	\$10.5	Penn Station/Madison Sq West	1.0
24	01 June 2024	00:03:50	Uber Comfort	Uber Pay	1	4.59	\$21.2	Clinton East	1.0
26	01 June 2024	00:02:46	UberX	Cash	1	1.08	\$7.0	East Village	1.0
27	01 June 2024	00:11:35	Uber Green	Cash	1	1.90	\$7.0	Clinton East	1.0
28	01 June 2024	00:42:11	UberX	Uber Pay	1	8.18	\$33.2	Kips Bay	1.0
29	01 June 2024	00:23:24	UberXL	Uber Pay	1	6.54	\$23.5	Kips Bay	1.0
Total					146478	3,48,933.81	\$15,53,672.8	1,03,728.0	