

FILTER

Outlet Location Type

All

Outlet Size

All

Item Type

All



1.20M

TOTAL SALES



140.99

AVERAGE SALES



3.92

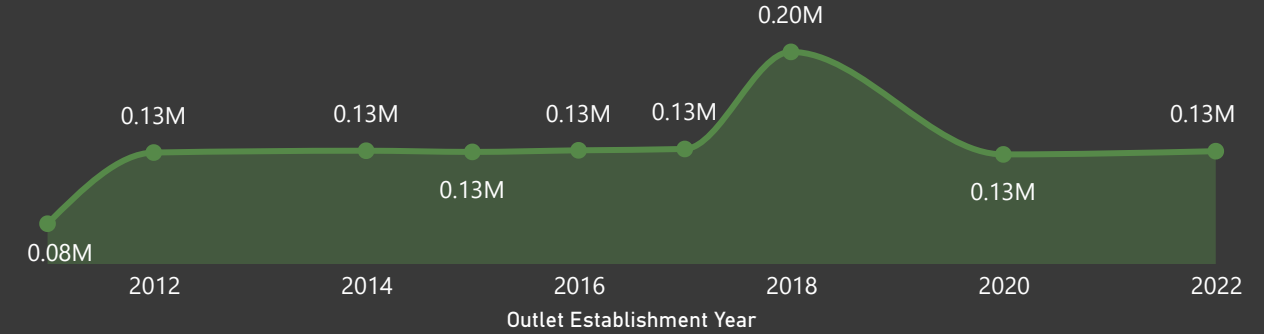
AVERAGE RATING



212.24K

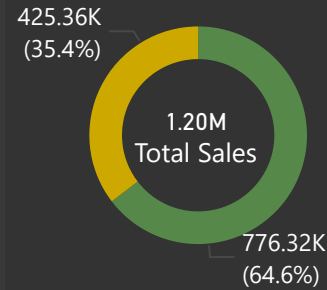
AVERAGE SALES PER YEAR

Sum of Sales by Outlet Establishment Year



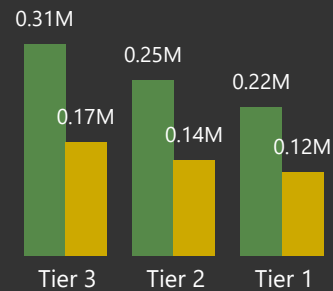
FAT CONTENT

Low Fat Regular

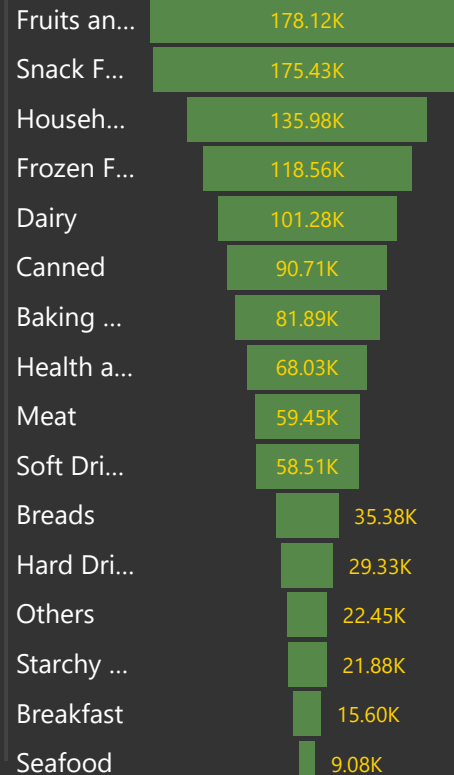


FAT BY OUTLET

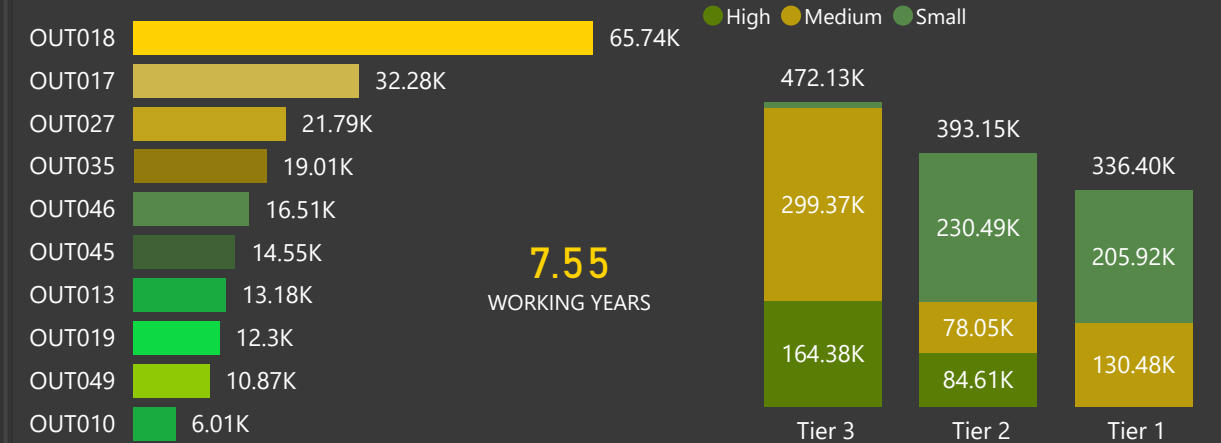
Low Fat Regular



SALES BY ITEM TYPE



AVERAGE PER YEAR SALES OF OUTLETS SALES BY OUTLET SIZE/LOCATION



OUTLET TYPE

Outlet Type	Total Sales	Avg Sales	Avg Rating	No of items	Item Visibility
Grocery Store	1,51,939.15	140.29	3.90	1083	113.57
Supermarket Type1	7,87,549.89	141.21	3.90	5577	338.65
Supermarket Type2	1,31,477.78	141.68	3.90	928	56.62
Supermarket Type3	1,30,714.67	139.80	3.90	935	54.80