



Credit Card Dashboard Report



Week Date ▼

All ▼



Revenue

57M

Total Interest

8M

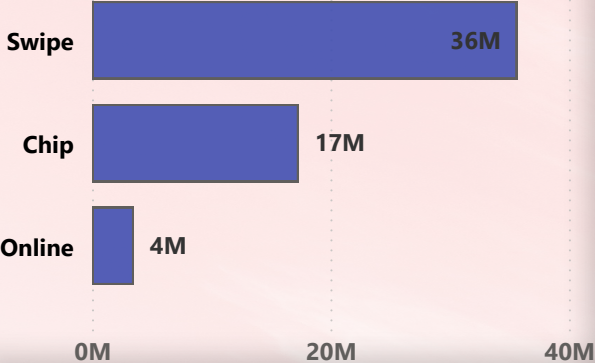
Total Trans Amt

46M

Trans Count

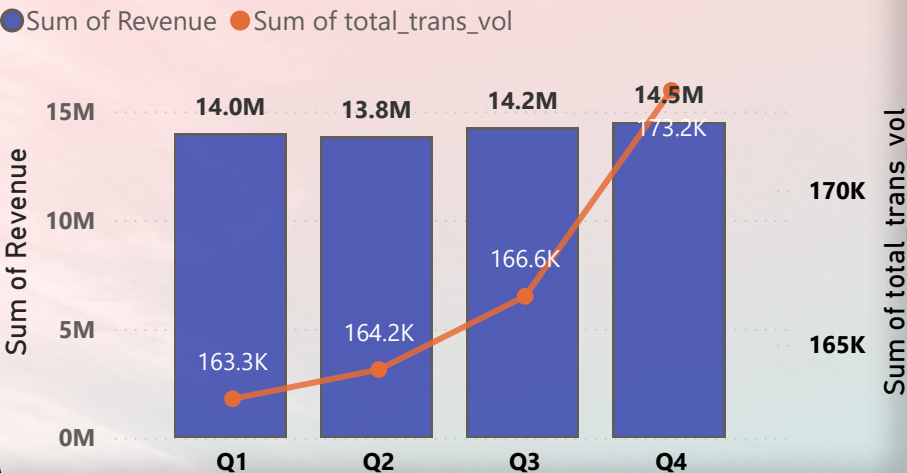
667K

Revenue by card_category

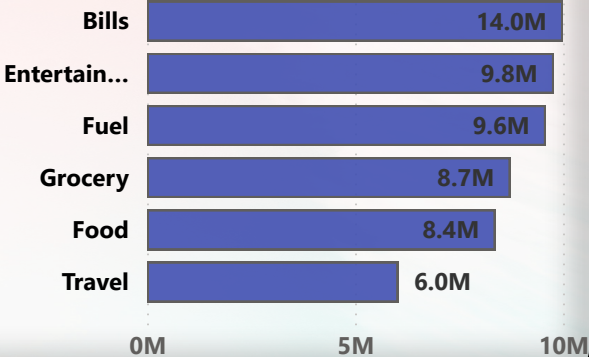


card_category	Sum of Revenue	Sum of total_trans_amt	Sum of interest_earned
Blue	47188612	37840749	6614173
Silver	5659109	4647596	821923
Gold	2533682	2091362	384755
Platinum	1135608	953314	161629
Total	56517011	45533021	7982480

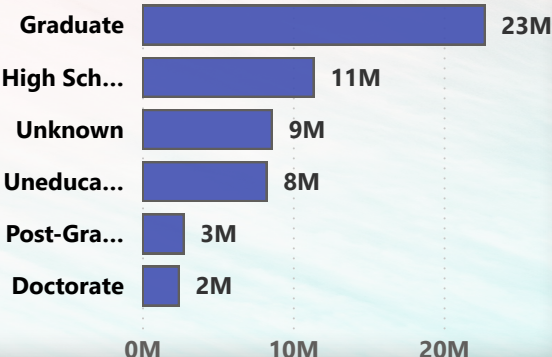
QTR Revenue and Total Trans Count



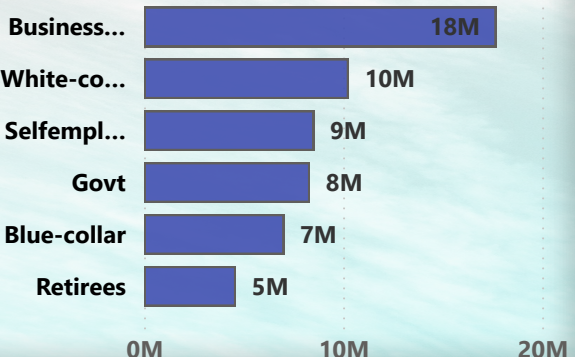
Revenue by exp_type



Revenue by education_level



Revenue by customer_job



Revenue by card_category

